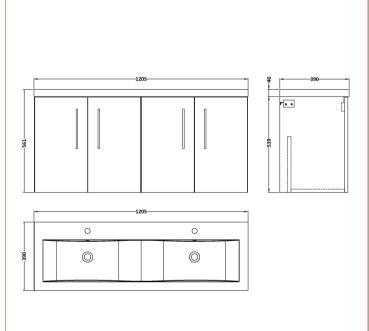
TECHNICAL DATA SHEET

ROXOR

Sales Code: ARN1323F Description: 1200 Wh 4-Door Vanity & Double Basin



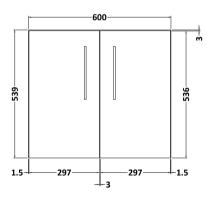


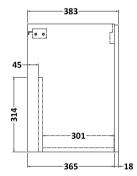
Packaging Details

Barcode: 5056462670102

Sales Code: NVF1323 Description: 600 Wh 2-Door Unit (365 Deep)







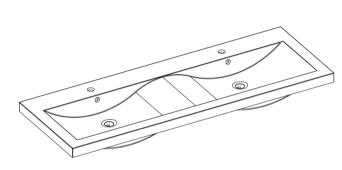
Handle Type:

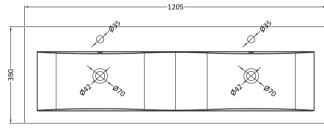
539 600 383 14.2 560 620 405 14.7 Brown Cardboard Box - Printed 0 0 x 0 Not Applicable 0
383 14.2 560 620 405 14.7 Brown Cardboard Box - Printed 0 0 x 0 Not Applicable
14.2 560 620 405 14.7 Brown Cardboard Box - Printed 0 0 x 0 Not Applicable
560 620 405 14.7 Brown Cardboard Box - Printed 0 0 x 0 Not Applicable
620 405 14.7 Brown Cardboard Box - Printed 0 0 x 0 Not Applicable
620 405 14.7 Brown Cardboard Box - Printed 0 0 x 0 Not Applicable
405 14.7 Brown Cardboard Box - Printed 0 0 x 0 Not Applicable
Brown Cardboard Box - Printed 0 0 x 0 Not Applicable
Brown Cardboard Box - Printed 0 0 x 0 Not Applicable
0 0 x 0 Not Applicable
0 0 x 0 Not Applicable
0 x 0 Not Applicable
Not Applicable
0
Applicable)
Tr ····································
5056462658032
China
No
N/A
Yes
Gloss Mid Grey
Cam & Wood Dowel
Rigid
MFC Painted Gloss
Mdf Painted Gloss
16
16
No
Not Applicable
0
95 Degree Soft Close
Yes, Supplied
No, Not Required
Yes
Contemporary
No
Yes, Supplied

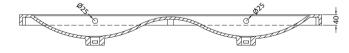
D-Shape

Sales Code: CBM424 **Description:** Double Ceramic Basin 1208X392









Product Dime	nsions
Height (mm):	390
Width (mm):	1205
Depth (mm):	175
Nett Weight (kg):	27
Packaging Din	nensions
Height (mm):	205
Width (mm):	1270
Depth (mm):	510
Gross Weight (kg): 27
Packaging Dat	a
Box Colour:	Brown Cardboard Box - Printed
Box Qty:	1
Label Size:	100 x 50
Label Colour:	White Label
Label Qty:	2
Outer Box Din	nensions (If Applicable)
Height (mm):	
Width (mm):	
Depth (mm):	
Gross Weight (kg):
Barcode:	5056211875826
Product Detail	s
Country of Origin	ı: China
Fitting Instruction	n: No
Certification:	CE: No WRAS: N/A WRAS No: N/A
Product Material:	Vitreous China
Fixing Supplied:	No
Pans/Bidets:	Trap Style: Not Applicable Includes Seat: Not Applicable
Seats:	Seat Type: Not Applicable Material: Not Applicable
	Function: Not Applicable Hinge Type: Not Applicable
	Hinge Material: Not Applicable
CI.	O C T NO LO
Cisterns:	Operating Type: Not Applicable Fittings: Not Applicable Lever Type: Not Applicable
	Level 13pe. Not applicable
Basins:	Tap Hole: Two Tapholes Chain Stay Hole: No
2431134	Template: Not Required Waste Type Req: Slotted

Inner Bowl Depth (mm): 103 mm