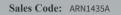
TECHNICAL DATA SHEET





Description: 800 Fs 2-Drawer Vanity & Basin 1



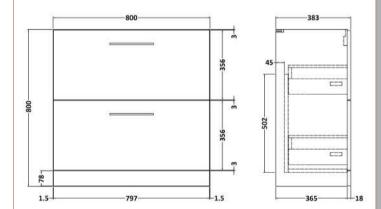
TECHNICAL DATA SHEET

ROXOR

Sales Code: NVF1435

Description: 800 Fs 2-Drawer Unit (365 Deep)





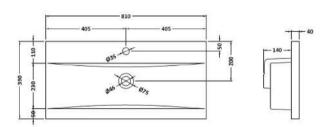
Product Dimensions	
Height (mm):	800
Width (mm):	800
Depth (mm):	383
Nett Weight (kg):	31.5
Packaging Dimensions	
Height (mm):	835
Width (mm):	832
Depth (mm):	391
Gross Weight (kg):	32
Packaging Data	
Box Colour:	Brown Cardboard Box - Printed
Box Qty:	0
Label Size:	0 x 0
Label Colour:	White Label
Label Qty:	0
Outer Box Dimensions (If A	(nnlicable)
Height (mm):	(ppicedote)
Width (mm):	
Depth (mm):	
Gross Weight (kg):	
Barcode:	5056678402672
Product Details	5050010102012
Country of Origin:	China
Fitting Instruction:	Yes
CE & UKCA:	N/A
FSC Certified Materials:	Yes
Colour:	Satin Anthracite
Construction Method:	Cam & Wood Dowel
Construction Type:	Rigid
Cabinet Finish:	MFC Painted Matt
Fascia Finish:	Mdf Painted Matt
Cabinet Thickness (mm):	16
Fascia Thickness (mm):	18
Drawer Included:	Yes
Drawer Type:	80mm High Metal S/C Inc Galler
No of Shelves:	0
Hinge Type:	Not Applicable
Hinge Included:	Not Applicable
Adjustable Legs:	No, Not Required
Fixings Included:	Yes
Handle Style:	Contemporary
Waste Shroud:	Yes
Handle Included:	Yes, Supplied
Handle Type:	D-Shape

ROXOR

Sales Code: NVM015

Description: 800 Mid Edged Basin 1 Th





Product Dime	nsions		
Height (mm):	0		
Width (mm):	0		
Depth (mm):	0		
Nett Weight (kg)	15		
Packaging Din	nensions		
Height (mm):	210		
Width (mm):	410		
Depth (mm):	830		
Gross Weight (kg): 15		
Packaging Dat	a		
Box Colour:	Brown Cardboard Box		
Box Qty:	0		
Label Size:	0 x 0		
Label Colour:	White Label		
Label Qty:	0		
Outer Box Din	nensions (If Applicable)		
Height (mm):			
Width (mm):			
Depth (mm):			
Gross Weight (kg):		
Barcode:	5055369043422		
Product Detai	s		
Country of Origin	1: China		
Fitting Instruction	1: No		
Certification: CE	& UKCA: No WRAS: N/A WRAS No: N/A		
Product Material:	Vitreous China		
Fixing Supplied:	No		
Pans/Bidets:	Trap Style: Not Applicable Includes Seat: Not Applicable		
Seats:	Seat Type: Not Applicable Material: Not Applicable		
	Function: Not Included Hinge Type: Not Relevant		
	Hinge Material: Not Applicable		
Cisterns:	Operating Type: Not Applicable Fittings: None Included		
0.0001100	Lever Type: Not Applicable		
Basins:	Tap Hole: One Taphole Chain Stay Hole: No		
	Template: Not Required Waste Type Req: Slotted		
	Overflow Inc: Not Applicable Overflow Cover: Yes		
	overhow cover. Tes		