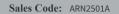
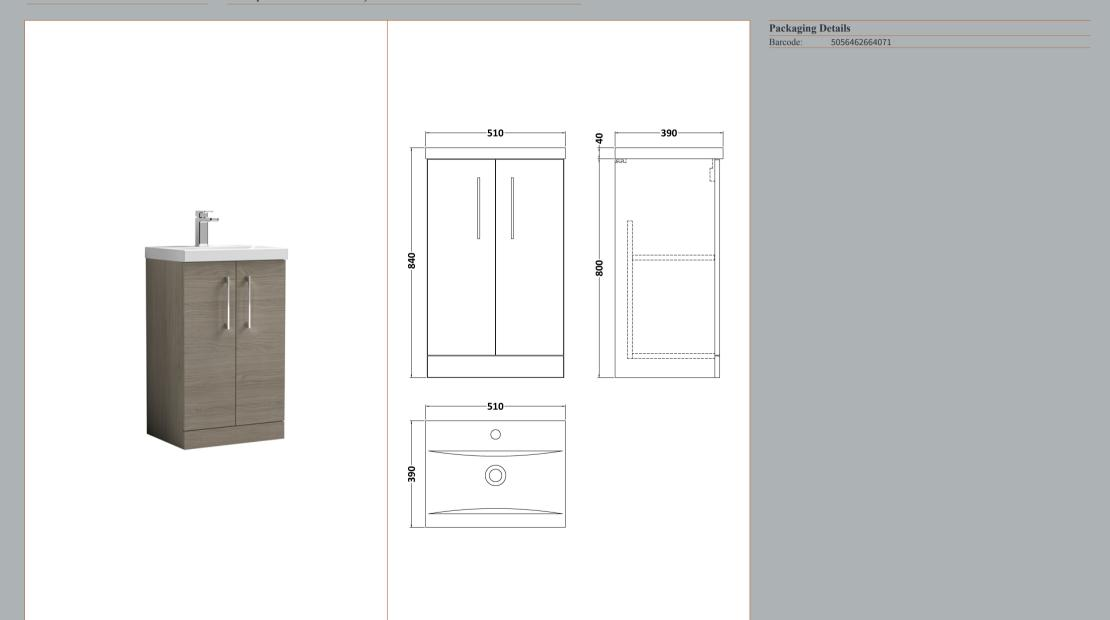
TECHNICAL DATA SHEET





Description: 500 Fs 2-Door Vanity & Basin 1



ROXOR

Sales Code: NVF2501

Description: 500 Fs 2-Door Unit (365 Deep)

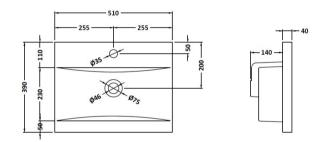
	Product Dimensions
800	Height (mm):
500	Width (mm):
383	Depth (mm):
17	Nett Weight (kg):
	Packaging Dimensions
025	0.0
835 520	Height (mm): Width (mm):
375	Depth (mm):
17.5	Gross Weight (kg):
11.5	Packaging Data
Brown Cardboar	Box Colour:
1	Box Qty:
100 x 50	Label Size:
White Label	Label Colour:
2	Label Qty:
	Outer Box Dimensions (If Ap
Applicable)	Height (mm):
	Width (mm): Depth (mm):
	Gross Weight (kg):
5056462659978	Barcode:
5050402059978	Product Details
United Kingdom	Country of Origin:
No	Fitting Instruction:
N/A	CE Certification: FSC Certified Materials:
Yes	
Grey Vicenza Oak	Colour:
Cam & Wood Dov Rigid	Construction Method: Construction Type:
MFC Textured Wo	Construction Type: Cabinet Finish:
MFC Textured Wo	Fascia Finish:
18	Cabinet Thickness (mm):
18	Fascia Thickness (mm):
No	Drawer Included:
Not Applicable	Drawer Type:
1	No of Shelves:
95 Degree Clip-Or	Hinge Type:
Yes, Supplied	Hinge Included:
No, Not Required	Adjustable Legs:
Yes	Fixings Included:
Contemporary	Handle Style:
No	Waste Shroud:
Yes, Supplied	Handle Included:
	Handle Type:

ROXOR

Sales Code: NVM012

Description: 500 Mid-Edged Basin 1 Th

•	-
-	



Product Dime	isions		
Height (mm):	180		
Width (mm):	510		
Depth (mm):	390		
Nett Weight (kg):	10.	54	
Packaging Din	nensions		
Height (mm):	210		
Width (mm):	410	410	
Depth (mm):	530		
Gross Weight (kg): 10.	54	
Packaging Dat	a		
Box Colour:	Bro	wn Cardboard Box - Printed	
Box Qty:	1		
Label Size:	100	x 50	
Label Colour:	Wh	White Label	
Label Qty:	2		
Outer Box Din	nensions (If Applical	ole)	
Height (mm):			
Width (mm):			
Depth (mm):			
Gross Weight (kg):		
Barcode:	505	5369043446	
Product Detail	S		
Country of Origir	ı: Chi	na	
Fitting Instruction	n: No		
Certification:	CE: No WR	AS: N/A WRAS No: N/A	
Product Material:	Vitr	eous China	
Fixing Supplied:	No		
Pans/Bidets:	Trap Style: Not Applic	able Includes Seat: Not Applicable	
Seats:	Seat Type: Not Applica	ble Material: Not Applicable	
	Function: Not Applica		
	Hinge Material: Not Ap		
Cisterns:	Operating Type: Not A	oplicable Fittings: Not Applicable	
Cisterns.			
	Lever Type: Not Appli		
Basins:	Tap Hole: One Taphol	e Chain Stay Hole: No	
	Template: Not Require		
	Overflow Inc: Yes	Overflow Cover: Yes	
	Inner Bowl Depth (mm)		