
TECHNICAL DATA SHEET





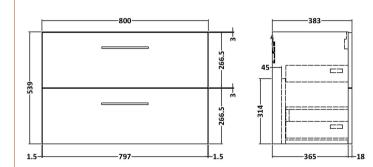
TECHNICAL DATA SHEET

ROXOR

Sales Code: NVF2526

Description: 800 Wh 2-Drawer Unit (365 Deep)





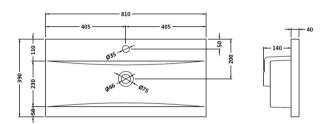
Product Dimensions	
Height (mm):	539
Width (mm):	800
Depth (mm):	383
Nett Weight (kg):	33.5
Packaging Dimensions	
Height (mm):	560
Width (mm):	820
Depth (mm):	405
Gross Weight (kg):	34
Packaging Data	
Box Colour:	Brown Cardboard Box
Box Qty:	1
abel Size:	100 x 50
abel Colour:	White Label
Label Qty:	2
Outer Box Dimensions (If A	Applicable)
Height (mm):	
Width (mm):	
Depth (mm):	
Gross Weight (kg):	
Barcode:	5056462660035
Product Details	
Country of Origin:	United Kingdom
Fitting Instruction:	No
CE Certification:	N/A
SC Certified Materials:	Yes
Colour:	Grey Vicenza Oak
Construction Method:	Cam & Wood Dowel
Construction Type:	Rigid
Cabinet Finish:	MFC Textured Woodgrain
Fascia Finish:	MFC Textured Woodgrain
Cabinet Thickness (mm):	18
Fascia Thickness (mm):	18
Drawer Included:	Yes
Drawer Type:	80mm High Metal S/C Inc Galler
No of Shelves:	0
Hinge Type:	Not Applicable
Hinge Included:	Not Applicable
Adjustable Legs:	No, Not Required
Fixings Included:	Yes
Handle Style:	Contemporary
Waste Shroud:	Yes
Handle Included:	Yes, Supplied
Handle Type:	D-Shape

ROXOR

Sales Code: NVM015

Description: 800 Mid Edged Basin 1 Th





Product Dime	nsions	
Height (mm):	180	
Width (mm):	810	
Depth (mm):	390	
Nett Weight (kg):	15	
Packaging Din	nensions	
Height (mm):	210	
Width (mm):	410	
Depth (mm):	830	
Gross Weight (kg): 15	
Packaging Dat	a	
Box Colour:	Brown Cardboard Box	
Box Qty:	1	
Label Size:	100 x 50	
Label Colour:	White Label	
Label Qty:	2	
Outer Box Din	nensions (If Applicable)	
Height (mm):		
Width (mm):		
Depth (mm):		
Gross Weight (kg):	
Barcode:	5055369043422	
Product Detai	s	
Country of Origin	n: China	
Fitting Instruction	n: No	
Certification:	CE: No WRAS: N/A WRAS No: N/A	
Product Material:	Vitreous China	
Fixing Supplied:	No	
Pans/Bidets:	Trap Style: Not Applicable Includes Seat: Not Applicable	
Seats:	Seat Type: Not Applicable Material: Not Applicable	
	Function: Not Included Hinge Type: Not Relevant	
	Hinge Material: Not Applicable	
Cisterns:	Operating Type: Not Applicable Fittings: None Included	
Cisterns.	Lever Type: Not Applicable	
Basins:	Tap Hole: One Taphole Chain Stay Hole: No	
	Template: Not Required Waste Type Reg: Slotted	
	Overflow Inc: Not Applicable Overflow Cover: Yes	