
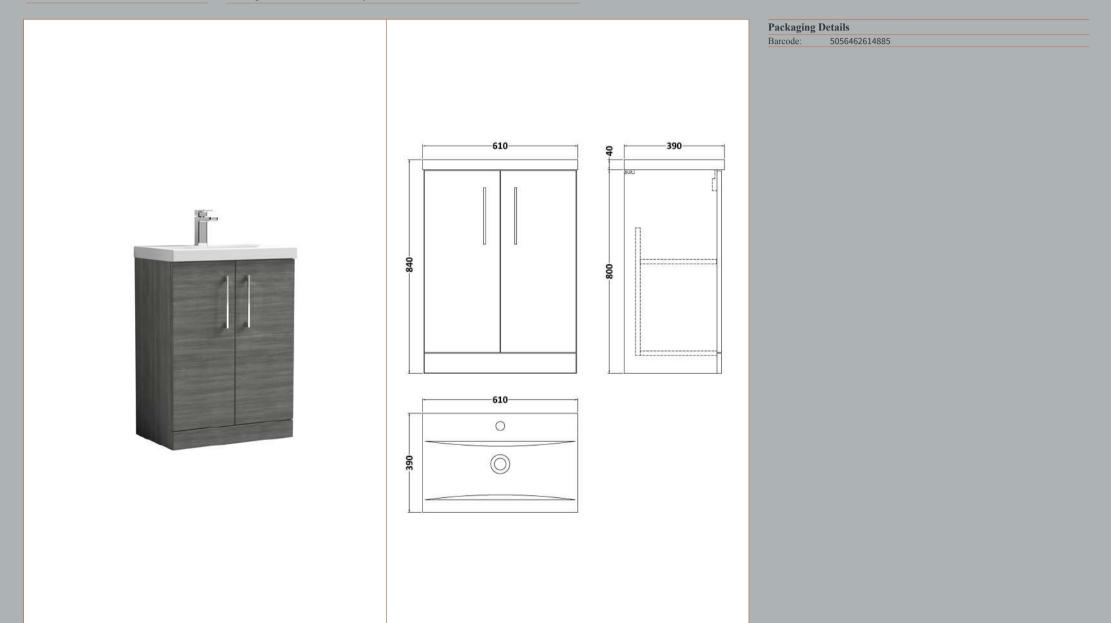
TECHNICAL DATA SHEET





Description: 600 Fs 2-Door Vanity & Basin 1



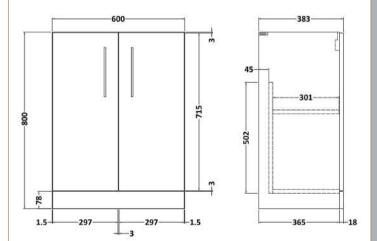
TECHNICAL DATA SHEET

ROXOR

Sales Code: NVF503N

Description: 600 Fs 2-Door Unit (365 Deep)





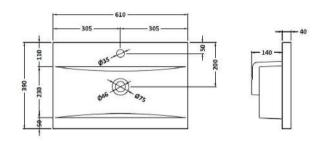
Product Dimensions		
Height (mm):	800	
Width (mm):	600	
Depth (mm):	383	
Nett Weight (kg):	19.5	
Packaging Dimensions		
Height (mm):	835	
Width (mm):	620	
Depth (mm):	375	
Gross Weight (kg):	20	
Packaging Data		
Box Colour:	Brown Cardboard Box	
Box Qty:	0	
Label Size:	0 x 0	
Label Colour:	White Label	
Label Qty:	0	
Outer Box Dimensions (If	Applicable)	
Height (mm):		
Width (mm):		
Depth (mm):		
Gross Weight (kg):		
Barcode:	5056462660219	
Product Details		
Country of Origin:	United Kingdom	
Fitting Instruction:	No	
CE & UKCA:	N/A	
FSC Certified Materials:	Yes	
Colour:	Anthracite Woodgrain	
Construction Method:	Cam & Wood Dowel	
Construction Type:	Rigid	
Cabinet Finish:	MFC Textured Woodgrain	
Fascia Finish:	MFC Textured Woodgrain	
Cabinet Thickness (mm):	18	
Fascia Thickness (mm):	18	
Drawer Included:	No	
Drawer Type:	Not Applicable	
No of Shelves:	1	
Hinge Type:	95 Degree Clip-On Soft Close	
Hinge Included:	Yes, Supplied	
Adjustable Legs:	No, Not Required	
Fixings Included:	Yes	
Handle Style:	Contemporary	
Waste Shroud:	No	
Handle Included:	Yes, Supplied	
Handle Type:	D-Shape	

ROXOR

Sales Code: NVM013

Description: 600 Mid-Edged Basin 1 Th





Product Dime			
Height (mm):		0	
Width (mm):	0		
Depth (mm):		0	
Nett Weight (kg)			
Packaging Di			
Height (mm):	200		
Width (mm):	410		
Depth (mm):	630		
Gross Weight (k	g): 11		
Packaging Da	ta		
Box Colour:	Brown C	ardboard Box - Printed	
Box Qty:	0	0	
Label Size:	0 X (•	
Label Colour:	White La	White Label	
Label Qty:	0	0	
Outer Box Di	mensions (If Applicable)		
Height (mm):			
Width (mm):			
Depth (mm):			
Gross Weight (k	g):		
Barcode:	5055369	043415	
Product Detai	ls		
Country of Origi	n: China		
Fitting Instructio	n: No		
Certification: Cl		N/A WRAS No: N/A	
Product Material	: Vitreous	Vitreous China	
Fixing Supplied:	No	No	
0			
Pans/Bidets:	Trap Style: Not Applicable	Includes Seat: Not Applicable	
Seats:	Seat Type: Not Applicable	Material: Not Applicable	
	Function: Not Applicable	Hinge Type: Not Applicable	
	Hinge Material: Not Applicable		
Cisterns:	Operating Type: Not Applica	ble Fittings: Not Applicable	
Cisterns.	Lever Type: Not Applicable	iote Fittings. Not Applicable	
	Lever Type: Not Applicable		
Basins:	Tap Hole: One Taphole	Chain Stay Hole: No	
	Template: Not Required	Waste Type Reg: Slotted	
	Overflow Inc: Yes	Overflow Cover: Yes	