
TECHNICAL DATA SHEET





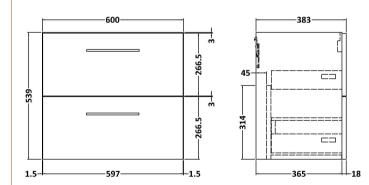
TECHNICAL DATA SHEET

ROXOR

Sales Code: NVF824

Description: 600 Wh 2-Drawer Unit (365 Deep)





Product Dimensions			
Height (mm):	540		
Width (mm):	600		
Depth (mm):	383		
Nett Weight (kg):	21.5		
Packaging Dimensions			
Height (mm):	560		
Width (mm):	620		
Depth (mm):	405		
Gross Weight (kg):	22		
Packaging Data			
Box Colour:	Brown Cardboard Box - Printed		
Box Qty:	0		
Label Size:	0 x 0		
Label Colour:	White Label		
Label Qty:	2		
Outer Box Dimensions (If A	Applicable)		
Height (mm):			
Width (mm):			
Depth (mm):			
Gross Weight (kg):			
Barcode:	5056462658063		
Product Details			
Country of Origin:	China		
Fitting Instruction:	No		
CE Certification:	N/A		
FSC Certified Materials:	Yes		
Colour:	Satin Green		
Construction Method:	Cam & Wood Dowel		
Construction Type:	Rigid		
Cabinet Finish:	MFC Painted Matt		
Fascia Finish:	Mdf Painted Matt		
Cabinet Thickness (mm):	16		
Fascia Thickness (mm):	18		
Drawer Included:	Yes		
Drawer Type:	80mm High Metal S/C Inc Galler		
No of Shelves:	0		
Hinge Type:	Not Applicable		
Hinge Included:	Not Applicable		
Adjustable Legs:	No, Not Required		
Fixings Included:	Yes		
Handle Style:	Contemporary		
Waste Shroud:	Yes		
Handle Included: Handle Type:	Yes, Supplied D-Shape		

ROXOR

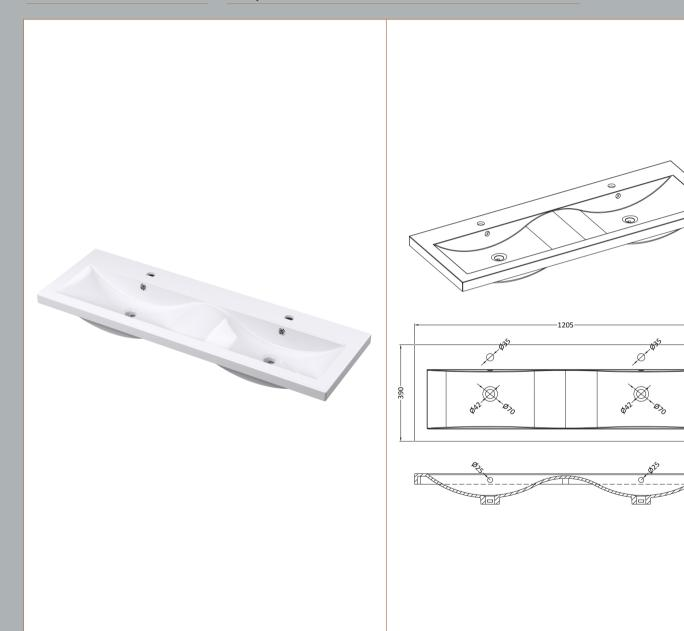
Ø

 \bigotimes `Øzo

40

Sales Code: CBM424

Description: Double Ceramic Basin 1208X392



Product Dime	isions				
Height (mm):	Height (mm):		390		
Width (mm):		1205	1205		
Depth (mm):		175	175		
Nett Weight (kg):		27			
Packaging Din	nensions				
Height (mm):	ght (mm):		205		
Width (mm):		1270	1270		
Depth (mm):		510	510		
Gross Weight (kg	;):	27			
Packaging Dat	a				
Box Colour:		Brown Ca	ardboard Box - Printed		
Box Qty:		1	1		
Label Size:		100 x 5	100 x 50		
Label Colour:	lour:		White Label		
Label Qty:		2	2		
Outer Box Din	nensions (If Ar	oplicable)			
Height (mm):		1 /			
Width (mm):					
Depth (mm):					
Gross Weight (kg	:):				
Barcode:		50562118	375826		
Product Detail	s				
Country of Origin	1:	China			
Fitting Instruction		No			
Certification:	CE: No	WRAS: N	J/A WRAS No: N/A		
Product Material:					
Fixing Supplied:		No			
Pans/Bidets:	Trap Style: Not	Applicable	Includes Seat: Not Applicable		
Seats:	Seat Type: Not	Applicable	Material: Not Applicable		
	Function: Not Applicable Hinge Type: Not Applicable				
	Hinge Material: Not Applicable				
Cisterns:	Operating Type:	Not Applica	ble Fittings: Not Applicable		
Cisterns.	Operating Type: Not Applicable Fittings: Not Applicable Lever Type: Not Applicable				
	Level Type. No				
Basins:	Tap Hole: Two	Tapholes	Chain Stay Hole: No		
	Template: Not Required		Waste Type Req: Slotted		
	Overflow Inc: Yes		Overflow Cover: Yes		
	Inner Bowl Depth (mm): 103 mm				