
TECHNICAL DATA SHEET





Description: 500 Wh 2-Drawer Vanity & Basin 1



-510--390-40 -72 Ť 176-45-579--539-3 314-285--497--1.5 1.5------365Packaging Details
Barcode: 5055275899373

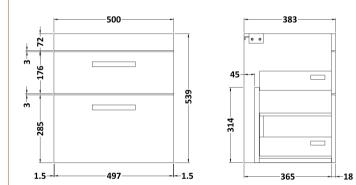
TECHNICAL DATA SHEET

ROXOR

Sales Code: MOD592

Description: 500 Wall Hung 2-Drawer Basin Unit





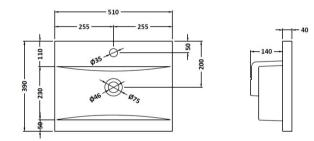
538
500
383
17.5
560
520
405
18
Brown Cardboard Box
1
100 x 50
White Label
2
Applicable)
5055275825457
United Kingdom
No
N/A
Yes
Brown Grey Avola
Cam & Wood Dowel
Rigid
MFC Textured Woodgrain
MFC Textured Woodgrain
18
18
Yes
80mm High Metal Softclose
0
Not Applicable
Not Applicable
No, Not Required
Yes
Contemporary
Yes
Yes, Supplied
D-Shape

ROXOR

Sales Code: NVM012

Description: 500 Mid-Edged Basin 1 Th





Product Dime	isions	
Height (mm):	18	0
Width (mm):	51	0
Depth (mm):	39	0
Nett Weight (kg):	10	1.54
Packaging Din	nensions	
Height (mm):	21	0
Width (mm):	41	.0
Depth (mm):	53	0
Gross Weight (kg): 10).54
Packaging Dat	a	
Box Colour:	Bi	own Cardboard Box - Printed
Box Qty:	1	
Label Size:	10)0 x 50
Label Colour:	W	hite Label
Label Qty:	2	
Outer Box Din	nensions (If Applica	ıble)
Height (mm):		
Width (mm):		
Depth (mm):		
Gross Weight (kg):	
Barcode:	50	55369043446
Product Detail	s	
Country of Origir	ı: Cł	iina
Fitting Instruction	n: No	
Certification:	CE: No W	RAS: N/A WRAS No: N/A
Product Material:	Vi	treous China
Fixing Supplied:	N	
Pans/Bidets:	Trap Style: Not Appli	cable Includes Seat: Not Applicable
Seats:	Seat Type: Not Applie	cable Material: Not Applicable
	Function: Not Appli	cable Hinge Type: Not Applicable
	Hinge Material: Not A	pplicable
Cisterns:	Operating Type: Not	Applicable Fittings: Not Applicable
Cisterns.	Lever Type: Not App	· · · · · · · · · · · · · · · · · · ·
	Level Type. Nothpp	
Basins:	Tap Hole: One Tapho	le Chain Stay Hole: No
	Template: Not Requir	
	Overflow Inc: Yes	Overflow Cover: Yes
	Inner Bowl Depth (mn	