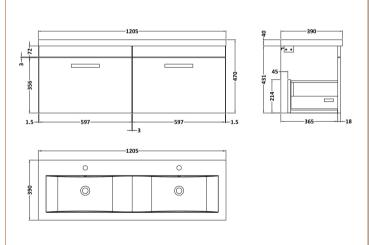
TECHNICAL DATA SHEET

ROXOR

Sales Code: ATH040F Description: 1200 Wh 2-Drawer Vanity & Double Basin



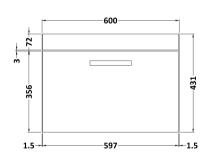


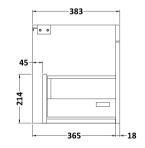
Packaging Details

Barcode: 5056211888697

Sales Code: MOD683 Description: 600 Wall Hung Single Drawer Basin Unit







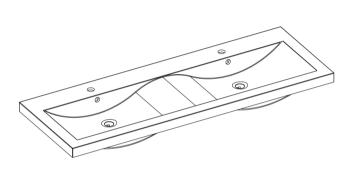
Product Dimensions	
Height (mm):	430
Width (mm):	600
Depth (mm):	383
Nett Weight (kg):	13
Packaging Dimensions	
Height (mm):	450
Width (mm):	620
Depth (mm):	405
Gross Weight (kg):	13.5
Packaging Data	
Box Colour:	Brown Cardboard Box
Box Qty:	1
Label Size:	100 x 50
Label Colour:	White Label
Label Qty:	2
Outer Box Dimensions (If App	olicable)
Height (mm):	
Width (mm):	
Depth (mm):	
Gross Weight (kg):	
Barcode:	5055275825587
Product Details	
Country of Origin:	United Kingdom
Fitting Instruction:	No
CE Certification:	N/A
FSC Certified Materials:	Yes
Colour:	Hacienda Black
Construction Method:	Cam & Wood Dowel
Construction Type:	Rigid
Cabinet Finish:	MFC Textured Woodgrain
Fascia Finish:	MFC Textured Woodgrain
Cabinet Thickness (mm):	18
Fascia Thickness (mm):	18
Drawer Included:	Yes
Drawer Type:	80mm High Metal Softclose
No of Shelves:	0
Hinge Type:	Not Applicable
Hinge Included:	Not Applicable
Adjustable Legs:	No, Not Required
Fixings Included:	Yes
Handle Style:	Contemporary
Waste Shroud:	Yes
Handle Included:	Yes, Supplied

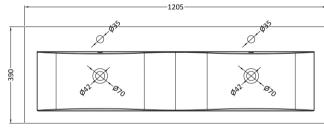
D-Shape

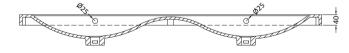
Handle Type:

Sales Code: CBM424 **Description:** Double Ceramic Basin 1208X392









Product Dime	nsions
Height (mm):	390
Width (mm):	1205
Depth (mm):	175
Nett Weight (kg):	27
Packaging Din	nensions
Height (mm):	205
Width (mm):	1270
Depth (mm):	510
Gross Weight (kg): 27
Packaging Dat	a
Box Colour:	Brown Cardboard Box - Printed
Box Qty:	1
Label Size:	100 x 50
Label Colour:	White Label
Label Qty:	2
Outer Box Din	nensions (If Applicable)
Height (mm):	
Width (mm):	
Depth (mm):	
Gross Weight (kg):
Barcode:	5056211875826
Product Detail	s
Country of Origin	ı: China
Fitting Instruction	n: No
Certification:	CE: No WRAS: N/A WRAS No: N/A
Product Material:	Vitreous China
Fixing Supplied:	No
Pans/Bidets:	Trap Style: Not Applicable Includes Seat: Not Applicable
Seats:	Seat Type: Not Applicable Material: Not Applicable
	Function: Not Applicable Hinge Type: Not Applicable
	Hinge Material: Not Applicable
CI.	O C T NO LO
Cisterns:	Operating Type: Not Applicable Fittings: Not Applicable Lever Type: Not Applicable
	Level 13pe. Not applicable
Basins:	Tap Hole: Two Tapholes Chain Stay Hole: No
	Template: Not Required Waste Type Req: Slotted

Inner Bowl Depth (mm): 103 mm