
## TECHNICAL DATA SHEET



5056211888703



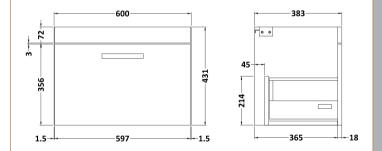
## TECHNICAL DATA SHEET

ROXOR

Sales Code: MOE183

**Description:** 600 Wall Hung Single Drawer Basin Unit





| Product Dimensions         |                               |  |  |
|----------------------------|-------------------------------|--|--|
| Height (mm):               | 430                           |  |  |
| Width (mm):                | 600                           |  |  |
| Depth (mm):                | 383                           |  |  |
| Nett Weight (kg):          | 13                            |  |  |
| Packaging Dimensions       |                               |  |  |
| Height (mm):               | 450                           |  |  |
| Width (mm):                | 620                           |  |  |
| Depth (mm):                | 405                           |  |  |
| Gross Weight (kg):         | 13.5                          |  |  |
| Packaging Data             |                               |  |  |
| Box Colour:                | Brown Cardboard Box - Printed |  |  |
| Box Qty:                   | 0                             |  |  |
| Label Size:                | 0 x 0                         |  |  |
| Label Colour:              | White Label                   |  |  |
| Label Qty:                 | 2                             |  |  |
| Outer Box Dimensions (If A | applicable)                   |  |  |
| Height (mm):               |                               |  |  |
| Width (mm):                |                               |  |  |
| Depth (mm):                |                               |  |  |
| Gross Weight (kg):         |                               |  |  |
| Barcode:                   | 5055275880661                 |  |  |
| Product Details            |                               |  |  |
| Country of Origin:         | China                         |  |  |
| Fitting Instruction:       | No                            |  |  |
| CE Certification:          | N/A                           |  |  |
| FSC Certified Materials:   | Yes                           |  |  |
| Colour:                    | Gloss White                   |  |  |
| Construction Method:       | Cam & Wood Dowel              |  |  |
| Construction Type:         | Rigid                         |  |  |
| Cabinet Finish:            | MFC Painted Gloss             |  |  |
| Fascia Finish:             | Mdf Painted Gloss             |  |  |
| Cabinet Thickness (mm):    | 16                            |  |  |
| Fascia Thickness (mm):     | 18                            |  |  |
| Drawer Included:           | Yes                           |  |  |
| Drawer Type:               | 80mm High Metal Softclose     |  |  |
| No of Shelves:             | 0                             |  |  |
| Hinge Type:                | Not Applicable                |  |  |
| Hinge Included:            | Not Applicable                |  |  |
| Adjustable Legs:           | No, Not Required              |  |  |
| Fixings Included:          | Yes                           |  |  |
| Handle Style:              | Contemporary                  |  |  |
| Waste Shroud:              | Yes                           |  |  |
| Handle Included:           | Yes, Supplied                 |  |  |
| Handle Type:               | D-Shape                       |  |  |

ROXOR

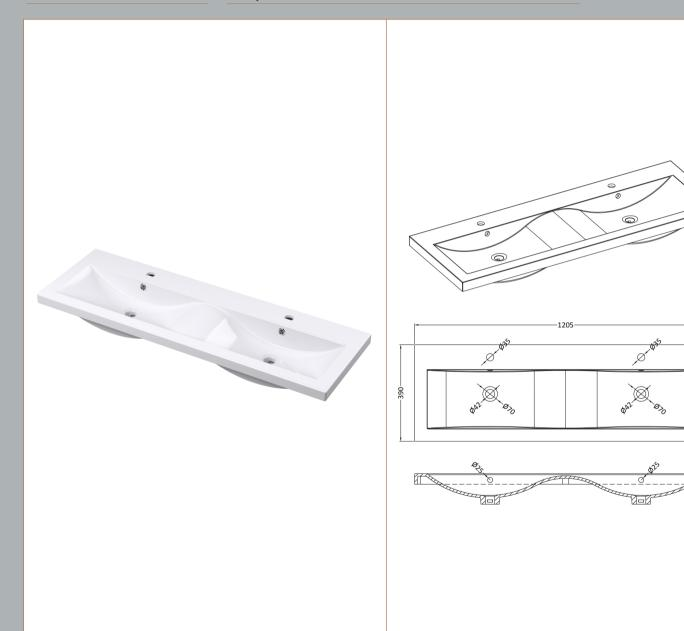
Ø

 $\bigotimes$ `Øzo

40

Sales Code: CBM424

**Description:** Double Ceramic Basin 1208X392



| Product Dime        | isions  |              |                               |  |  |
|---------------------|---|--------------|-------------------------------|--|--|
| Height (mm):        |   | 390          | 390                           |  |  |
| Width (mm):         | nm):  |              | 1205                          |  |  |
| Depth (mm):         |   | 175          | 175                           |  |  |
| Nett Weight (kg):   |   | 27           |                               |  |  |
| Packaging Din       | nensions  |              |                               |  |  |
| Height (mm):        |   | 205          | 205                           |  |  |
| Width (mm):         |   | 1270         | 1270                          |  |  |
| Depth (mm):         |   | 510          | 510                           |  |  |
| Gross Weight (kg    | ;):   | 27           |                               |  |  |
| Packaging Dat       | a   |              |                               |  |  |
| Box Colour:         |   | Brown Ca     | ardboard Box - Printed        |  |  |
| Box Qty:            |   | 1            | 1                             |  |  |
| Label Size:         |   | 100 x 5      | 100 x 50                      |  |  |
| Label Colour:       |   | White La     | White Label                   |  |  |
| Label Qty:          |   | 2            | 2                             |  |  |
| Outer Box Din       | nensions (If Ar   | oplicable)   |                               |  |  |
| Height (mm):        |   | 1 /          |                               |  |  |
| Width (mm):         |   |              |                               |  |  |
| Depth (mm):         |   |              |                               |  |  |
| Gross Weight (kg    | :):   |              |                               |  |  |
| Barcode:            |   | 50562118     | 375826                        |  |  |
| Product Detail      | s   |              |                               |  |  |
| Country of Origin   | 1:  | China        |                               |  |  |
| Fitting Instruction |   | No           |                               |  |  |
| Certification:      | CE: No  | WRAS: N      | J/A WRAS No: N/A              |  |  |
| Product Material:   |   | Vitreous     | China                         |  |  |
| Fixing Supplied:    |   | No           |                               |  |  |
|                     |   |              |                               |  |  |
| Pans/Bidets:        | Trap Style: Not   | Applicable   | Includes Seat: Not Applicable |  |  |
| Seats:              | Seat Type: Not  | Applicable   | Material: Not Applicable      |  |  |
|                     | Function: Not Applicable Hinge Type: Not Applicable                                   |              |                               |  |  |
|                     | Hinge Material:   | Not Applicat | ole                           |  |  |
| Cisterns:           | Operating Type:   | Not Applica  | ble Fittings: Not Applicable  |  |  |
| Cisterns.           | Operating Type: Not Applicable Fittings: Not Applicable<br>Lever Type: Not Applicable |              |                               |  |  |
|                     | Level Type. No  |              |                               |  |  |
| Basins:             | Tap Hole: Two   | Tapholes     | Chain Stay Hole: No           |  |  |
|                     | Template: Not F   | Required     | Waste Type Req: Slotted       |  |  |
|                     | Overflow Inc: Yes   |              | Overflow Cover: Yes           |  |  |
|                     | Inner Bowl Dept   |              |                               |  |  |