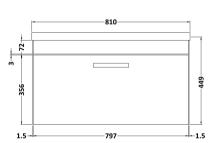
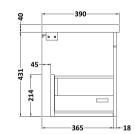
TECHNICAL DATA SHEET

ROXOR

Sales Code: ATH062A Description: 800 Wh Single Drawer Vanity & Basin 1







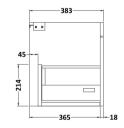
Packaging Details

Barcode: 5055275899816

Sales Code: MOE165 Description: 800 Wall Hung Single Drawer Basin Unit







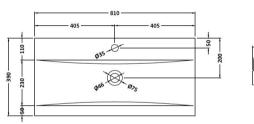
Product Dimensions	
Height (mm):	430
Width (mm):	800
Depth (mm):	383
Nett Weight (kg):	17
Packaging Dimensions	
Height (mm):	405
Width (mm):	820
Depth (mm):	450
Gross Weight (kg):	17.5
Packaging Data	
Box Colour:	Brown Cardboard Box - Printed
Box Qty:	0
Label Size:	0 x 0
Label Colour:	White Label
Label Qty:	2
Outer Box Dimensions (If	Applicable)
Height (mm):	
Width (mm):	
Depth (mm):	
Gross Weight (kg):	
Barcode:	5055275880722
Product Details	
Country of Origin:	China
Fitting Instruction:	No
CE Certification:	N/A
FSC Certified Materials:	Yes
Colour:	Gloss White
Construction Method:	Cam & Wood Dowel
Construction Type:	Rigid
Cabinet Finish:	MFC Painted Gloss
Fascia Finish:	Mdf Painted Gloss
Cabinet Thickness (mm):	16
Fascia Thickness (mm):	18
Drawer Included:	Yes
Drawer Type:	80mm High Metal Softclose
No of Shelves:	0
Hinge Type:	Not Applicable
Hinge Included:	Not Applicable
Adjustable Legs:	No, Not Required
Fixings Included:	Yes
Handle Style:	Contemporary
Waste Shroud:	Yes
Handle Included:	Yes, Supplied

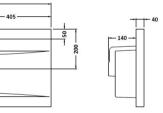
D-Shape

Handle Type:

Sales Code: NVM015 **Description:** 800 Mid Edged Basin 1 Th







Product Dime	asions
Height (mm):	180
Width (mm):	810
Depth (mm):	390
Nett Weight (kg):	15
Packaging Din	nensions
Height (mm):	210
Width (mm):	410
Depth (mm):	830
Gross Weight (kg): 15
Packaging Dat	a
Box Colour:	Brown Cardboard Box
Box Qty:	1
Label Size:	100 x 50
Label Colour:	White Label
Label Qty:	2
Outer Box Din	nensions (If Applicable)
Height (mm):	
Width (mm):	
Depth (mm):	
Gross Weight (kg):
Barcode:	5055369043422
Product Detail	s
Country of Origin	n: China
Fitting Instruction	n: No
Certification:	CE: No WRAS: N/A WRAS No: N/A
Product Material:	Vitreous China
Fixing Supplied:	No
Pans/Bidets:	Trap Style: Not Applicable Includes Seat: Not Applicable
Seats:	Seat Type: Not Applicable Material: Not Applicable
Seats.	Function: Not Included Hinge Type: Not Relevant
	Hinge Material: Not Applicable
Cisterns:	Operating Type: Not Applicable Fittings: None Included
Cisterns:	Lever Type: Not Applicable Lever Type: Not Applicable
Basins:	Tan Halas One Tanhala
Dasins:	Tap Hole: One Taphole Chain Stay Hole: No Template: Not Required Waste Type Req: Slotted
	TUIIDIAU, NOI RECHIEFO WASTE LYNE REG. STOTTED

Inner Bowl Depth (mm): 125mm