
TECHNICAL DATA SHEET





Description: 500 Wh Single Drawer Vanity & Basin 1



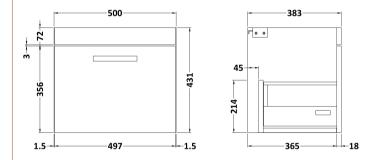
40 -510--390-Γ. . -72 E. 45-471-431 356-214-1.5----1.5 497-365 --18 Packaging Details
Barcode: 5056211848202

TECHNICAL DATA SHEET

ROXOR

Sales Code: MOE482





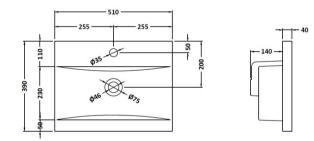
Product Dimensions	
Height (mm):	430
Width (mm):	500
Depth (mm):	383
Nett Weight (kg):	12
Packaging Dimensions	
Height (mm):	450
Width (mm):	520
Depth (mm):	405
Gross Weight (kg):	12.5
Packaging Data	
Box Colour:	Brown Cardboard Box
Box Qty:	1
Label Size:	100 x 50
Label Colour:	White Label
Label Qty:	2
Outer Box Dimensions (If A	Applicable)
Height (mm):	·· /
Width (mm):	
Depth (mm):	
Gross Weight (kg):	
Barcode:	5056211847892
Product Details	
Country of Origin:	China
Fitting Instruction:	No
CE Certification:	N/A
FSC Certified Materials:	Yes
Colour:	Gloss Grey Mist
Construction Method:	Cam & Wood Dowel
Construction Type:	Rigid
Cabinet Finish:	MFC Painted Gloss
Fascia Finish:	Mdf Painted Gloss
Cabinet Thickness (mm):	16
Fascia Thickness (mm):	18
Drawer Included:	Yes
Drawer Type:	80mm High Metal Softclose
No of Shelves:	0
Hinge Type:	Not Applicable
Hinge Included:	Not Applicable
Adjustable Legs:	No, Not Required
Fixings Included:	Yes
Handle Style:	Contemporary
Waste Shroud:	Yes
Handle Included:	Yes, Supplied
Handle Type:	Strap

ROXOR

Sales Code: NVM012

Description: 500 Mid-Edged Basin 1 Th





Product Dime	isions		
Height (mm):	18	180	
Width (mm):	51	0	
Depth (mm): Nett Weight (kg):		390 10.54	
Height (mm):	21	210	
Width (mm):	41	410	
Depth (mm):	53	530	
Gross Weight (kg): 10).54	
Packaging Dat	a		
Box Colour:	Bi	own Cardboard Box - Printed	
Box Qty:	1	1	
Label Size:	10)0 x 50	
Label Colour:		White Label	
Label Qty:		2	
Outer Box Din	nensions (If Applica	ıble)	
Height (mm):			
Width (mm):			
Depth (mm):			
Gross Weight (kg):		
Barcode:	50	55369043446	
Product Detail	s		
Country of Origir	ı: Cł	iina	
Fitting Instruction	n: No		
Certification:	CE: No W	RAS: N/A WRAS No: N/A	
Product Material:	Vi	treous China	
Fixing Supplied:	N		
Pans/Bidets:	Trap Style: Not Appli	cable Includes Seat: Not Applicable	
Seats:	Seat Type: Not Applie	cable Material: Not Applicable	
	Function: Not Applicable Hinge Type: Not Applicable		
	Hinge Material: Not Applicable		
Cisterns:	Operating Type: Not Applicable Fittings: Not Applicable Lever Type: Not Applicable		
Cisterns.			
	Level Type. Nothpp		
Basins:	Tap Hole: One Tapho	le Chain Stay Hole: No	
	Template: Not Requir		
	Overflow Inc: Yes	Overflow Cover: Yes	
	Inner Bowl Depth (mn		