
AQUALISA

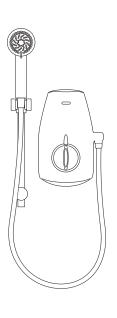
AQUASTREAM™ THERMO MIXER POWER SHOWER

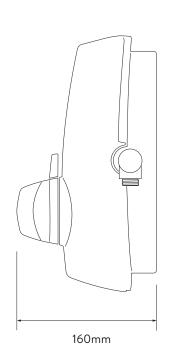


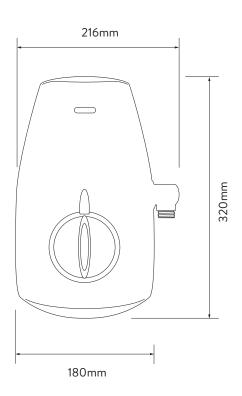
WITH ADJUSTABLE HEAD - WHITE/CHROME

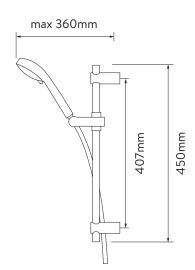
.....

DIMENSIONAL DRAWINGS











AQUALISA AQUASTREAM™ THERMO MIXER POWER SHOWER



WITH ADJUSTABLE HEAD - WHITE/CHROME

TECHNICAL SPECIFICATIONS

| Minimum pressure requirements | The mixer unit must be sited so that the top of the casing is at a lower level than the base of the cold water cistern. The casing must not be sited where it is subjected to continuous spray from the shower head. |
|-------------------------------|--|
| Maximum pressure requirements | 1 bar |
| Inlet fitting connections | 15mm Push Fit |
| Inlet supply positions | Hot/left, cold/right |
| Outlet connections | 1/2" BSP |
| Valve inlet centres | 65mm |
| Supply temperature | 5 - 20°C Cold Supply |
| | 55 - 65°C Hot Supply |
| Water system | Gravity-fed systems |
| Features | Integrated booster pump |
| | Choice of 2 flow rates - 10 litres or 18 litres per minute |
| | 90mm adjustable height Harmony shower head |
| | 4 spray patterns, including a water saving eco-spray pattern |
| Colour | White/Chrome |
| Guarantee period | Shower unit 3 years |
| | Shower head and rails 2 years |
| Approvals | BEAB |