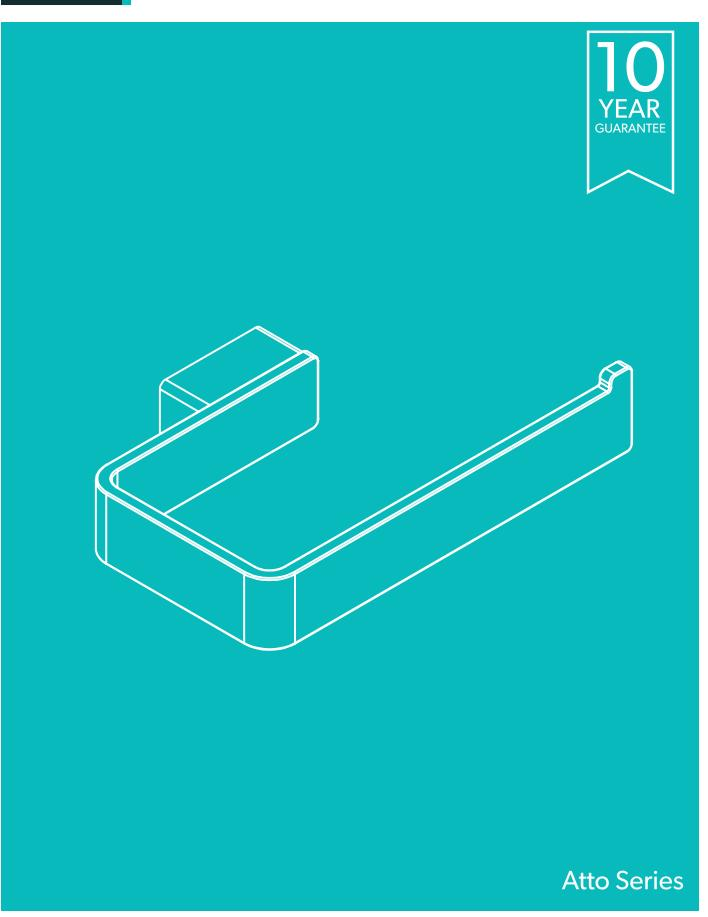


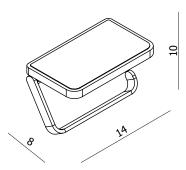
MAKING BATHROOMS BEAUTIFUL Technical Drawing & FAQ Data Sheets



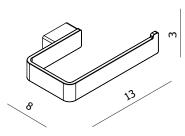
R210621Ver No. 2.0 March 2020

HiB recommend you receive the product before commencing with installation as all sizes and measurements are approximate. HiB try and ensure all measurements are as accurate as possible. In the interest of continuous product development, HiB reserves the right to alter specification as necessary. E & OE.

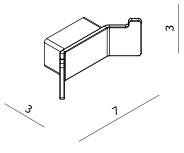
## **Atto Series**



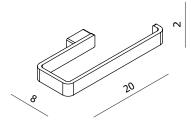
Article No.: ACTRHCH01 Article No.: ACTRHBK01 Article No.: ACTRHBB01

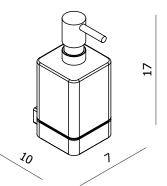


Article No.: ACATCH01 Article No.: ACATBK01 Article No.: ACATBB01



Article No.: ACATCH02 Article No.: ACATBK02 Article No.: ACATBB02



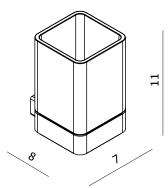


60

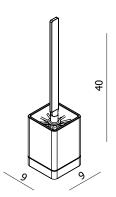
Article No.: ACATCH03 Article No.: ACATBK03 Article No.: ACATBB03

Article No.: ACATCH04 Article No.: ACATBK04

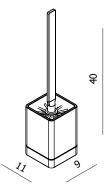
Article No.: ACATCH06 Article No.: ACATBK06



Article No.: ACATCH07 Article No.: ACATBK07



Article No.: ACTBFSCH01 Article No.: ACTBFSBK03



Article No.: ACTBWHCH01 Article No.: ACTBWHBK03



			Version No. 10.09.2020
	Product	Atto Accessory Series	
	Product Description	A stylish range of accessories offering compact space saving design.	

Question	Answer	
Accessory main material	Brass Composite	
How long is the warranty?	10 years from date of purchase	
Available finishes	Chrome, Black or Brushed Brass*	

\*only on selected accessories

## Installation caution

Before drilling, ensure there are no hidden cables or pipes in the wall.

HiB recommend you receive the product before commencing with installation as all sizes and measurements are approximate. HiB try and ensure all measurements are as accurate as possible.

In the interest of continuous product development, HiB reserves the right to alter specification as necessary. E & OE.