
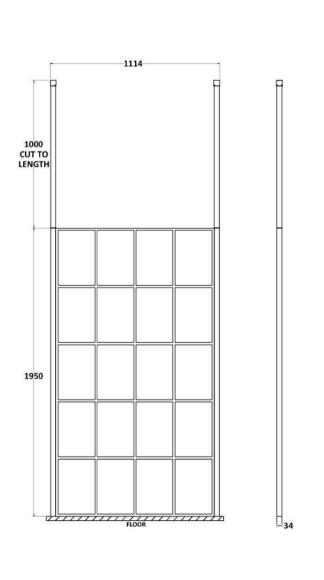
TECHNICAL DATA SHEET

ROXOR

Sales Code: BFCP11 Description: Frame 1100 Screen With Ceiling Posts

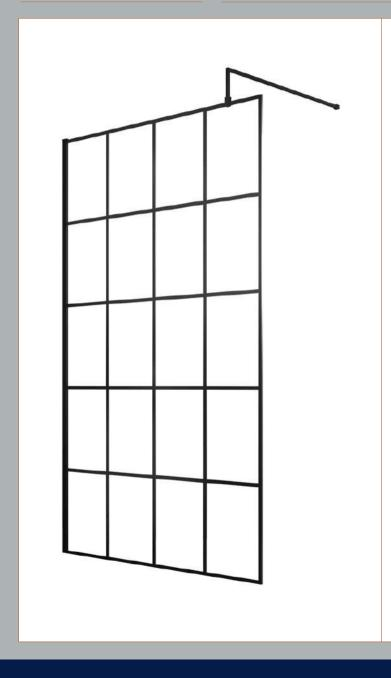


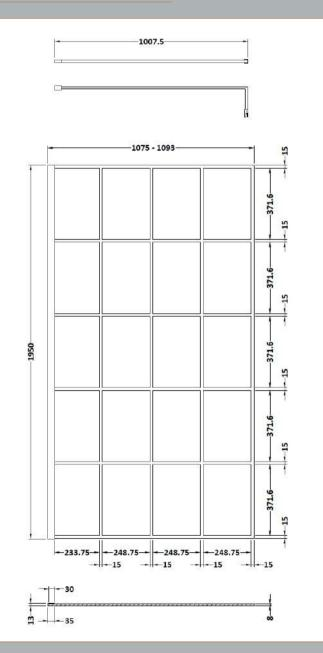


Packaging Details

Barcode: 5056211852223

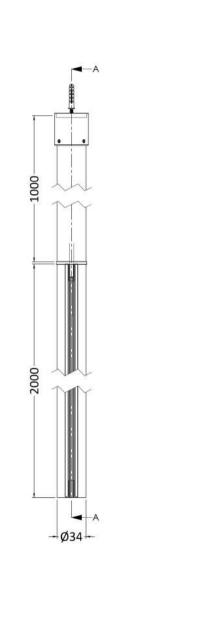
Sales Code: WRSF11 Description: Framed Wetroom Screen 1100X1950x8mm





Product Dimensions	
Height (mm):	1950
Width (mm):	1100
Depth (mm):	14
Nett Weight (kg):	48.8
Packaging Dimensions	
Height (mm):	65
Width (mm):	1150
Length (mm):	2010
Gross Weight (kg):	48.8
Packaging Data	
Box Colour:	Brown Cardboard Box - Printed
Box Qty:	1
Label Size:	X
Label Colour:	Not Applicable
Label Qty:	0
Outer Box Dimensions (If Applicable)	
Height (mm):	
Width (mm):	
Depth (mm):	
Length (mm):	
Gross Weight (kg):	
Barcode:	5056211806936
Product Details	
Country of Origin:	China
Fitting Instruction:	No
CE & UKCA:	Yes
Profile Material:	Aluminium
Profile Finish:	Matt Black
Adjustments (mm):	980mm - 1100mm
Entry Width (mm):	N/A
Swing In Dim (mm):	N/A
Swing Out Dim (mm):	N/A
Radius (mm):	Not Applicable
Glass Thickness (mm):	8
Easy Fit:	No
Easy Clean:	Yes
Handle Style:	Not Applicable
Handle Material:	Not Applicable
Enclosure Design:	Frameless
Wheel Type:	Not Applicable
Support Bar Included:	Support Bar Included
Extras:	None

Sales Code: WRSF006 Description: 2/1M Wetroom Screen Ceiling Post Black



Product Dimensions	
Height (mm):	3000
Width (mm):	34
Depth (mm):	34
Nett Weight (kg):	3
Packaging Dimensions	
Height (mm):	2030
Width (mm):	100
Length (mm):	70
Gross Weight (kg):	3
Packaging Data	
Box Colour:	Brown Cardboard Box - Printed
Box Qty:	1
Label Size:	100 x 50
Label Colour:	White Label
Label Oty:	1
Outer Box Dimensions (If Ap	nlicable)
Height (mm):	pheubicy
Width (mm):	
Depth (mm):	
Length (mm):	
Gross Weight (kg):	
Barcode:	5056211850601
Product Details	
Country of Origin:	China
Fitting Instruction:	No
CE & UKCA:	N/A
Profile Material:	Aluminium
Profile Finish:	Matt Black
Adjustments (mm):	N/A
Entry Width (mm):	N/A
Swing In Dim (mm):	N/A
Swing Out Dim (mm):	N/A
Radius (mm):	Not Applicable
Glass Thickness (mm):	
Easy Fit:	Not Applicable
Easy Clean:	Not Applicable
Handle Style:	Not Applicable
Handle Material:	Not Applicable
Enclosure Design:	Not Applicable
Wheel Type:	Not Applicable
Support Bar Included:	Support Bar Not Included
Extras:	None