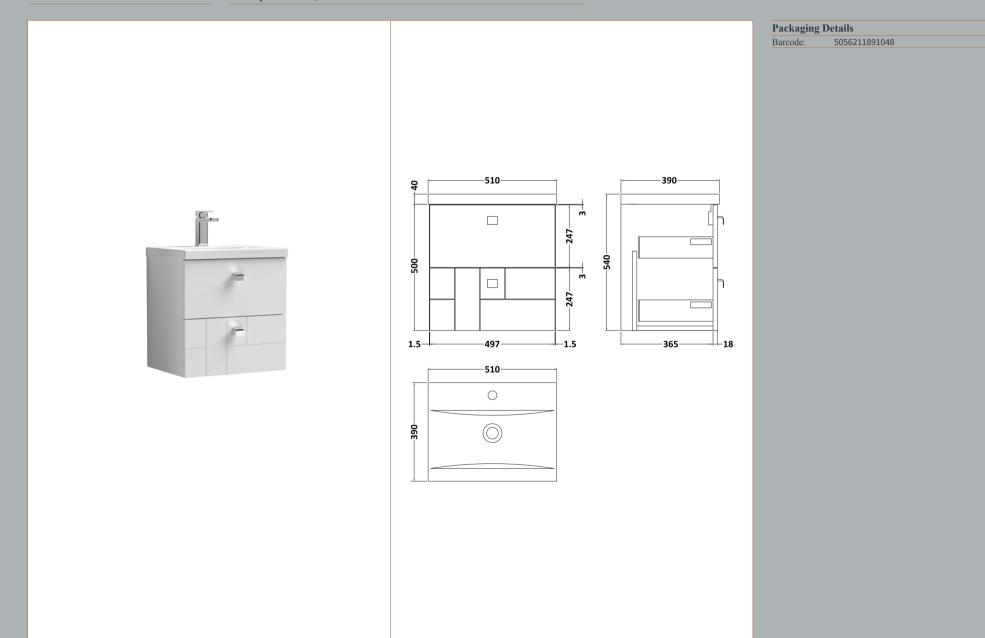
## TECHNICAL DATA SHEET



Sales Code: BLO105A

**Description:** 500 W/H 2-Drawer Unit & Basin 1

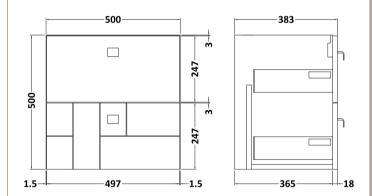


ROXOR

Sales Code: MOF192A

**Description:** 500 W/H 2-Drawer Unit





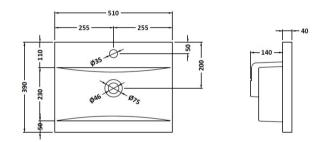
Product Dimensions	
Height (mm):	500
Width (mm):	500
Depth (mm):	383
Nett Weight (kg):	17.8
Packaging Dimensions	
Height (mm):	520
Width (mm):	520
Depth (mm):	405
Gross Weight (kg):	18.3
Packaging Data	
Box Colour:	Brown Cardboard Box
Box Qty:	1
Label Size:	150 x 100
Label Colour:	White Label
Label Qty:	2
Outer Box Dimensions (If	Applicable)
Height (mm):	
Width (mm):	
Depth (mm):	
Gross Weight (kg):	
Barcode:	5056211891789
Product Details	
Country of Origin:	China
Fitting Instruction:	No
CE Certification:	N/A
FSC Certified Materials:	Yes
Colour:	Satin White
Construction Method:	Cam & Wood Dowel
Construction Type:	Rigid
Cabinet Finish:	MFC Painted Matt
Fascia Finish:	Mdf Painted Matt
Cabinet Thickness (mm):	18
Fascia Thickness (mm):	18
Drawer Included:	Yes
Drawer Type:	80mm High Metal S/C Inc Galler
No of Shelves:	0
Hinge Type:	Not Applicable
Hinge Included:	Not Applicable
Adjustable Legs:	Not Applicable
Fixings Included:	Yes
Handle Style:	Modern
Waste Shroud:	Yes
Handle Included:	Yes, Supplied
Handle Type:	Drop

ROXOR

Sales Code: NVM012

**Description:** 500 Mid-Edged Basin 1 Th

•	-
-	



Product Dime	isions		
Height (mm):	180	180	
Width (mm):	510		
Depth (mm):	390		
Nett Weight (kg):	10.	54	
Packaging Din	nensions		
Height (mm):	210		
Width (mm):	410	410	
Depth (mm):	530	530	
Gross Weight (kg	): 10.	54	
Packaging Dat	a		
Box Colour:	Bro	wn Cardboard Box - Printed	
Box Qty:	1	1	
Label Size:	100	100 x 50	
Label Colour:	Wh	White Label	
Label Qty:	2	2	
Outer Box Din	nensions (If Applical	ole)	
Height (mm):			
Width (mm):			
Depth (mm):			
Gross Weight (kg	):		
Barcode:	505	5369043446	
Product Detail	s		
Country of Origir	ı: Chi	na	
Fitting Instruction	n: No		
Certification:	CE: No WR	AS: N/A WRAS No: N/A	
Product Material:	Vitr	eous China	
Fixing Supplied:	No		
Pans/Bidets:	Trap Style: Not Applic	able Includes Seat: Not Applicable	
Seats:	Seat Type: Not Applica	ble Material: Not Applicable	
	Function: Not Applicable Hinge Type: Not Applicable		
	Hinge Material: Not Applicable		
Cisterns:	Operating Type: Not A	oplicable Fittings: Not Applicable	
Cisterns.	Lever Type: Not Applicable		
	Level Type. Hechpph		
Basins:	Tap Hole: One Taphol	e Chain Stay Hole: No	
	Template: Not Require		
	Overflow Inc: Yes	Overflow Cover: Yes	
	Inner Bowl Depth (mm)		