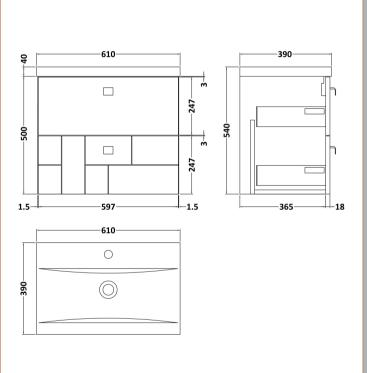
TECHNICAL DATA SHEET

ROXOR

Sales Code: BLO202A Description: 600 W/H 2-Drawer Unit & Basin 1



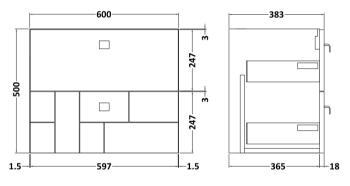


Packaging Details

Barcode: 5056211891116

Sales Code: MOF293A Description: 600 W/H 2-Drawer Unit

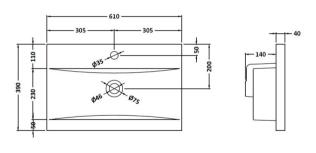




Product Dimensions			
Height (mm):	500		
Width (mm):	600		
Depth (mm):	383		
Nett Weight (kg):	21.5		
Packaging Dimensions			
Height (mm):	560		
Width (mm):	620		
Depth (mm):	405		
Gross Weight (kg):	22		
Packaging Data			
Box Colour:	Brown Cardboard Box		
Box Qty:	1		
Label Size:	150 x 100		
Label Colour:	White Label		
Label Oty:	2		
Outer Box Dimensions (If A			
Height (mm):	ippiicuoic)		
Width (mm):			
Depth (mm):			
Gross Weight (kg):			
Barcode:	5056211884262		
Product Details	3030211001202		
Country of Origin:	China		
Fitting Instruction:	No		
CE Certification:	N/A		
FSC Certified Materials:	Yes		
Colour:	Satin Grey		
Construction Method:	Cam & Wood Dowel		
Construction Type:	Rigid		
Cabinet Finish:	MFC Painted Matt		
Fascia Finish:	Mdf Painted Matt		
Cabinet Thickness (mm):	18		
Fascia Thickness (mm):	18		
Drawer Included:	Yes		
Drawer Type:	80mm High Metal S/C Inc Galler		
No of Shelves:	0		
Hinge Type:	Not Applicable		
Hinge Included:	Not Applicable		
Adjustable Legs:	Not Applicable		
Fixings Included:	Yes		
Handle Style:	Modern		
Waste Shroud:	Yes		
Handle Included:	Yes, Supplied		
Handle Type:	Drop		

Sales Code: NVM013 Description: 600 Mid-Edged Basin 1 Th





Product Dime	ısions		
Height (mm):		180	
Width (mm):		610	
Depth (mm):		390	
Nett Weight (kg):		11	
Packaging Din	nensions		
Height (mm):		200	
Width (mm):		410	
Depth (mm):		630	
Gross Weight (kg):	11	
Packaging Dat	a		
Box Colour:		Brown Car	dboard Box - Printed
Box Qty:		1	
Label Size:		100 x 50	
Label Colour:		White Labe	el
Label Qty:		2	
Outer Box Din	nensions (If Ap	plicable)	
Height (mm):	•		
Width (mm):			
Depth (mm):			
Gross Weight (kg):		
Barcode:		505536904	3415
Product Detail	s		
Country of Origin	1:	China	
Fitting Instruction	1:	No	
Certification:	CE: No	WRAS: N/A	A WRAS No: N/A
Product Material:		Vitreous Ch	nina
Fixing Supplied:		No	
Pans/Bidets:	Trap Style: Not	Applicable	Includes Seat: Not Applicabl
I tills/ Diaces.	Trup Style: Not	, ippricable	merades seat. Not Applicable
Seats:	Seat Type: Not	Annlicable	Material: Not Applicable
		Applicable	Hinge Type: Not Applicable
	Hinge Material:		
		TOTAPPREADIT	
Cisterns:	Operating Type:	Not Applicable	le Fittings: Not Applicable
Cisteriis.	Operating Type: Not Applicable Fittings: Not Applicable Lever Type: Not Applicable		Titungs. Not Applicable
	Level Type: NO	т Аррисавие	
Basins:	Tap Hole: One	Taphole	Chain Stay Hole: No
	Template: Not F		Waste Type Req: Slotted
	Overflow Inc: Ye		Overflow Cover: Yes
	Inner Bowl Dept		