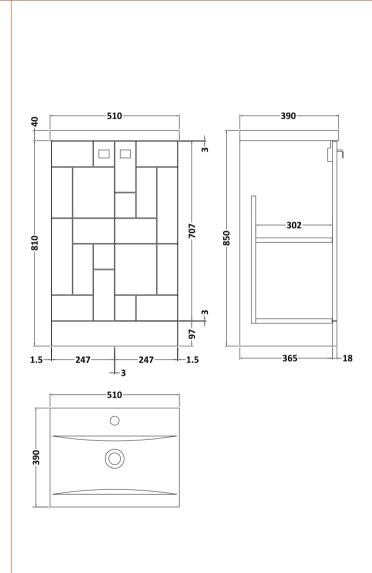
TECHNICAL DATA SHEET

ROXOR

Sales Code: BLO203A Description: 500 F/S 2-Door Unit & Basin 1



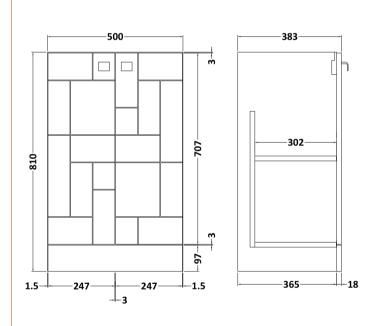


TO 1		T	
Pac	kaging	1)0	tails
1 ac	raging,	DU	CHILD

Barcode: 5056211891093

Sales Code: MOF224A Description: 500 F/S 2-Door Unit

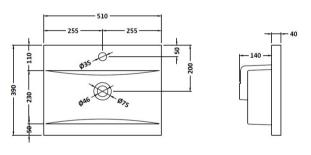




Product Dimensions	
Height (mm):	810
Width (mm):	500
Depth (mm):	383
Nett Weight (kg):	20.5
Packaging Dimensions	
Height (mm):	830
Width (mm):	520
Depth (mm):	405
Gross Weight (kg):	21
Packaging Data	
Box Colour:	Brown Cardboard Box
Box Qty:	1
Label Size:	100 x 50
Label Colour:	White Label
Label Qty:	2
Outer Box Dimensions (If	Applicable)
Height (mm):	
Width (mm):	
Depth (mm):	
Gross Weight (kg):	
Barcode:	5056211891734
Product Details	
Country of Origin:	China
Fitting Instruction:	No
CE Certification:	N/A
FSC Certified Materials:	Yes
Colour:	Satin Grey
Construction Method:	Cam & Wood Dowel
Construction Type:	Rigid
Cabinet Finish:	MFC Painted Matt
Fascia Finish:	Mdf Painted Matt
Cabinet Thickness (mm):	18
Fascia Thickness (mm):	18
Drawer Included:	No
Drawer Type:	Not Applicable
No of Shelves:	1
Hinge Type:	95 Degree Clip-On Soft Close
Hinge Included:	Yes, Supplied
Adjustable Legs:	No, Not Required
Fixings Included:	Yes
Handle Style:	Modern
Waste Shroud:	No
Handle Included:	Yes, Supplied
Handle Type:	Drop

Sales Code: NVM012 Description: 500 Mid-Edged Basin 1 Th





Product Dime	nsions
Height (mm):	180
Width (mm):	510
Depth (mm):	390
Nett Weight (kg)	: 10.54
Packaging Di	mensions
Height (mm):	210
Width (mm):	410
Depth (mm):	530
Gross Weight (k	g): 10.54
Packaging Da	ta
Box Colour:	Brown Cardboard Box - Printed
Box Qty:	1
Label Size:	100 x 50
Label Colour:	White Label
Label Qty:	2
Outer Box Di	mensions (If Applicable)
Height (mm):	
Width (mm):	
Depth (mm):	
Gross Weight (kg	g):
Barcode:	5055369043446
Product Detai	ls
Country of Origi	n: China
Fitting Instructio	n: No
Certification:	CE: No WRAS: N/A WRAS No: N/A
Product Material	: Vitreous China
Fixing Supplied:	No
Pans/Bidets:	Trap Style: Not Applicable Includes Seat: Not Applicable
Seats:	Seat Type: Not Applicable Material: Not Applicable
	Function: Not Applicable Hinge Type: Not Applicable
	Hinge Material: Not Applicable
Cisterns:	Operating Type: Not Applicable Fittings: Not Applicable
0150011150	Lever Type: Not Applicable
	zero Type. Hoch pphoadic
Basins:	Tap Hole: One Taphole Chain Stay Hole: No
	Template: Not Required Waste Type Req: Slotted
	Overflow Inc: Yes Overflow Cover: Yes
	Inner Bowl Depth (mm): 125mm