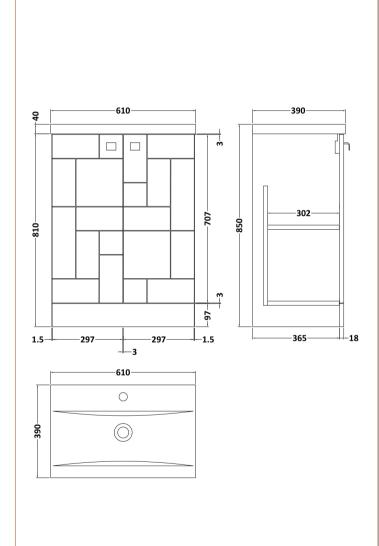
## TECHNICAL DATA SHEET

## ROXOR

Sales Code: BLO206A Description: 600 F/S 2-Door Unit & Basin 1



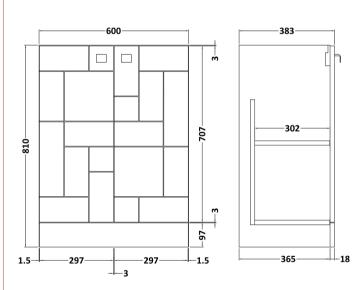


kagin	

Barcode: 5056211890997

Sales Code: MOF226A Description: 600 F/S 2-Door Unit

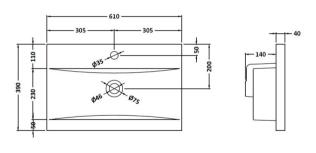




<b>Product Dimensions</b>		
Height (mm):	810	
Width (mm):	600	
Depth (mm):	383	
Nett Weight (kg):	24.7	
Packaging Dimensions		
Height (mm):	830	
Width (mm):	620	
Depth (mm):	405	
Gross Weight (kg):	25.2	
Packaging Data		
Box Colour:	Brown Cardboard Box	
Box Qty:	1	
Label Size:	100 x 50	
Label Colour:	White Label	
Label Qty:	2	
Outer Box Dimensions (If	Applicable)	
Height (mm):		
Width (mm):		
Depth (mm):		
Gross Weight (kg):		
Barcode:	5056211891826	
Product Details		
Country of Origin:	China	
Fitting Instruction:	No	
CE Certification:	N/A	
FSC Certified Materials:	Yes	
Colour:	Satin Grey	
Construction Method:	Cam & Wood Dowel	
Construction Type:	Rigid	
Cabinet Finish:	MFC Painted Matt	
Fascia Finish:	Mdf Painted Matt	
Cabinet Thickness (mm):	18	
Fascia Thickness (mm):	18	
Drawer Included:	No	
Drawer Type:	Not Applicable	
No of Shelves:	1	
Hinge Type:	95 Degree Clip-On Soft Close	
Hinge Included:	Yes, Supplied	
Adjustable Legs:	No, Not Required	
Fixings Included:	Yes	
Handle Style:	Modern	
Waste Shroud:	No	
Handle Included:	Yes, Supplied	
Handle Type:	Drop	

Sales Code: NVM013 Description: 600 Mid-Edged Basin 1 Th





Product Dime	ısions		
Height (mm):		180	
Width (mm):		610	
Depth (mm):		390	
Nett Weight (kg):		11	
Packaging Din	nensions		
Height (mm):		200	
Width (mm):		410	
Depth (mm):		630	
Gross Weight (kg	):	11	
Packaging Dat	a		
Box Colour:		Brown Car	dboard Box - Printed
Box Qty:		1	
Label Size:		100 x 50	
Label Colour:	White Label		
Label Qty:		2	
Outer Box Din	nensions (If Ap	plicable)	
Height (mm):	•		
Width (mm):			
Depth (mm):			
Gross Weight (kg	):		
Barcode:		505536904	3415
Product Detail	s		
Country of Origin	1:	China	
Fitting Instruction	1:	No	
Certification:	CE: No	WRAS: N/A	A WRAS No: N/A
Product Material:		Vitreous Ch	nina
Fixing Supplied:		No	
Pans/Bidets:	Trap Style: Not	Annlicable	Includes Seat: Not Applicabl
1 ans/ Diaces.	Trap Style. Not	rippiicabic	merades seat. Not Applicable
Seats:	Seat Type: Not.	Annlicable	Material: Not Applicable
		Applicable	Hinge Type: Not Applicable
	Hinge Material:		
	Timge Material.	NOT Applicable	=
Cisterns:	Operating Type:	Not Applicable	le Fittings: Not Applicable
Cisterns.	Lever Type: No		Tittings. Not Applicable
	Level Type. No	гирисавіе	
Basins:	Tap Hole: One	Taphole	Chain Stay Hole: No
	Template: Not F		Waste Type Req: Slotted
	Overflow Inc: Ye		Overflow Cover: Yes
	Inner Bowl Dept		