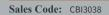
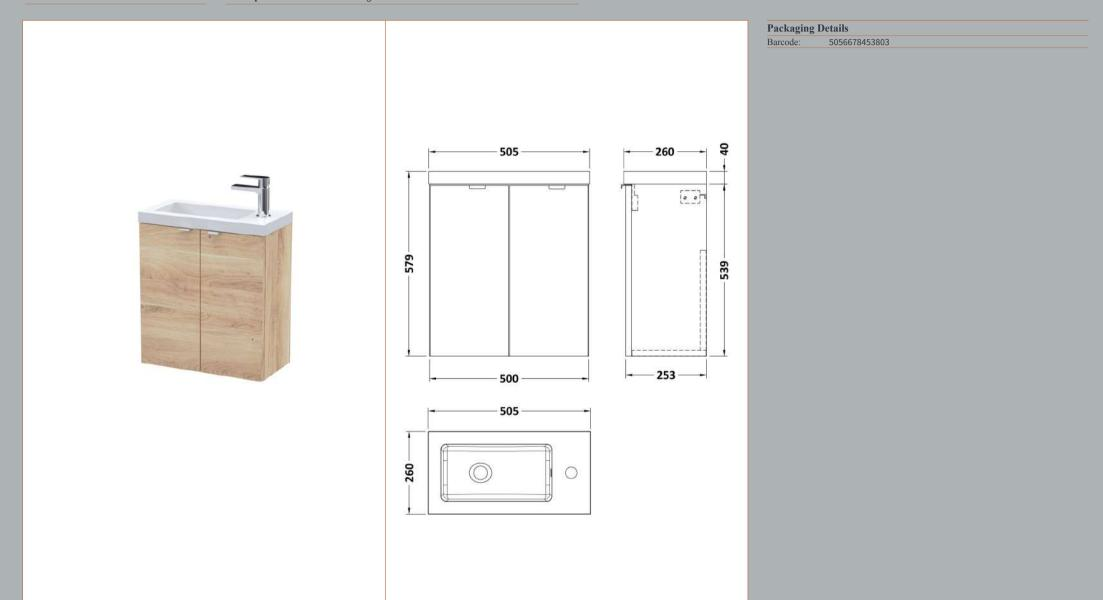
TECHNICAL DATA SHEET





Description: 500 2-Door Wall Hung Unit & Basin

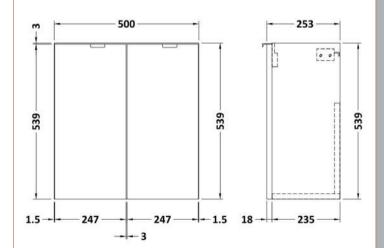


TECHNICAL DATA SHEET

ROXOR

Sales Code: OFF3034





Product Dimensions	
Height (mm):	540
Width (mm):	500
Depth (mm):	283
Nett Weight (kg):	9.5
Packaging Dimensions	
Height (mm):	275
Width (mm):	520
Depth (mm):	275
Gross Weight (kg):	10
Packaging Data	
Box Colour:	Brown Cardboard Box
Box Qty:	1
Label Size:	100 x 50
Label Colour:	White Label
Label Qty:	2
Outer Box Dimensions (If A	(pplicable)
Height (mm):	TT T T T T T T T T
Width (mm):	
Depth (mm):	
Gross Weight (kg):	
Barcode:	5056678436905
Product Details	
Country of Origin:	United Kingdom
Fitting Instruction:	No
CE & UKCA:	N/A
FSC Certified Materials:	Yes
Colour:	Bleached Cuneo Oak
Construction Method:	Cam & Wood Dowel
Construction Type:	Rigid
Cabinet Finish:	MFC Textured Woodgrain
Fascia Finish:	MFC Textured Woodgrain
Cabinet Thickness (mm):	18
Fascia Thickness (mm):	18
Drawer Included:	No
Drawer Type:	Not Applicable
No of Shelves:	0
Hinge Type:	95 Degree Clip-On Soft Close
Hinge Included:	Yes, Supplied
Adjustable Legs:	No, Not Required
Fixings Included:	Yes
Handle Style:	Modern
Waste Shroud:	No
Handle Included:	Yes, Supplied
Handle Type:	Wrapover

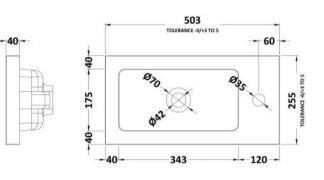
TECHNICAL DATA SHEET

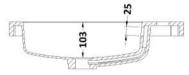
ROXOR

Sales Code: PMB302

Description: 500 Side Tap Basin 1Th (502.5X255x40)







Product Dime	nsions
Height (mm):	255
Width (mm):	503
Depth (mm):	135
Nett Weight (kg)	
Packaging Dir	nensions
Height (mm):	305
Width (mm):	205
Depth (mm):	555
Gross Weight (kg	t): 8
Packaging Da	ta
Box Colour:	Brown Cardboard Box - Printed
Box Qty:	1
Label Size:	100 x 50
Label Colour:	White Label
Label Qty:	2
Outer Box Dir	nensions (If Applicable)
Height (mm):	
Width (mm):	
Depth (mm):	
Gross Weight (kg	s):
Barcode:	5055369063031
Product Detai	ls
Country of Origin	n: China
Fitting Instruction	n: No
Certification: CE	E & UKCA: Yes WRAS: N/A WRAS No: N/A
Product Material	Polymarble
Fixing Supplied:	No
Pans/Bidets:	Trap Style: Not Applicable Includes Seat: Not Applicable
Seats:	Seat Type: Not Applicable Material: Not Applicable
	Function: Not Applicable Hinge Type: Not Applicable
	Hinge Material: Not Applicable
Cisterns:	Operating Type: Not Applicable Fittings: Not Applicable
	Lever Type: Not Applicable
Basins:	Tap Hole: One Taphole Chain Stay Hole: No
	Template: Not Required Waste Type Req: Slotted
	Overflow Inc: Yes Overflow Cover: Yes
	Inner Bowl Depth (mm): 103mm