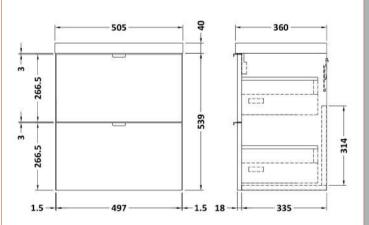
TECHNICAL DATA SHEET

ROXOR

Sales Code: CBI341 Description: 500 2-Drawer Wall Hung Unit & Basin



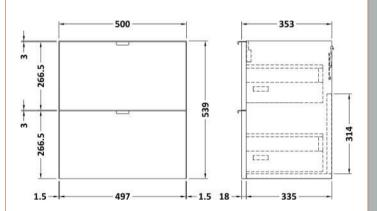


Packaging Details

Barcode: 5056211864943

Sales Code: OFF336 Description: 500 2-Drawer Wall Hung Unit (355mm)





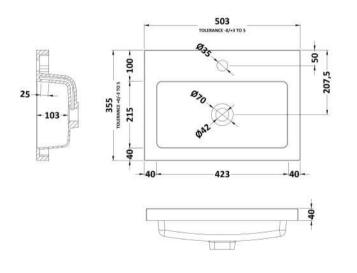
Product Dimensions	
Height (mm):	540
Width (mm):	500
Depth (mm):	353
Nett Weight (kg):	18.5
Packaging Dimensions	
Height (mm):	560
Width (mm):	520
Depth (mm):	375
Gross Weight (kg):	19
Packaging Data	
Box Colour:	Brown Cardboard Box
Box Qty:	1
Label Size:	100 x 50
Label Colour:	White Label
Label Qty:	2
Outer Box Dimensions (If Ap	oplicable)
Height (mm):	
Width (mm):	
Depth (mm):	
Gross Weight (kg):	
Barcode:	5056211864844
Product Details	
Country of Origin:	United Kingdom
Fitting Instruction:	No
CE & UKCA:	N/A
FSC Certified Materials:	Yes
Colour:	Natural Oak
Construction Method:	Cam & Wood Dowel
Construction Type:	Rigid
Cabinet Finish:	MFC Textured Woodgrain
Fascia Finish:	MFC Textured Woodgrain
Cabinet Thickness (mm):	18
Fascia Thickness (mm):	18
Drawer Included:	Yes
Drawer Type:	80mm High Metal Softclose
No of Shelves:	0
Hinge Type:	Not Applicable
Hinge Included:	Not Applicable
Adjustable Legs:	No, Not Required
Fixings Included:	Yes
Handle Style:	Modern
Waste Shroud:	Yes
Handle Included:	Yes, Supplied

Wrapover

Handle Type:

Sales Code: PMB312 Description: 500 Rear Tap Basin 1Th





Product Dime	nsions
Height (mm):	355
Width (mm):	503
Depth (mm):	135
Nett Weight (kg):	
Packaging Din	
Height (mm):	420
Width (mm):	210
Depth (mm):	550
Gross Weight (kg	s): 8.1
Packaging Dat	ta
Box Colour:	Brown Cardboard Box - Printed
Box Qty:	1
Label Size:	100 x 50
Label Colour:	White Label
Label Qty:	2
Outer Box Din	nensions (If Applicable)
Height (mm):	
Width (mm):	
Depth (mm):	
Gross Weight (kg	;):
Barcode:	5055369071975
Product Detail	ls
Country of Origin	n: China
Fitting Instruction	
Certification: CE	& UKCA: Yes WRAS: N/A WRAS No: N/A
Product Material:	Polymarble
Fixing Supplied:	No
1 ixing puppired.	
Pans/Bidets:	Trap Style: Not Applicable Includes Seat: Not Applicable
Seats:	Seat Type: Not Applicable Material: Not Applicable
	Function: Not Applicable Hinge Type: Not Applicable
	Hinge Material: Not Applicable
Cisterns:	Operating Type: Not Applicable Fittings: Not Applicable
Cisterns.	Lever Type: Not Applicable
	Level Type. Not Applicable
Basins:	Tap Hole: One Taphole Chain Stay Hole: No
	Template: Not Required Waste Type Req: Slotted
	Overflow Inc: Yes Overflow Cover: Yes
	Inner Bowl Depth (mm): 103mm
	milet Bont Bepair (mini). 103111111