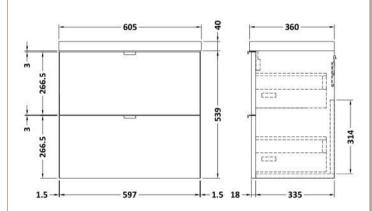
TECHNICAL DATA SHEET

ROXOR

Sales Code: CBI430 Description: 600 Wall Hung 2-Drawer Unit & Basin






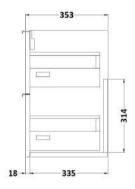
Packaging Details

Barcode: 5056211850335

Sales Code: OFG437 Description: 600 2-Drawer Wall Hung Unit (355mm)







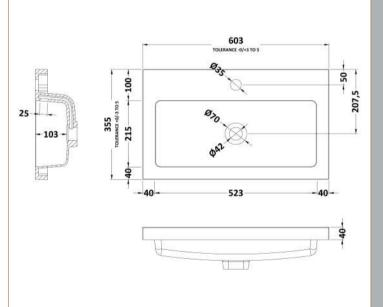
Handle Type:

Product Dimensions	
Height (mm):	540
Width (mm):	600
Depth (mm):	353
Nett Weight (kg):	21
Packaging Dimensions	
Height (mm):	560
Width (mm):	620
Depth (mm):	375
Gross Weight (kg):	21.5
Packaging Data	
Box Colour:	Brown Cardboard Box
Box Qty:	1
Label Size:	100 x 50
Label Colour:	White Label
Label Qty:	2
Outer Box Dimensions (If	Applicable)
Height (mm):	11 /
Width (mm):	
Depth (mm):	
Gross Weight (kg):	
Barcode:	5056211849384
Product Details	
Country of Origin:	China
Fitting Instruction:	No
CE & UKCA:	N/A
FSC Certified Materials:	Yes
Colour:	Gloss Grey Mist
Construction Method:	Cam & Wood Dowel
Construction Type:	Rigid
Cabinet Finish:	MFC Painted Gloss
Fascia Finish:	MFC Painted Gloss
Cabinet Thickness (mm):	16
Fascia Thickness (mm):	18
Drawer Included:	Yes
Drawer Type:	80mm High Metal S/C Inc Galler
No of Shelves:	0
Hinge Type:	Not Applicable
Hinge Included:	Not Applicable
Adjustable Legs:	No, Not Required
Fixings Included:	Yes
Handle Style:	Contemporary
Waste Shroud:	Yes
Handle Included:	Yes, Supplied

Wrapover

Sales Code: PMB313 Description: 600 Rear Tap Basin 1Th





Product Dime	neiane	
Height (mm):	355	
Width (mm):	603	
Depth (mm):	135	
Nett Weight (kg)		
Packaging Dir		
Height (mm):	410	
Width (mm):	200	
Depth (mm):	650	
Gross Weight (kg		
Packaging Da		
Box Colour:	Brown Cardboard Box - Printed	
Box Qty:	1	
Label Size:	100 x 50	
Label Colour:	White Label	
Label Qty:	22	
Outer Box Dir	mensions (If Applicable)	
Height (mm):		
Width (mm):		
Depth (mm):		
Gross Weight (kg	g):	
Barcode:	5055369071982	
Product Detai	ls	
Country of Origin	n: China	
Fitting Instructio	n: No	
Certification: CI	E & UKCA: Yes WRAS: N/A WRAS No: N/A	
Product Material	: Polymarble	
Fixing Supplied:	No	
Pans/Bidets:	Trap Style: Not Applicable Includes Seat: Not Applicable	
Seats:	Seat Type: Not Applicable Material: Not Applicable	
	Function: Not Applicable Hinge Type: Not Applicable	
	Hinge Material: Not Applicable	
	2 we not applicable	
Cisterns:	Operating Type: Not Applicable Fittings: Not Applicable	
Cisterns.	Lever Type: Not Applicable	
	Level Type. Not Applicable	
Basins:	Tap Hole: One Taphole Chain Stay Hole: No	
	Template: Not Required Waste Type Req: Slotted	
	Overflow Inc: Yes Overflow Cover: Yes	
	Inner Bowl Depth (mm): 103mm	
	Timer Bern (timi). 10311111	