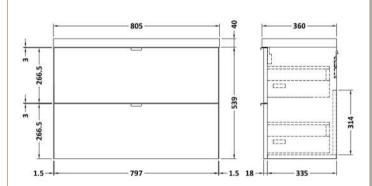
TECHNICAL DATA SHEET

ROXOR

Sales Code: CBI431 Description: 800 Wall Hung 2-Drawer Unit & Basin



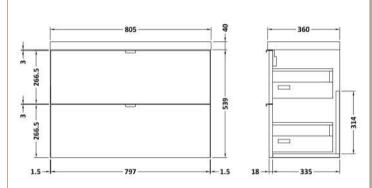


Packaging Details

Barcode: 5056211850342

Sales Code: OFG439 Description: 800 2-Drawer Wall Hung Unit (355mm)





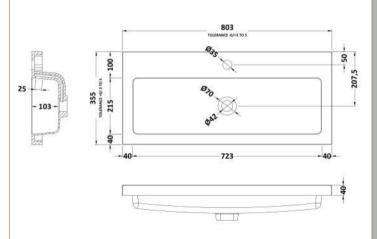
Product Dimensions	
Height (mm):	540
Width (mm):	800
Depth (mm):	353
Nett Weight (kg):	25.5
Packaging Dimensions	
Height (mm):	560
Width (mm):	820
Depth (mm):	375
Gross Weight (kg):	26
Packaging Data	
Box Colour:	Brown Cardboard Box
Box Qty:	1
Label Size:	100 x 50
Label Colour:	White Label
Label Qty:	2
Outer Box Dimensions (If A	pplicable)
Height (mm):	11 /
Width (mm):	
Depth (mm):	
Gross Weight (kg):	
Barcode:	5056211849391
Product Details	
Country of Origin:	China
Fitting Instruction:	No
CE & UKCA:	N/A
FSC Certified Materials:	Yes
Colour:	Gloss Grey Mist
Construction Method:	Cam & Wood Dowel
Construction Type:	Rigid
Cabinet Finish:	MFC Painted Gloss
Fascia Finish:	MFC Painted Gloss
Cabinet Thickness (mm):	16
Fascia Thickness (mm):	18
Drawer Included:	Yes
Drawer Type:	80mm High Metal Softclose
No of Shelves:	0
Hinge Type:	Not Applicable
Hinge Included:	Not Applicable
Adjustable Legs:	No, Not Required
Fixings Included:	Yes
Handle Style:	Contemporary
Waste Shroud:	Yes
Handle Included:	Yes, Supplied

Wrapover

Handle Type:

Sales Code: PMB315 Description: 800 Rear Tap Basin 1Th





D I (D:	•
Product Dime	
Height (mm):	355
Width (mm):	803
Depth (mm):	135
Nett Weight (kg)	
Packaging Dir	mensions
Height (mm):	200
Width (mm):	420
Depth (mm):	855
Gross Weight (kg	
Packaging Da	ta
Box Colour:	Brown Cardboard Box - Printed
Box Qty:	1
Label Size:	100 x 50
Label Colour:	White Label
Label Qty:	2
Outer Box Dir	mensions (If Applicable)
Height (mm):	
Width (mm):	
Depth (mm):	
Gross Weight (kg	g):
Barcode:	5055275828113
Product Detai	ils
Country of Origin	n: China
Fitting Instructio	n: No
Certification: CI	E & UKCA: No WRAS: N/A WRAS No: N/A
Product Material	: Polymarble
Fixing Supplied:	No
I ming pappinea.	
Pans/Bidets:	Trap Style: Not Applicable Includes Seat: Not Applicable
Seats:	Seat Type: Not Applicable Material: Not Applicable
Scats.	Function: Not Applicable Hinge Type: Not Applicable
	Hinge Material: Not Applicable
	Timge Material. Not Applicable
Cisterns: Operating Type: Not Applicable Fittings: Not Appl	
	Lever Type: Not Applicable
Basins:	Tap Hole: One Taphole Chain Stay Hole: No
	Template: Not Required Waste Type Req: Slotted
	Overflow Inc: Yes Overflow Cover: Yes
	Inner Bowl Depth (mm): 103mm