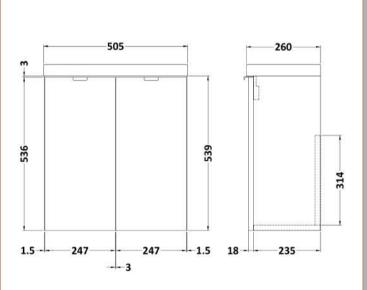
TECHNICAL DATA SHEET

ROXOR

Sales Code: CBI438 Description: 500 2-Door Wall Hung Unit & Basin



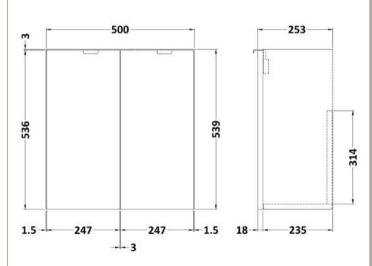


Packaging Details

Barcode: 5056211849025

Sales Code: OFG434 Description: 500 2-Door Wall Hung Unit (255mm)





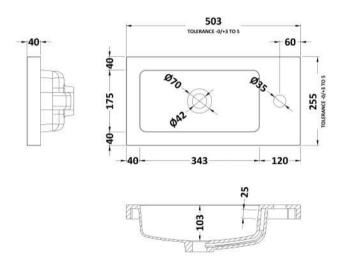
Product Dimensions	
Height (mm):	540
Width (mm):	500
Depth (mm):	253
Nett Weight (kg):	9.5
Packaging Dimensions	
Height (mm):	560
Width (mm):	520
Depth (mm):	275
Gross Weight (kg):	10
Packaging Data	
Box Colour:	Brown Cardboard Box
Box Qty:	1
Label Size:	100 x 50
Label Colour:	White Label
Label Qty:	2
Outer Box Dimensions (If Applicable)	
Height (mm):	
Width (mm):	
Depth (mm):	
Gross Weight (kg):	
Barcode:	5056211848721
Product Details	
Country of Origin:	China
Fitting Instruction:	No
CE & UKCA:	N/A
FSC Certified Materials:	Yes
Colour:	Gloss Grey Mist
Construction Method:	Cam & Wood Dowel
Construction Type:	Rigid
Cabinet Finish:	MFC Painted Gloss
Fascia Finish:	MFC Painted Gloss
Cabinet Thickness (mm):	16
Fascia Thickness (mm):	18
Drawer Included:	No
Drawer Type:	Not Applicable
No of Shelves:	0
Hinge Type:	95 Degree Clip-On Soft Close
Hinge Included:	Yes, Supplied
Adjustable Legs:	No, Not Required
Fixings Included:	Yes
Handle Style:	Contemporary
Waste Shroud:	No
Handle Included:	Yes, Supplied

Wrapover

Handle Type:

Sales Code: PMB302 Description: 500 Side Tap Basin 1Th (502.5X255x40)





Product Dime	nsions	
	255	
Height (mm): Width (mm):		
	503	
Depth (mm):	135	
Nett Weight (kg)		
Packaging Dir		
Height (mm):	305	
Width (mm):	205	
Depth (mm):	555	
Gross Weight (kg	g): 8	
Packaging Da	ta	
Box Colour:	Brown Cardboard Box - Printed	
Box Qty:	1	
Label Size:	100 x 50	
Label Colour:	White Label	
Label Qty:	2	
Outer Box Dir	nensions (If Applicable)	
Height (mm):		
Width (mm):		
Depth (mm):		
Gross Weight (kg	x):	
Barcode:	5055369063031	
Product Detai	ls	
Country of Origin	n: China	
Fitting Instruction		
Certification: CE		
Product Material		
Fixing Supplied:	No	
1 ixing Supplied.		
Pans/Bidets:	Trap Style: Not Applicable Includes Seat: Not Applicable	
Seats:	Seat Type: Not Applicable Material: Not Applicable	
	Function: Not Applicable Hinge Type: Not Applicable	
	Hinge Material: Not Applicable	
	The state of the s	
Ciatanna	Operating Type: Not Applicable Fittings: Not Applicable	
Cisterns:		
	Lever Type: Not Applicable	
Basins:	Tap Hole: One Taphole Chain Stay Hole: No	
	Template: Not Required Waste Type Req: Slotted	
	Overflow Inc: Yes Overflow Cover: Yes	
	Inner Bowl Depth (mm): 103mm	
	1 (/ 2000000	