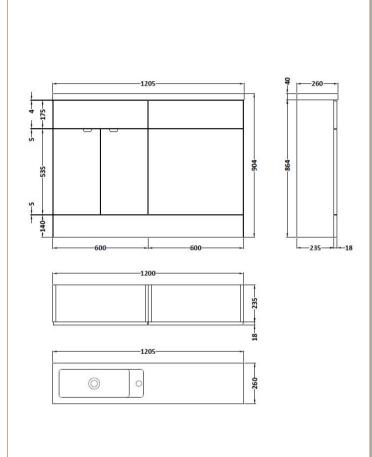
TECHNICAL DATA SHEET

ROXOR

Sales Code: CBI508 Description: 1200mm Combination - Compact Option 1



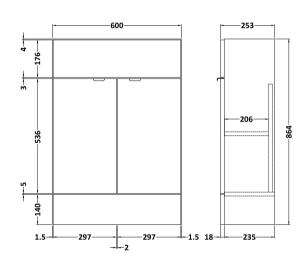


Packaging Details

Barcode: 5055275887660

Sales Code: OFF507 Description: 600 Vanity Unit (255mm Deep)

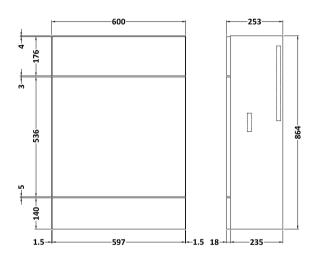




| Product Dimensions | |
|----------------------------|------------------------------|
| Height (mm): | 864 |
| Width (mm): | 600 |
| Depth (mm): | 255 |
| Nett Weight (kg): | 17 |
| Packaging Dimensions | |
| Height (mm): | 290 |
| Width (mm): | 625 |
| Depth (mm): | 875 |
| Gross Weight (kg): | 17.5 |
| Packaging Data | |
| Box Colour: | Brown Cardboard Box |
| Box Qty: | 1 |
| Label Size: | 100 x 50 |
| Label Colour: | White Label |
| Label Qty: | 2 |
| Outer Box Dimensions (If A | |
| Height (mm): | ippiicuoic) |
| Width (mm): | |
| Depth (mm): | |
| Gross Weight (kg): | |
| Barcode: | 5055275820148 |
| Product Details | 0000210020110 |
| Country of Origin: | United Kingdom |
| Fitting Instruction: | No |
| CE Certification: | N/A |
| FSC Certified Materials: | Yes |
| Colour: | Brown Grey Avola |
| Construction Method: | Cam & Wood Dowel |
| Construction Type: | Rigid |
| Cabinet Finish: | MFC Textured Woodgrain |
| Fascia Finish: | MFC Textured Woodgrain |
| Cabinet Thickness (mm): | 18 |
| Fascia Thickness (mm): | 18 |
| Drawer Included: | No |
| Drawer Type: | Not Applicable |
| No of Shelves: | 1 |
| Hinge Type: | 95 Degree Clip-On Soft Close |
| Hinge Included: | Yes |
| Adjustable Legs: | No |
| Fixings Included: | Yes |
| Handle Style: | Contemporary |
| Waste Shroud: | No |
| Handle Included: | Yes |
| Handle Type: | Wrapover |
| | |

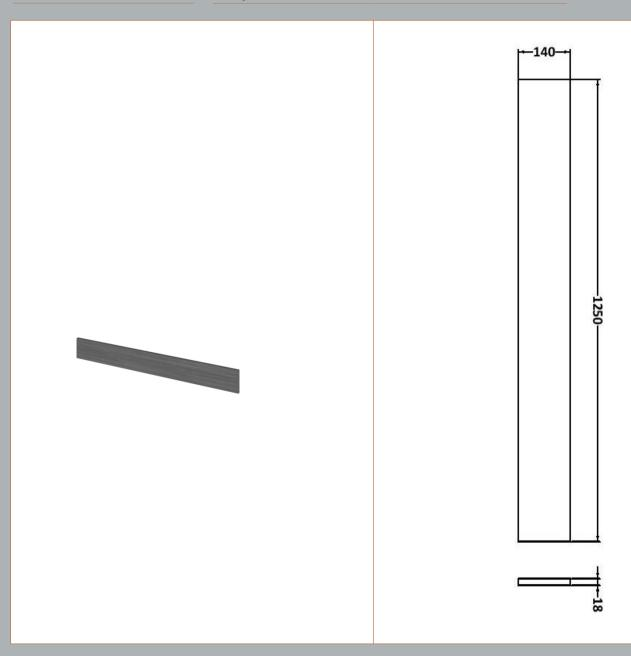
Sales Code: OFF547 Description: 600 Wc Unit (255mm Deep)





| 864 | |
|--|--|
| 600 | |
| 255 | |
| 14 | |
| | |
| 290 | |
| 625 | |
| 875 | |
| 14.5 | |
| | |
| Brown Cardboard Box | |
| | |
| 100 x 50 | |
| White Label | |
| 2 | |
| | |
| Аррисавіе) | |
| | |
| | |
| | |
| E0EE27E020040 | |
| 3033213620043 | |
| United Kingdom | |
| | |
| | |
| | |
| N/A | |
| N/A Yes | |
| N/A Yes Brown Grey Avola | |
| N/A Yes Brown Grey Avola Cam & Wood Dowel | |
| N/A Yes Brown Grey Avola Cam & Wood Dowel Rigid | |
| N/A Yes Brown Grey Avola Cam & Wood Dowel Rigid MFC Textured Woodgrain | |
| N/A Yes Brown Grey Avola Cam & Wood Dowel Rigid MFC Textured Woodgrain MFC Textured Woodgrain | |
| N/A Yes Brown Grey Avola Cam & Wood Dowel Rigid MFC Textured Woodgrain MFC Textured Woodgrain | |
| N/A Yes Brown Grey Avola Cam & Wood Dowel Rigid MFC Textured Woodgrain MFC Textured Woodgrain 18 | |
| N/A Yes Brown Grey Avola Cam & Wood Dowel Rigid MFC Textured Woodgrain MFC Textured Woodgrain 18 18 No | |
| N/A Yes Brown Grey Avola Cam & Wood Dowel Rigid MFC Textured Woodgrain MFC Textured Woodgrain 18 18 No Not Applicable | |
| N/A Yes Brown Grey Avola Cam & Wood Dowel Rigid MFC Textured Woodgrain MFC Textured Woodgrain 18 18 No Not Applicable 0 | |
| N/A Yes Brown Grey Avola Cam & Wood Dowel Rigid MFC Textured Woodgrain MFC Textured Woodgrain 18 18 No Not Applicable 0 Not Applicable | |
| N/A Yes Brown Grey Avola Cam & Wood Dowel Rigid MFC Textured Woodgrain MFC Textured Woodgrain 18 18 No Not Applicable 0 Not Applicable No | |
| N/A Yes Brown Grey Avola Cam & Wood Dowel Rigid MFC Textured Woodgrain MFC Textured Woodgrain 18 18 No Not Applicable 0 Not Applicable No | |
| N/A Yes Brown Grey Avola Cam & Wood Dowel Rigid MFC Textured Woodgrain MFC Textured Woodgrain 18 18 No Not Applicable 0 Not Applicable No Not Applicable No Not Applicable No Not Applicable No Not Applicable | |
| N/A Yes Brown Grey Avola Cam & Wood Dowel Rigid MFC Textured Woodgrain MFC Textured Woodgrain 18 18 No Not Applicable 0 Not Applicable No Not Applicable No Not Applicable No Not Applicable | |
| N/A Yes Brown Grey Avola Cam & Wood Dowel Rigid MFC Textured Woodgrain MFC Textured Woodgrain 18 18 No Not Applicable 0 Not Applicable No Yes Not Applicable No | |
| N/A Yes Brown Grey Avola Cam & Wood Dowel Rigid MFC Textured Woodgrain MFC Textured Woodgrain 18 18 No Not Applicable 0 Not Applicable No Not Applicable No Not Applicable No Not Applicable | |
| | 600 255 14 290 625 875 14.5 Brown Cardboard Box 1 100 x 50 White Label |

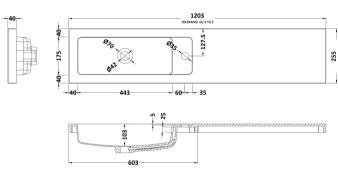
Sales Code: OFF591 Description: 1.25M Continuous Plinth (1250X140x18mm)



| Product Dimensions | |
|-----------------------------|---|
| Height (mm): | 1250 |
| Width (mm): | 145 |
| Depth (mm): | 18 |
| Nett Weight (kg): | 2 |
| Packaging Dimensions | |
| Height (mm): | 20 |
| Width (mm): | 150 |
| Depth (mm): | 1260 |
| Gross Weight (kg): | 2 |
| Packaging Data | |
| Box Colour: | Brown Cardboard Box |
| Box Qty: | 1 |
| Label Size: | 100 x 50 |
| Label Colour: | White Label |
| Label Qty: | 2 |
| Outer Box Dimensions (If A) | oplicable) |
| Height (mm): | · • · · · · · · · · · · · · · · · · · · |
| Width (mm): | |
| Depth (mm): | |
| Gross Weight (kg): | |
| Barcode: | 5055275828380 |
| Product Details | |
| Country of Origin: | United Kingdom |
| Fitting Instruction: | No |
| CE Certification: | N/A |
| FSC Certified Materials: | Yes |
| Colour: | Brown Grey Avola |
| Construction Method: | Not Applicable |
| Construction Type: | Flat-Pack |
| Cabinet Finish: | MFC Textured Woodgrain |
| Fascia Finish: | MFC Textured Woodgrain |
| Cabinet Thickness (mm): | |
| Fascia Thickness (mm): | 18 |
| Drawer Included: | Not Applicable |
| Drawer Type: | Not Applicable |
| No of Shelves: | Not Applicable |
| Hinge Type: | Not Applicable |
| Hinge Included: | Not Applicable |
| Adjustable Legs: | No |
| Fixings Included: | No |
| Handle Style: | Not Applicable |
| Waste Shroud: | Not Applicable |
| Handle Included: | Not Applicable |
| Handle Type: | Not Applicable |
| | |

Sales Code: PMB404 Description: 1200 Straight Polymarble Basin





| Product Dime | nsions |
|------------------------------|--|
| Height (mm): | 135 |
| Width (mm): | 1203 |
| Depth (mm): | 255 |
| Nett Weight (kg): | |
| Packaging Din | |
| | |
| Height (mm): Width (mm): | 190 320 |
| Depth (mm): | 1260 |
| Gross Weight (kg | |
| | |
| Packaging Dat | |
| Box Colour: | Brown Cardboard Box - Printed |
| Box Qty: | 1 |
| Label Size: Label Colour: | 100 x 50 |
| | White Label |
| Label Qty: | |
| | nensions (If Applicable) |
| Height (mm): | |
| Width (mm): | |
| Depth (mm): | ` |
| Gross Weight (kg | |
| Barcode: | 5055275812440 |
| Product Detail | ** |
| Country of Origin | |
| Fitting Instruction | |
| Certification: | CE: No WRAS: N/A WRAS No: N/A |
| Product Material: | Polymarble |
| Fixing Supplied: | No |
| | |
| Pans/Bidets: | Trap Style: Not Applicable Includes Seat: Not Applicable |
| Seats: | Seat Type: Not Applicable Material: Not Applicable |
| | Function: Not Applicable Hinge Type: Not Applicable |
| | Hinge Material: Not Applicable |
| | |
| Cisterns: | Operating Type: Not Applicable Fittings: Not Applicable |
| Cisterns: | |
| | Lever Type: Not Applicable |
| Basins: | Tap Hole: One Taphole Chain Stay Hole: No |
| | Template: Not Required Waste Type Req: Slotted |
| | Overflow Inc: Yes Overflow Cover: Yes |
| | Inner Bowl Depth (mm): 103mm |
| | miler Down Deptit (min). 10311111 |