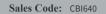
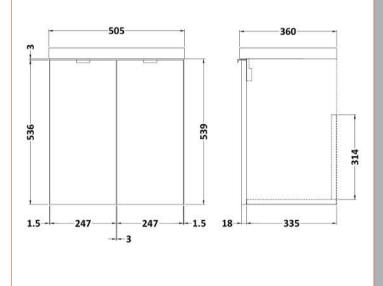
## TECHNICAL DATA SHEET





**Description:** 500 2-Door Wall Hung Unit & Basin





Packaging Details
Barcode: 5056211849124

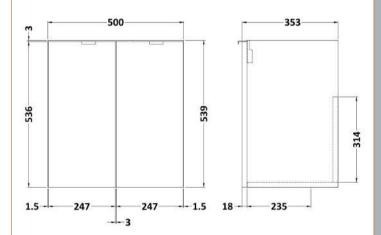
## TECHNICAL DATA SHEET

ROXOR

Sales Code: OFF635

**Description:** 500 2-Door Wall Hung Unit (355mm)





Product Dimensions	
Height (mm):	540
Width (mm):	500
Depth (mm):	353
Nett Weight (kg):	11.5
Packaging Dimensions	
Height (mm):	560
Width (mm):	520
Depth (mm):	375
Gross Weight (kg):	12
Packaging Data	
Box Colour:	Brown Cardboard Box
Box Qty:	1
Label Size:	 100 x 50
Label Colour:	White Label
Label Qty:	2
Outer Box Dimensions (If A	Applicable)
Height (mm):	-F.E
Width (mm):	
Depth (mm):	
Gross Weight (kg):	
Barcode:	5056211848820
Product Details	
Country of Origin:	United Kingdom
Fitting Instruction:	No
CE & UKCA:	N/A
FSC Certified Materials:	Yes
Colour:	Black Woodgrain
Construction Method:	Cam & Wood Dowel
Construction Type:	Rigid
Cabinet Finish:	MFC Textured Woodgrain
Fascia Finish:	MFC Textured Woodgrain
Cabinet Thickness (mm):	18
Fascia Thickness (mm):	18
Drawer Included:	No
Drawer Type:	Not Applicable
No of Shelves:	0
Hinge Type:	95 Degree Clip-On Soft Close
Hinge Included:	Yes, Supplied
Adjustable Legs:	No, Not Required
Fixings Included:	Yes
Handle Style:	Modern
Waste Shroud:	No
Handle Included:	Yes, Supplied
Handle Type:	Wrapover

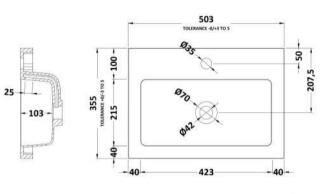
## TECHNICAL DATA SHEET

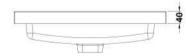
ROXOR

Sales Code: PMB312

**Description:** 500 Rear Tap Basin 1Th







Product Dime			
Height (mm):	355		
Width (mm):	503		
Depth (mm):	135		
Nett Weight (kg):			
Packaging Din	nensions		
Height (mm):	420		
Width (mm):	210		
Depth (mm):	550		
Gross Weight (kg			
Packaging Dat			
Box Colour:	Brown Cardboard Box - Printed		
Box Qty:	1		
Label Size:	100 x 50		
Label Colour:	White Label		
Label Qty:	2		
	nensions (If Applicable)		
Height (mm):			
Width (mm):			
Depth (mm):			
Gross Weight (kg			
Barcode:	5055369071975		
Product Detai	S		
Country of Origin			
Fitting Instruction			
Certification: CE			
Product Material:	Polymarble		
Fixing Supplied:	No		
Pans/Bidets:	Trap Style: Not Applicable Includes Seat: Not Applicable		
Seats:	Seat Type: Not Applicable Material: Not Applicable		
	Function: Not Applicable Hinge Type: Not Applicable		
	Hinge Material: Not Applicable		
0.1	On and in The Matthewitz the Training to the		
Cisterns:	Operating Type: Not Applicable Fittings: Not Applicable		
	Lever Type: Not Applicable		
Basins:	Tap Hole: One Taphole Chain Stay Hole: No		
	Template: Not Required Waste Type Req: Slotted		
	Overflow Inc: Yes Overflow Cover: Yes		
	0 verilow cover. 165		