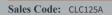
TECHNICAL DATA SHEET





Description: 600 F/S 2-Door Unit & Basin 1Th



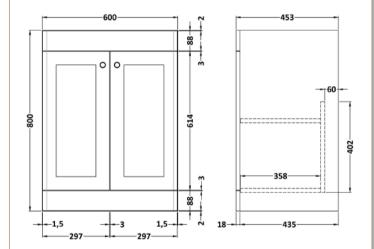
TECHNICAL DATA SHEET

ROXOR

Sales Code: CLA125

Description: 600 F/S 2-Door Unit (800X600x453)





Product Dimensions			
Height (mm):	800		
Width (mm):	600		
Depth (mm):	453		
Nett Weight (kg):	25.3		
Packaging Dimensions			
Height (mm):	835		
Width (mm):	625		
Depth (mm):	480		
Gross Weight (kg):	25.8		
Packaging Data			
Box Colour:	Brown Cardboard Box		
Box Qty:	0		
Label Size:	0 x 0		
Label Colour:	White Label		
Label Oty:	0		
Outer Box Dimensions (If A	Annlicable)		
Height (mm):	sppicable)		
Width (mm):			
Depth (mm):			
Gross Weight (kg):			
Barcode:	5056462643144		
Product Details	5050402043144		
	C hite		
Country of Origin:	China		
Fitting Instruction: CE & UKCA:	Yes N/A		
FSC Certified Materials:	·		
Colour:	Yes		
Construction Method:	Satin White Cam & Wood Dowel		
Construction Type:	Rigid		
Cabinet Finish:	MFC Painted Matt		
Fascia Finish:	Mdf Painted Matt		
Cabinet Thickness (mm):	18		
Fascia Thickness (mm):	18		
Drawer Included:	No		
Drawer Type:	Not Applicable		
No of Shelves:	1		
Hinge Type:	95 Degree Clip-On Soft Close		
Hinge Included:	Yes, Supplied		
Adjustable Legs:	No, Not Required		
Fixings Included:	Yes		
Handle Style:	Traditional		
Waste Shroud:	Not Applicable		
Handle Included:	Yes, Supplied		
Handle Type:	Knob		

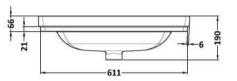
TECHNICAL DATA SHEET

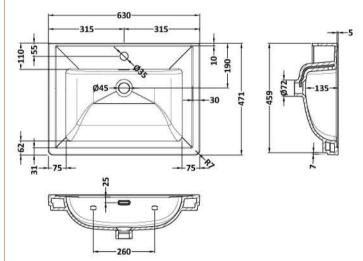
ROXOR

Sales Code: CBM503

Description: 600 Classic Basin (640X472x185) 1Th







Product Dime	nsions				
Height (mm):	0				
Width (mm):	0				
Depth (mm):	0				
Nett Weight (kg):	1	7			
Packaging Din	nensions				
Height (mm):	4	90			
Width (mm):	6	50			
Depth (mm):	2	20			
Gross Weight (kg): 1	7.3			
Packaging Dat	a				
Box Colour:	B	rown Ca	rdboard Box - Printed		
Box Qty:	0				
Label Size:	0	x 0			
Label Colour:	V	Vhite Lab	pel		
Label Qty:	0				
Outer Box Din	nensions (If Applic	able)			
Height (mm):					
Width (mm):					
Depth (mm):					
Gross Weight (kg	:):				
Barcode:	5	0564626	43656		
Product Detail	s				
Country of Origin	n: U	td.Arab.	Emir.		
Fitting Instruction	1: N	lo			
Certification: CE	& UKCA: No W	RAS: N	/A WRAS No: N/A		
Product Material:	F	ireclay			
Fixing Supplied:	Ν	lo			
Pans/Bidets:	Trap Style: N/A		Includes Seat: Not Applicable		
Seats:	Seat Type: N/A		Material: Not Applicable		
	Function: Not Appl	icable	Hinge Type: Not Applicable		
	Hinge Material: Not Applicable				
Cisterns:	Operating Type: Not Applicable Fittings: Not Applicable				
Cisterns.	Lever Type: Not Applicable				
	Level Type. NotApp	Jileabie			
Basins:	Tap Hole: One Taph	ole	Chain Stay Hole: No		
	Template: Not Requi		Waste Type Reg: Slotted		
	Overflow Inc: Yes		Overflow Cover: Yes		
	Inner Bowl Depth (m				