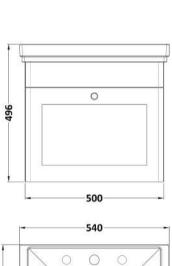
TECHNICAL DATA SHEET

ROXOR

Sales Code: CLC1491B Description: 500 W/H 1-Drawer Unit & Basin 3Th







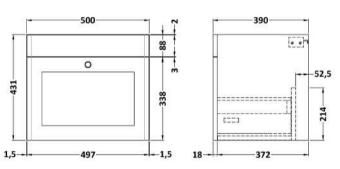
390



Barcode: 5056462688213

Sales Code: CLA1491 Description: 500 W/H 1-Drawer Unit (431X500x390)





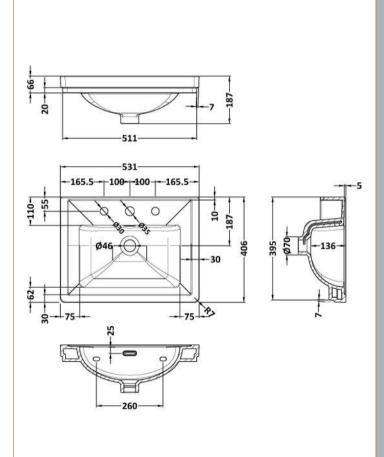
Product Dimensions			
Height (mm):	431		
Width (mm):	500		
Depth (mm):	390		
Nett Weight (kg):	15.2		
Packaging Dimensions			
Height (mm):	465		
Width (mm):	525		
Depth (mm):	415		
Gross Weight (kg):	15.7		
Packaging Data			
Box Colour:	Brown Cardboard Box		
Box Qty:	0		
Label Size:	0 x 0		
Label Colour:	White Label		
Label Qty:	0		
Outer Box Dimensions (If	Applicable)		
Height (mm):			
Width (mm):			
Depth (mm):			
Gross Weight (kg):			
Barcode:	5056462643250		
Product Details			
Country of Origin:	China		
Fitting Instruction:	Yes		
CE & UKCA:	N/A		
FSC Certified Materials:	Yes		
Colour:	Satin Anthracite		
Construction Method:	Cam & Wood Dowel		
Construction Type:	Rigid		
Cabinet Finish:	MFC Painted Matt		
Fascia Finish:	Mdf Painted Matt		
Cabinet Thickness (mm):	18		
Fascia Thickness (mm):	18		
Drawer Included:	Yes		
Drawer Type:	80mm High Metal S/C Inc Galler		
No of Shelves:	Not Applicable		
Hinge Type:	Not Applicable		
Hinge Included:	Not Applicable		
Adjustable Legs:	No, Not Required		
Fixings Included:	Yes		
Handle Style:	Traditional		
Waste Shroud:	Yes		
Handle Included:	Yes, Supplied		

Knob

Handle Type:

Sales Code: CBM532 Description: 500 Classic Basin (540X410x185) 3Th





Product Dime	nsions			
leight (mm):		0		
Vidth (mm):		0		
Depth (mm):		0		
lett Weight (kg)	:	12.7		
ackaging Dir	nensions			
leight (mm):		430		
Vidth (mm):		550		
epth (mm):		220		
Gross Weight (kg	g):	13		
ackaging Da	ta			
ox Colour:		Brown Card	dboard Box - Printed	
Box Qty:		0		
abel Size:		0 x 0		
abel Colour:		White Labe	l	
abel Qty:		0		
Duter Box Dir	nensions (If App	licable)		
leight (mm):				
Vidth (mm):				
Depth (mm):				
Bross Weight (kg	g):			
Barcode:		5056462643	3649	
Product Detai				
Country of Origin	n:	Utd.Arab.Er	mir.	
itting Instruction		No		
Certification: CE	E & UKCA: No	WRAS: N/A	WRAS No: N/A	
roduct Material	:	Fireclay		
ixing Supplied:		No		
Pans/Bidets:	Trap Style: N/A		Includes Seat: Not Applicable	
Seats:	Seat Type: N/A		Material: Not Applicable	
Function: Not Ap		plicable	Hinge Type: Not Applicable	
	Hinge Material: No	ot Applicable	2	
Cisterns:	Operating Type: Not Applicable Fittings: Not Applicable			
015001115.	Lever Type: Not Applicable Lever Type: Not Applicable			
	Level Type. Noth	ppticubic		
Basins: Tap Hole: Three T		apholes	Chain Stay Hole: No	
	Template: Not Rec		Waste Type Req: Slotted	
	Overflow Inc: Yes	12.1.00	Overflow Cover: Yes	
	Inner Bowl Depth (mm): 126 ~		
	inner bowr bepur (11111). 130 111		