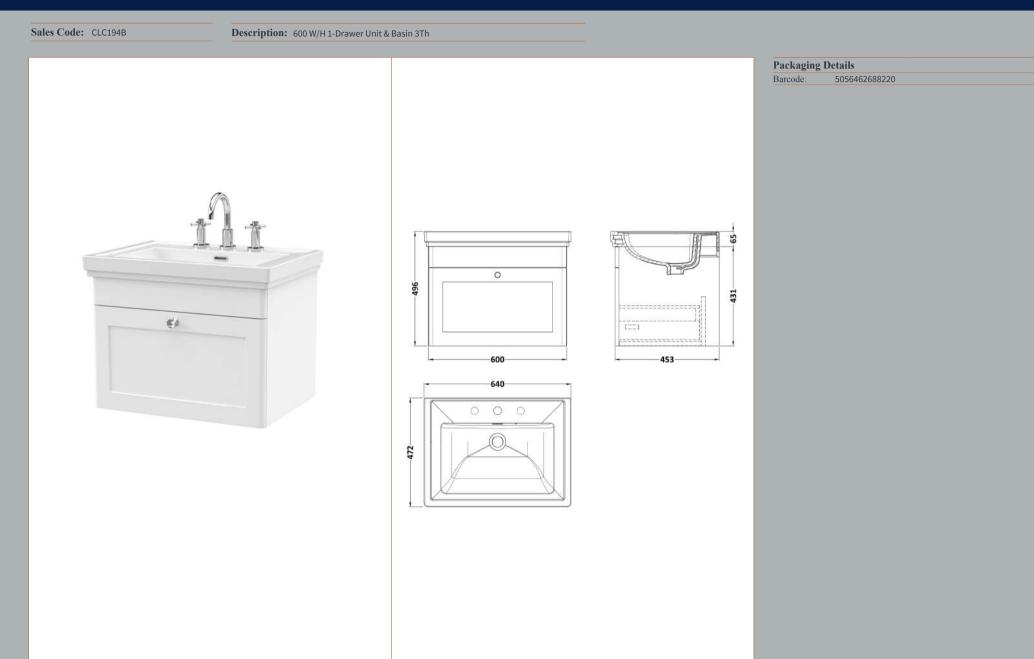
TECHNICAL DATA SHEET





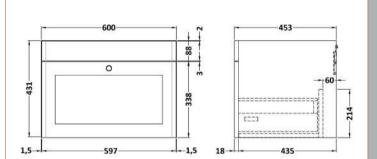
TECHNICAL DATA SHEET

ROXOR

Sales Code: CLA194

Description: 600 W/H 1-Drawer Unit (431X600x453)





Product Dimensions	
Height (mm):	431
Width (mm):	600
Depth (mm):	453
Nett Weight (kg):	19
Packaging Dimensions	
Height (mm):	465
Width (mm):	625
Depth (mm):	480
Gross Weight (kg):	19.5
Packaging Data	
Box Colour:	Brown Cardboard Box
Box Qty:	0
Label Size:	0 x 0
Label Colour:	White Label
Label Qty:	0
Outer Box Dimensions (If A	(pplicable)
Height (mm):	
Width (mm):	
Depth (mm):	
Gross Weight (kg):	
Barcode:	5056462643267
Product Details	
Country of Origin:	China
Fitting Instruction:	Yes
CE & UKCA:	N/A
FSC Certified Materials:	Yes
Colour:	Satin White
Construction Method:	Cam & Wood Dowel
Construction Type:	Rigid
Cabinet Finish:	MFC Painted Matt
Fascia Finish:	Mdf Painted Matt
Cabinet Thickness (mm):	18
Fascia Thickness (mm):	18
Drawer Included:	Yes
Drawer Type:	80mm High Metal S/C Inc Galler
No of Shelves:	Not Applicable
Hinge Type:	Not Applicable
Hinge Included:	Not Applicable
Adjustable Legs:	No, Not Required
Fixings Included:	Yes
Handle Style:	Traditional
Waste Shroud:	Yes
Handle Included:	Yes, Supplied
Handle Type:	Knob

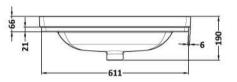
TECHNICAL DATA SHEET

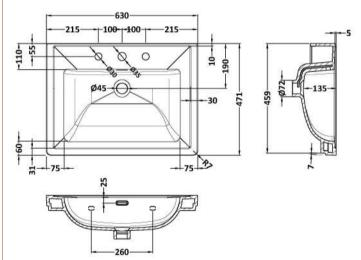
ROXOR

Sales Code: CBM533

Description: 600 Classic Basin (640X472x185) 3Th







Product Dime	isions		
Height (mm):	0		
Width (mm):	0		
Depth (mm):	0		
Nett Weight (kg):	17		
Packaging Din	nensions		
Height (mm):	490		
Width (mm):	650		
Depth (mm):	220		
Gross Weight (kg): 17.3		
Packaging Dat	a		
Box Colour:	Brown Cardboard Box - Printed		
Box Qty:	0		
Label Size:	0 x 0		
Label Colour:	White Label		
Label Qty:	0		
Outer Box Din	nensions (If Applicable)		
Height (mm):			
Width (mm):			
Depth (mm):			
Gross Weight (kg):		
Barcode:	5056462643663		
Product Detail	S		
Country of Origir	u: Utd.Arab.Emir.		
Fitting Instruction	n: No		
Certification: CE	& UKCA: No WRAS: N/A WRAS No: N/A		
Product Material:	Fireclay		
Fixing Supplied:	No		
Pans/Bidets:	Trap Style: N/A Includes Seat: Not Applicable		
Seats:	Seat Type: N/A Material: Not Applicable		
	Function: Not Applicable Hinge Type: Not Applicable		
	Hinge Material: Not Applicable		
Cisterns:	Operating Type: Not Applicable Fittings: Not Applicable		
Cisterns.	Lever Type: Not Applicable		
Basins:	Tap Hole: Three Tapholes Chain Stay Hole: No		
	Template: Not Required Waste Type Reg: Slotted		
	Overflow Inc: Yes Overflow Cover: Yes		