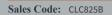
## TECHNICAL DATA SHEET





**Description:** 600 F/S 2-Door Unit & Basin 3Th



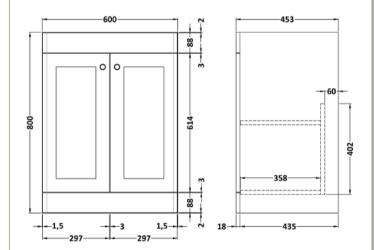
## TECHNICAL DATA SHEET

ROXOR

Sales Code: CLA825

**Description:** 600 F/S 2-Door Unit (800X600x453)





Product Dimensions	
Height (mm):	800
Width (mm):	600
Depth (mm):	453
Nett Weight (kg):	25.3
Packaging Dimensions	
Height (mm):	835
Width (mm):	625
Depth (mm):	480
Gross Weight (kg):	25.8
Packaging Data	
Box Colour:	Brown Cardboard Box
Box Qty:	0
Label Size:	0 x 0
Label Colour:	White Label
Label Qty:	0
Outer Box Dimensions (If A	Applicable)
Height (mm):	FT
Width (mm):	
Depth (mm):	
Gross Weight (kg):	
Barcode:	5056462643168
Product Details	
Country of Origin:	China
Fitting Instruction:	Yes
CE & UKCA:	N/A
FSC Certified Materials:	Yes
Colour:	Satin Green
Construction Method:	Cam & Wood Dowel
Construction Type:	Rigid
Cabinet Finish:	MFC Painted Matt
Fascia Finish:	Mdf Painted Matt
Cabinet Thickness (mm):	18
Fascia Thickness (mm):	18
Drawer Included:	No
Drawer Type:	Not Applicable
No of Shelves:	1
Hinge Type:	95 Degree Clip-On Soft Close
Hinge Included:	Yes, Supplied
Adjustable Legs:	No, Not Required
Fixings Included:	Yes
Handle Style:	Traditional
Waste Shroud:	Not Applicable
Handle Included:	Yes, Supplied
Handle Type:	Knob

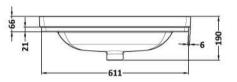
## TECHNICAL DATA SHEET

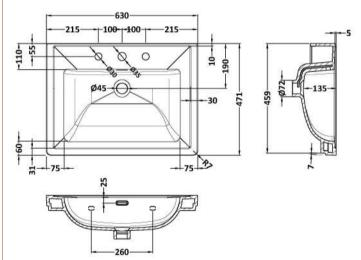
ROXOR

Sales Code: CBM533

**Description:** 600 Classic Basin (640X472x185) 3Th







Product Dime	isions	
Height (mm):	0	
Width (mm):	0	
Depth (mm):	0	
Nett Weight (kg):	17	
Packaging Din	nensions	
Height (mm):	490	
Width (mm):	650	
Depth (mm):	220	
Gross Weight (kg	): 17.3	
Packaging Dat	a	
Box Colour:	Brown Cardboard Box - Printed	
Box Qty:	0	
Label Size:	0 x 0	
Label Colour:	White Label	
Label Qty:	0	
Outer Box Din	nensions (If Applicable)	
Height (mm):		
Width (mm):		
Depth (mm):		
Gross Weight (kg	):	
Barcode:	5056462643663	
Product Detail	S	
Country of Origir	u: Utd.Arab.Emir.	
Fitting Instruction	n: No	
Certification: CE	& UKCA: No WRAS: N/A WRAS No: N/A	
Product Material:	Fireclay	
Fixing Supplied:	No	
Pans/Bidets:	Trap Style: N/A Includes Seat: Not Applicable	
Seats:	Seat Type: N/A Material: Not Applicable	
	Function: Not Applicable Hinge Type: Not Applicable	
	Hinge Material: Not Applicable	
Cisterns:	Operating Type: Not Applicable Fittings: Not Applicable	
Cisterns.	Lever Type: Not Applicable	
Basins:	Tap Hole: Three Tapholes Chain Stay Hole: No	
	Template: Not Required Waste Type Reg: Slotted	
	Overflow Inc: Yes Overflow Cover: Yes	