## TECHNICAL DATA SHEET

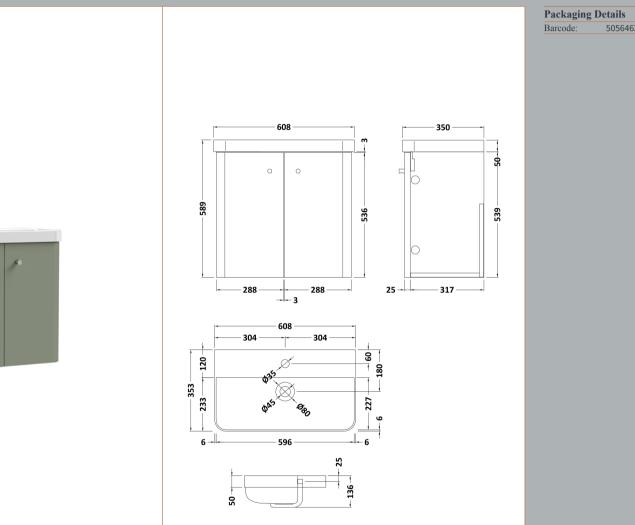
U.

P



Sales Code: COR805

**Description:** 600 W/H 2-Door Unit & Basin



ckaging Details code: 5056462658407

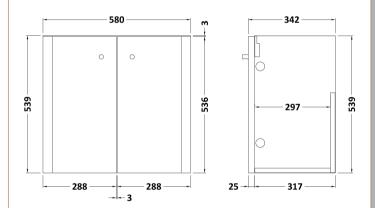
## TECHNICAL DATA SHEET

ROXOR

Sales Code: RC0854

Description: 600 Wall Hung 2-Door Unit

in the second second



Product Dimensions	
Height (mm):	539
Width (mm):	579
Depth (mm):	342
Nett Weight (kg):	17.5
Packaging Dimensions	
Height (mm):	560
Width (mm):	600
Depth (mm):	340
Gross Weight (kg):	18
Packaging Data	
Box Colour:	Brown Cardboard Box - Printed
Box Qty:	1
Label Size:	100 x 50
Label Colour:	Not Applicable
Label Qty:	0
Outer Box Dimensions (If A	Applicable)
Height (mm):	
Width (mm):	
Depth (mm):	
Gross Weight (kg):	
Barcode:	5056462618524
Product Details	
Country of Origin:	China
Fitting Instruction:	No
CE & UKCA:	N/A
FSC Certified Materials:	Yes
Colour:	Satin Green
Construction Method:	Cam & Wood Dowel
Construction Type:	Rigid
Cabinet Finish:	MFC Painted Matt
Fascia Finish:	Mdf Painted Matt
Cabinet Thickness (mm):	16
Fascia Thickness (mm):	25
Drawer Included:	No
Drawer Type:	Not Applicable
No of Shelves:	0
Hinge Type:	95 Degree Clip-On Soft Close
Hinge Included:	Yes
Adjustable Legs:	No
Fixings Included:	Yes
Handle Style:	Modern
Waste Shroud:	No
Handle Included:	Yes
Handle Type:	Knob

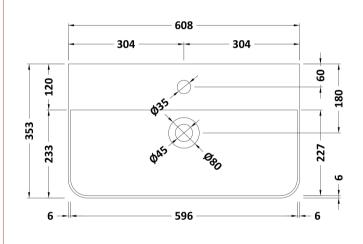
## TECHNICAL DATA SHEET

ROXOR

Sales Code: RC004

**Description:** 600 Thin Edge Basin 1Th (Radius Corners)







Product Dime	nsions		
Height (mm):	135		
Width (mm):	605		
Depth (mm):	355		
Nett Weight (kg)	10.5		
Packaging Dir	nensions		
Height (mm):	415		
Width (mm):	640		
Depth (mm):	210		
Gross Weight (kg	i): 11		
Packaging Dat	ta		
Box Colour:	Brown Cardboard Box - Printed		
Box Qty:	1		
Label Size:	130 x 95		
Label Colour:	Not Applicable		
Label Qty:	0		
Outer Box Dir	nensions (If Applicable)		
Height (mm):			
Width (mm):			
Depth (mm):			
Gross Weight (kg	():		
Barcode:	5056211853404		
Product Detai	ls		
Country of Origin	n: China		
Fitting Instruction	1: No		
Certification: CE			
Product Material:	Vitreous China		
Fixing Supplied:	No		
Pans/Bidets:	Trap Style: Not Applicable Includes Seat: Not Applicable		
Seats:	Seat Type: Not Applicable Material: Not Applicable		
Seats:	Seat Type: Not Applicable Material: Not Applicable   Function: Not Applicable Hinge Type: Not Applicable		
	Hinge Material: Not Applicable		
	Thige Material. Not Applicable		
Cisterns:	Operating Type: Not Applicable Fittings: Not Applicable		
Cisteriis.	Lever Type: Not Applicable		
Basins:	Tap Hole: One Taphole Chain Stay Hole: No		
	Template: Not Required Waste Type Req: Slotted		
	Overflow Inc: Yes Overflow Cover: Yes		