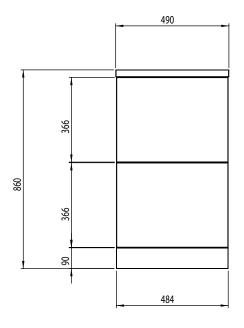
Technical Data Sheet

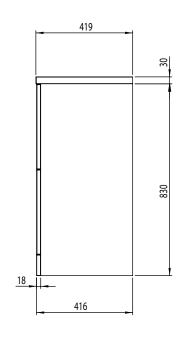
CADENCE 500mm Floor Mounted Unit

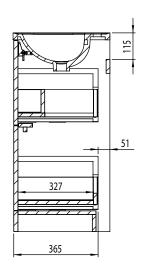
Whats in the box: 1x CA500F.X

TAVISTOCK

*Reference basin TDS for further info







Diagrams not to scale All dimensions in mm tolerance of +/-5mm

Materials

Carcass: 18mm MFC or Painted MDF

Fascia Components: 16mm MFC or Painted MDF

**Dimensions are subject to change, customers are advised to measure actual product before commencing installation.

***Fixing point dimensions are for guidance only/the positions of wall fixing must be checked when product is received.

FAQs

Q: How big is the plumbing void at the back of the furniture?

Q: Are the handles fitted?

Q: Are the hinges soft close?

Q: How deep is the unit when the drawers are fully open?

Q: Is the door be adjustable?

Q: What is the interior finish of the unit?

Q: Why wont the basin fit on the furniture?

A: 50mm

A: No, handles need fitting.

A: The hinges are both soft close and quick release.

A: Approx. 830mm including handle.

A: The door can be adjusted as detailed in the supplied instructions.

A: The unit interior finish is dark grey.

A: Make sure the silicone strip has been fixed to the underside of the basin before installing if using a ceramic basin. *See image below*



NOTE: Colours unique to Tavistock - No RAL Code available