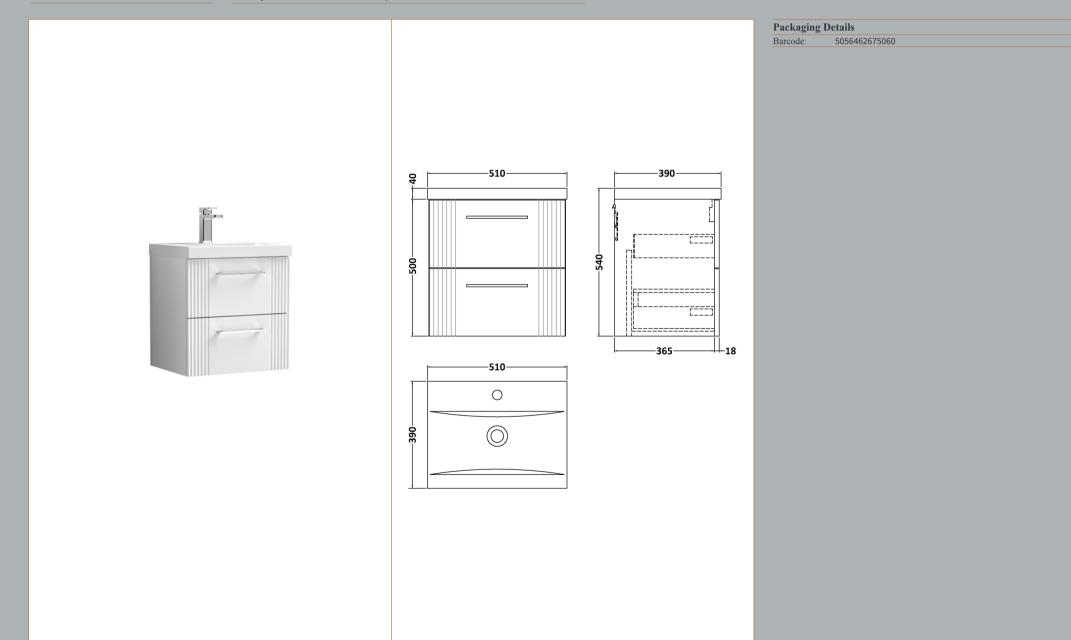
## TECHNICAL DATA SHEET



Sales Code: DPF192A

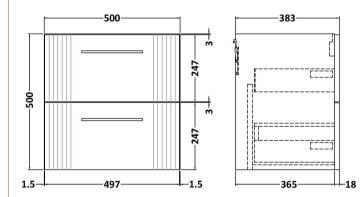
**Description:** 500 W/H 2-Drawer Vanity & Basin 1



ROXOR

Sales Code: FLT192

**Description:** 500 W/H 2-Drawer Unit



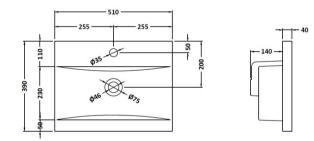
Product Dimensions		
Height (mm):	500	
Width (mm):	500	
Depth (mm):	383	
Nett Weight (kg):	18.5	
Packaging Dimensions		
Height (mm):	520	
Width (mm):	520	
Depth (mm):	405	
Gross Weight (kg):	19	
Packaging Data		
Box Colour:	Brown Cardboard Box - Printed	
Box Qty:	0	
Label Size:	0 x 0	
Label Colour:	Not Applicable	
Label Oty:	0	
Outer Box Dimensions (If	Applicable)	
Height (mm):		
Width (mm):		
Depth (mm):		
Gross Weight (kg):		
Barcode:	5056462655369	
Product Details		
Country of Origin:	China	
Fitting Instruction:	No	
CE Certification:		
FSC Certified Materials:	Yes	
Colour:	Satin White	
Construction Method:	Cam & Wood Dowel	
Construction Type:	Rigid	
Cabinet Finish:	MFC Painted Gloss	
Fascia Finish:	Mdf Painted Gloss	
Cabinet Thickness (mm):	16	
Fascia Thickness (mm):	18	
Drawer Included:	Yes	
Drawer Type:	80mm High Metal Softclose	
No of Shelves:	0	
Hinge Type:	Not Applicable	
Hinge Included:	No	
Adjustable Legs:	No, Not Required	
Fixings Included:	Yes	
Handle Style:	Modern	
Waste Shroud:	Yes	
Handle Included:	Yes, Supplied	
Handle Type:	Finger Pull	

ROXOR

Sales Code: NVM012

**Description:** 500 Mid-Edged Basin 1 Th





Product Dime	isions			
Height (mm):	180	)		
Width (mm):	510	)		
Depth (mm):	390	)		
Nett Weight (kg):	10.	54		
Packaging Din	nensions			
Height (mm):	21	)		
Width (mm):	41	)		
Depth (mm):	53	)		
Gross Weight (kg	): 10.	54		
Packaging Dat	a			
Box Colour:	Bro	own Cardboard Box - Printed		
Box Qty:	1			
Label Size:	10	) x 50		
Label Colour:	Wł	iite Label		
Label Qty:	2			
Outer Box Din	nensions (If Applica	ble)		
Height (mm):				
Width (mm):				
Depth (mm):				
Gross Weight (kg	):			
Barcode:	50	55369043446		
Product Detail	s			
Country of Origir	ı: Ch	na		
Fitting Instruction	n: No			
Certification:	CE: No WR	AS: N/A WRAS No: N/A		
Product Material:	Vit	reous China		
Fixing Supplied:	No			
Pans/Bidets:	Trap Style: Not Applic	able Includes Seat: Not Applicable		
Seats:	Seat Type: Not Applic	able Material: Not Applicable		
	Function: Not Applic			
	Hinge Material: Not A	plicable		
Cisterns:	Operating Type: Not Applicable Fittings: Not Applicable			
Cisterns.	Lever Type: Not Applicable			
	Lever Type. Not Appl			
Basins:	Tap Hole: One Tapho	e Chain Stay Hole: No		
	Template: Not Require			
	Overflow Inc: Yes	Overflow Cover: Yes		
	Inner Bowl Depth (mm			