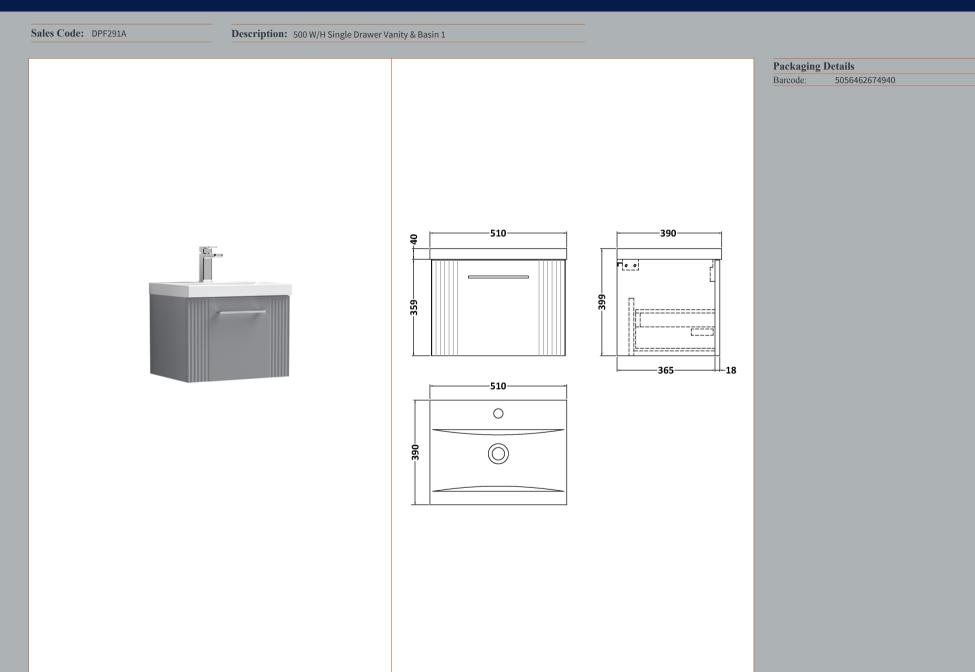
TECHNICAL DATA SHEET






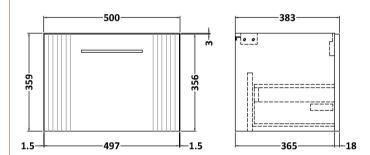
TECHNICAL DATA SHEET

ROXOR

Sales Code: FLT291

Description: 500 W/H Single Drawer Unit





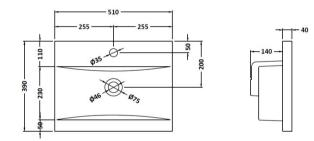
Product Dimensions		
Height (mm):	359	
Width (mm):	500	
Depth (mm):	383	
Nett Weight (kg):	12	
Packaging Dimensions		
Height (mm):	380	
Width (mm):	520	
Depth (mm):	405	
Gross Weight (kg):	12.5	
Packaging Data		
Box Colour:	Brown Cardboard Box - Printed	
Box Qty:	0	
Label Size:	0 x 0	
Label Colour:	Not Applicable	
Label Qty:	0	
Outer Box Dimensions (If A	Applicable)	
Height (mm):		
Width (mm):		
Depth (mm):		
Gross Weight (kg):		
Barcode:	5056462655338	
Product Details		
Country of Origin:	China	
Fitting Instruction:	No	
CE Certification:		
FSC Certified Materials:	Yes	
Colour:	Satin Grey	
Construction Method:	Cam & Wood Dowel	
Construction Type:	Rigid	
Cabinet Finish:	MFC Painted Gloss	
Fascia Finish:	Mdf Painted Gloss	
Cabinet Thickness (mm):	16	
Fascia Thickness (mm):	18	
Drawer Included:	Yes	
Drawer Type:	80mm High Metal S/C Inc Galler	
No of Shelves:	0	
Hinge Type:	Not Applicable	
Hinge Included:	No	
Adjustable Legs:	No, Not Required	
Fixings Included:	Yes	
Handle Style:	Modern Yes	
Waste Shroud: Handle Included:		
	Yes, Supplied	
Handle Type:	Finger Pull	

ROXOR

Sales Code: NVM012

Description: 500 Mid-Edged Basin 1 Th





Product Dime	isions		
Height (mm):	18	0	
Width (mm):	51	0	
Depth (mm): Nett Weight (kg):		390 10.54	
Height (mm):	21	0	
Width (mm):	41	.0	
Depth (mm):	53	530	
Gross Weight (kg): 10).54	
Packaging Dat	a		
Box Colour:	Bi	own Cardboard Box - Printed	
Box Qty:	1		
Label Size:	10)0 x 50	
Label Colour:		White Label	
Label Qty:		2	
Outer Box Din	nensions (If Applica	ıble)	
Height (mm):			
Width (mm):			
Depth (mm):			
Gross Weight (kg):		
Barcode:	50	55369043446	
Product Detail	s		
Country of Origir	ı: Cł	iina	
Fitting Instruction	n: No		
Certification:	CE: No W	RAS: N/A WRAS No: N/A	
Product Material:	Vi	treous China	
Fixing Supplied:	N		
Pans/Bidets:	Trap Style: Not Appli	cable Includes Seat: Not Applicable	
Seats:	Seat Type: Not Applie	cable Material: Not Applicable	
	Function: Not Applicable Hinge Type: Not Applicable		
	Hinge Material: Not Applicable		
Cisterns:	Applicable Fittings: Not Applicable		
Cisterns.	Operating Type: Not Applicable Fittings: Not Applicable Lever Type: Not Applicable		
	Level Type. Nothpp		
Basins:	Tap Hole: One Tapho	le Chain Stay Hole: No	
	Template: Not Requir		
	Overflow Inc: Yes	Overflow Cover: Yes	
	Inner Bowl Depth (mn		