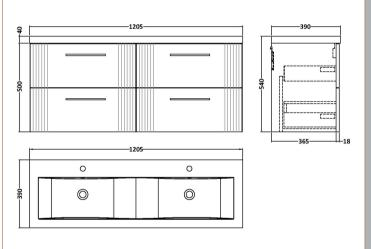
TECHNICAL DATA SHEET

ROXOR

Sales Code: DPF293F Description: 1200 W/H 4-Drawer Vanity & Double Basin



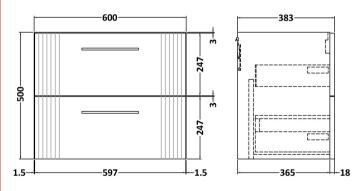


Packaging Details

Barcode: 5056462676944

Sales Code: FLT293 **Description:** 600 W/H 2-Drawer Unit

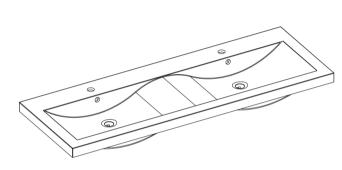


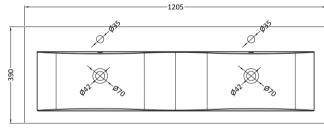


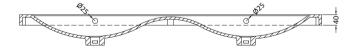
Product Dimensions	
Height (mm):	500
Width (mm):	600
Depth (mm):	383
Nett Weight (kg):	22.5
Packaging Dimensions	
Height (mm):	520
Width (mm):	620
Depth (mm):	405
Gross Weight (kg):	23
Packaging Data	
Box Colour:	Brown Cardboard Box - Printed
Box Qty:	0
Label Size:	0 x 0
Label Colour:	Not Applicable
Label Oty:	0
Outer Box Dimensions (If	Applicable)
Height (mm):	
Width (mm):	
Depth (mm):	
Gross Weight (kg):	
Barcode:	5056462655499
Product Details	
Country of Origin:	China
Fitting Instruction:	No
CE Certification:	
FSC Certified Materials:	Yes
Colour:	Satin Grey
Construction Method:	Cam & Wood Dowel
Construction Type:	Rigid
Cabinet Finish:	MFC Painted Gloss
Fascia Finish:	Mdf Painted Gloss
Cabinet Thickness (mm):	16
Fascia Thickness (mm):	18
Drawer Included:	Yes
Drawer Type:	80mm High Metal Softclose
No of Shelves:	0
Hinge Type:	Not Applicable
Hinge Included:	No
Adjustable Legs:	No, Not Required
Fixings Included:	Yes
Handle Style:	Modern
Waste Shroud:	Yes
Handle Included:	Yes, Supplied
Handle Type:	Finger Pull

Sales Code: CBM424 **Description:** Double Ceramic Basin 1208X392









Product Dime	nsions
Height (mm):	390
Width (mm):	1205
Depth (mm):	175
Nett Weight (kg):	27
Packaging Din	nensions
Height (mm):	205
Width (mm):	1270
Depth (mm):	510
Gross Weight (kg): 27
Packaging Dat	a
Box Colour:	Brown Cardboard Box - Printed
Box Qty:	1
Label Size:	100 x 50
Label Colour:	White Label
Label Qty:	2
Outer Box Din	nensions (If Applicable)
Height (mm):	
Width (mm):	
Depth (mm):	
Gross Weight (kg):
Barcode:	5056211875826
Product Detail	s
Country of Origin	ı: China
Fitting Instruction	n: No
Certification:	CE: No WRAS: N/A WRAS No: N/A
Product Material:	Vitreous China
Fixing Supplied:	No
Pans/Bidets:	Trap Style: Not Applicable Includes Seat: Not Applicable
Seats:	Seat Type: Not Applicable Material: Not Applicable
	Function: Not Applicable Hinge Type: Not Applicable
	Hinge Material: Not Applicable
CI.	O C T NO LO
Cisterns:	Operating Type: Not Applicable Fittings: Not Applicable Lever Type: Not Applicable
	Level 13pe. Not applicable
Basins:	Tap Hole: Two Tapholes Chain Stay Hole: No
	Template: Not Required Waste Type Req: Slotted

Inner Bowl Depth (mm): 103 mm