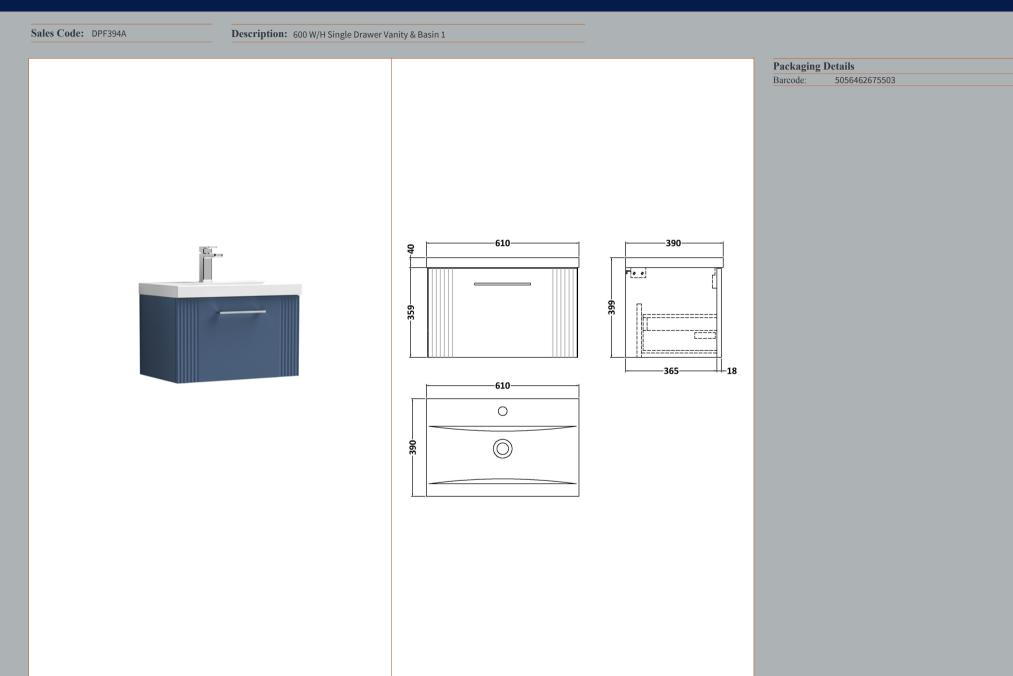
TECHNICAL DATA SHEET






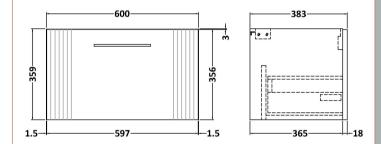
TECHNICAL DATA SHEET

ROXOR

Sales Code: FLT394

Description: 600 W/H Single Drawer Unit





Product Dimensions		
Height (mm):	359	
Width (mm):	600	
Depth (mm):	383	
Nett Weight (kg):	13	
Packaging Dimensions		
Height (mm):	380	
Width (mm):	620	
Depth (mm):	405	
Gross Weight (kg):	13.5	
Packaging Data		
Box Colour:	Brown Cardboard Box - Printed	
Box Qty:	0	
Label Size:	0 x 0	
Label Colour:	Not Applicable	
Label Qty:	0	
Outer Box Dimensions (If A	(pplicable)	
Height (mm):	FF	
Width (mm):		
Depth (mm):		
Gross Weight (kg):		
Barcode:	5056462655468	
Product Details		
Country of Origin:	China	
Fitting Instruction:	No	
CE Certification:	110	
FSC Certified Materials:	Yes	
Colour:	Satin Blue	
Construction Method:	Cam & Wood Dowel	
Construction Type:	Rigid	
Cabinet Finish:	MFC Painted Gloss	
Fascia Finish:	Mdf Painted Gloss	
Cabinet Thickness (mm):	16	
Fascia Thickness (mm):	18	
Drawer Included:	Yes	
Drawer Type:	80mm High Metal S/C Inc Galler	
No of Shelves:	0	
Hinge Type:	Not Applicable	
Hinge Included:	No	
Adjustable Legs:	No, Not Required	
Fixings Included:	Yes	
Handle Style:	Modern	
Waste Shroud:	Yes	
Handle Included:	Yes, Supplied	
Handle Type:	Finger Pull	

ROXOR

Sales Code: NVM013

Description: 600 Mid-Edged Basin 1 Th





Product Dime	nsions		
Height (mm):	180		
Width (mm):	610		
Depth (mm):	390		
Nett Weight (kg):	11		
Packaging Din	nensions		
Height (mm):	200		
Width (mm):	410		
Depth (mm):	630		
Gross Weight (kg): 11		
Packaging Dat	a		
Box Colour:	Brow	n Cardboard Box - Printed	
Box Qty:	1		
Label Size:	100	100 x 50	
Label Colour:	White	White Label	
Label Qty:	2	2	
Outer Box Din	nensions (If Applicable	2)	
Height (mm):			
Width (mm):			
Depth (mm):			
Gross Weight (kg):		
Barcode:	50553	69043415	
Product Detail	ls		
Country of Origir	n: China		
Fitting Instruction	n: No		
Certification:	CE: No WRAS	S: N/A WRAS No: N/A	
Product Material:	Vitreo	us China	
Fixing Supplied:	No		
Pans/Bidets:	Trap Style: Not Applicab	le Includes Seat: Not Applicable	
Seats:	Seat Type: Not Applicabl	e Material: Not Applicable	
	Function: Not Applicable Hinge Type: Not Applicable		
	Hinge Material: Not Appl		
Cisterns:	Operating Type: Not Applicable Fittings: Not Applicable		
	Lever Type: Not Applical	ble	
Basins:	Tap Hole: One Taphole	Chain Stay Hole: No	
	Template: Not Required	Waste Type Req: Slotted	
	Overflow Inc: Yes	Overflow Cover: Yes	
	Inner Bowl Depth (mm):	105	