
TECHNICAL DATA SHEET



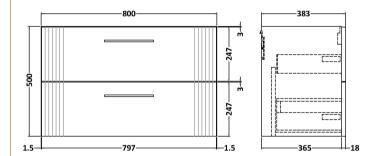


ROXOR

Sales Code: FLT895

Description: 800 W/H 2-Drawer Unit





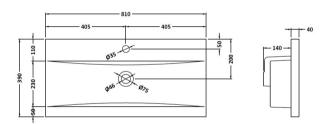
Product Dimensions	
Height (mm):	500
Width (mm):	800
Depth (mm):	383
Nett Weight (kg):	24.5
Packaging Dimensions	
Height (mm):	520
Width (mm):	820
Depth (mm):	405
Gross Weight (kg):	25
Packaging Data	
Box Colour:	Brown Cardboard Box - Printed
Box Qty:	0
Label Size:	0 x 0
Label Colour:	Not Applicable
Label Qty:	0
Outer Box Dimensions (If	Applicable)
Height (mm):	ppmenoic)
Width (mm):	
Depth (mm):	
Gross Weight (kg):	
Barcode:	5056462655598
Product Details	5050402055556
	China
Country of Origin:	China
Fitting Instruction: CE Certification:	No
FSC Certified Materials:	Vec
	Yes
Colour:	Satin Green
Construction Method:	Cam & Wood Dowel
Construction Type: Cabinet Finish:	Rigid MFC Painted Gloss
	MFC Painted Gloss
Fascia Finish:	
Cabinet Thickness (mm):	16
Fascia Thickness (mm):	18 Voc
Drawer Included:	Yes
Drawer Type:	80mm High Metal Softclose
No of Shelves:	0
Hinge Type:	Not Applicable
Hinge Included:	No
Adjustable Legs:	No, Not Required
Fixings Included:	Yes
Handle Style:	Modern
Waste Shroud:	Yes
Handle Included:	Yes, Supplied
Handle Type:	Finger Pull

ROXOR

Sales Code: NVM015

Description: 800 Mid Edged Basin 1 Th





Product Dime	nsions		
Height (mm):	180		
Width (mm):	810		
Depth (mm):	390		
Nett Weight (kg):	15		
Packaging Din	nensions		
Height (mm):	210		
Width (mm):	410		
Depth (mm):	830		
Gross Weight (kg): 15		
Packaging Dat	a		
Box Colour:	Brown Cardboard Box		
Box Qty:	1		
Label Size:	100 x 50		
Label Colour:	White Label		
Label Qty:	2		
Outer Box Din	nensions (If Applicable)		
Height (mm):			
Width (mm):			
Depth (mm):			
Gross Weight (kg):		
Barcode:	5055369043422		
Product Detai	s		
Country of Origin	n: China		
Fitting Instruction	n: No		
Certification:	CE: No WRAS: N/A WRAS No: N/A		
Product Material:	Vitreous China		
Fixing Supplied:	No		
Pans/Bidets:	Trap Style: Not Applicable Includes Seat: Not Applicable		
Seats:	Seat Type: Not Applicable Material: Not Applicable		
	Function: Not Included Hinge Type: Not Relevant		
	Hinge Material: Not Applicable		
Cisterns:	Operating Type: Not Applicable Fittings: None Included		
Cisterns.	Lever Type: Not Applicable		
Basins:	Tap Hole: One Taphole Chain Stay Hole: No		
	Template: Not Required Waste Type Reg: Slotted		
	Overflow Inc: Not Applicable Overflow Cover: Yes		