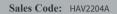
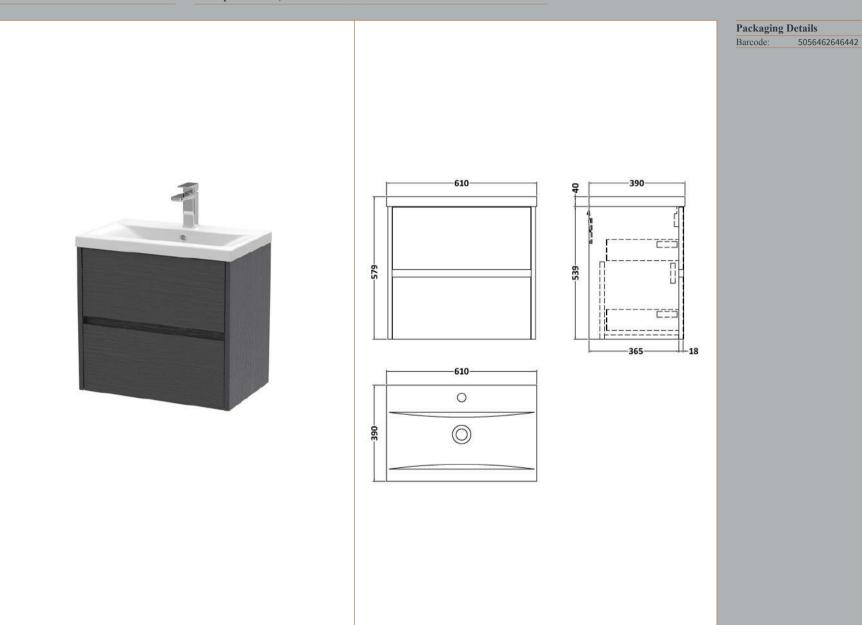
## TECHNICAL DATA SHEET





**Description:** 600 W/H 2-Drawer Unit & Basin 1



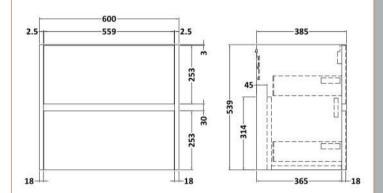
## TECHNICAL DATA SHEET

ROXOR

Sales Code: NPH2224

**Description:** 600 W/H 2-Drawer Unit (385 Deep)





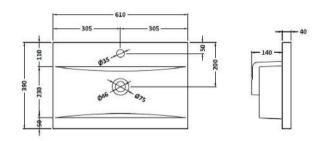
| Product Dimensions         |                                |  |
|----------------------------|--------------------------------|--|
| Height (mm):               | 539                            |  |
| Width (mm):                | 600                            |  |
| Depth (mm):                | 385                            |  |
| Nett Weight (kg):          | 22.5                           |  |
| Packaging Dimensions       |                                |  |
| Height (mm):               | 560                            |  |
| Width (mm):                | 620                            |  |
| Depth (mm):                | 405                            |  |
| Gross Weight (kg):         | 23                             |  |
| Packaging Data             |                                |  |
| Box Colour:                | Brown Cardboard Box            |  |
| Box Qty:                   | 1                              |  |
| Label Size:                | 100 x 50                       |  |
| Label Colour:              | White Label                    |  |
| Label Qty:                 | 2                              |  |
| Outer Box Dimensions (If A | Applicable)                    |  |
| Height (mm):               |                                |  |
| Width (mm):                |                                |  |
| Depth (mm):                |                                |  |
| Gross Weight (kg):         |                                |  |
| Barcode:                   | 5056462696423                  |  |
| Product Details            |                                |  |
| Country of Origin:         | United Kingdom                 |  |
| Fitting Instruction:       | No                             |  |
| CE & UKCA:                 | N/A                            |  |
| FSC Certified Materials:   | Yes                            |  |
| Colour:                    | Graphite Grey Woodgrain        |  |
| Construction Method:       | Cam & Wood Dowel               |  |
| Construction Type:         | Rigid                          |  |
| Cabinet Finish:            | MFC Textured Woodgrain         |  |
| Fascia Finish:             | MFC Textured Woodgrain         |  |
| Cabinet Thickness (mm):    | 18                             |  |
| Fascia Thickness (mm):     | 18                             |  |
| Drawer Included:           | Yes                            |  |
| Drawer Type:               | 80mm High Metal S/C Inc Galler |  |
| No of Shelves:             | 0                              |  |
| Hinge Type:                | Not Applicable                 |  |
| Hinge Included:            | No                             |  |
| Adjustable Legs:           | No                             |  |
| Fixings Included:          | Yes                            |  |
| Handle Style:              | Not Applicable                 |  |
| Waste Shroud:              | Yes                            |  |
| Handle Included:           | No, Not Required               |  |
| Tranate Interaded.         | no,nornequirea                 |  |

ROXOR

Sales Code: NVM013

**Description:** 600 Mid-Edged Basin 1 Th





| Product Dime         | nsions                         |                               |  |
|----------------------|--------------------------------|-------------------------------|--|
| Height (mm):         | 180                            | 180                           |  |
| Width (mm):          | 610                            |                               |  |
| Depth (mm):          | 390                            | 390                           |  |
| Nett Weight (kg)     | : 11                           |                               |  |
| Packaging Di         | mensions                       |                               |  |
| Height (mm):         | 200                            | 200                           |  |
| Width (mm):          | 410                            | 410                           |  |
| Depth (mm):          | 630                            | 630                           |  |
| Gross Weight (k      | g): 11                         |                               |  |
| Packaging Da         | ta                             |                               |  |
| Box Colour:          | Brown Ca                       | ardboard Box - Printed        |  |
| Box Qty:             | 1                              | 1                             |  |
| Label Size:          |                                | 100 x 50                      |  |
| Label Colour:        |                                | White Label                   |  |
| Label Qty:           | 2                              |                               |  |
| Outer Box Di         | mensions (If Applicable)       |                               |  |
| Height (mm):         |                                |                               |  |
| Width (mm):          |                                |                               |  |
| Depth (mm):          |                                |                               |  |
| Gross Weight (k      | g):                            |                               |  |
| Barcode:             | 50553690                       | )43415                        |  |
| <b>Product Detai</b> | ls                             |                               |  |
| Country of Origi     |                                |                               |  |
| Fitting Instructio   |                                |                               |  |
| Certification: Cl    |                                | 7                             |  |
| Product Material     | : Vitreous (                   | Vitreous China                |  |
| Fixing Supplied:     | No                             |                               |  |
| Pans/Bidets:         | Trap Style: Not Applicable     | Includes Seat: Not Applicable |  |
| Seats:               | Seat Type: Not Applicable      | Material: Not Applicable      |  |
|                      | Function: Not Applicable       | Hinge Type: Not Applicable    |  |
|                      | Hinge Material: Not Applicable |                               |  |
| Cisterns:            | Operating Type: Not Applica    | ble Fittings: Not Applicable  |  |
|                      | Lever Type: Not Applicable     |                               |  |
|                      |                                |                               |  |
| Basins:              | Tap Hole: One Taphole          | Chain Stay Hole: No           |  |
|                      | Template: Not Required         | Waste Type Req: Slotted       |  |
|                      | Overflow Inc: Yes              | Overflow Cover: Yes           |  |
|                      | Inner Bowl Depth (mm): 125     |                               |  |