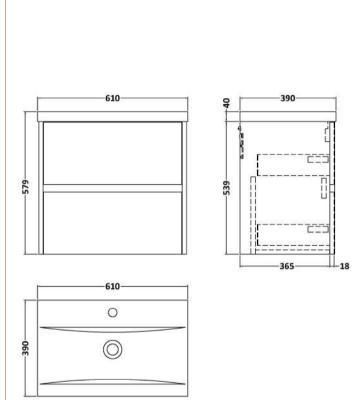
TECHNICAL DATA SHEET

ROXOR

Sales Code: HAV2604A Description: 600 W/H 2-Drawer Unit & Basin 1






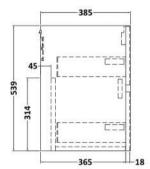
	g Detail	

Barcode: 5056462646473

Sales Code: NPH2624 Description: 600 W/H 2-Drawer Unit (385 Deep)







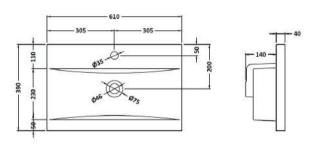
Handle Type:

Product Dimensions		
Height (mm):	539	
Width (mm):	600	
Depth (mm):	385	
Nett Weight (kg):	22.5	
Packaging Dimensions		
Height (mm):	560	
Width (mm):	620	
Depth (mm):	405	
Gross Weight (kg):	23	
Packaging Data		
Box Colour:	Brown Cardboard Box	
Box Qty:	1	
Label Size:	100 x 50	
Label Colour:	White Label	
Label Qty:	2	
Outer Box Dimensions (If	Applicable)	
Height (mm):		
Width (mm):		
Depth (mm):		
Gross Weight (kg):		
Barcode:	5056462696454	
Product Details		
Country of Origin:	United Kingdom	
Fitting Instruction:	No	
CE & UKCA:	N/A	
FSC Certified Materials:	Yes	
Colour:	Metallic Slate	
Construction Method:	Cam & Wood Dowel	
Construction Type:	Rigid	
Cabinet Finish:	MFC Textured Matt	
Fascia Finish:	MFC Textured Matt	
Cabinet Thickness (mm):	18	
Fascia Thickness (mm):	18	
Drawer Included:	Yes	
Drawer Type:	80mm High Metal S/C Inc Galler	
No of Shelves:	0	
Hinge Type:	Not Applicable	
Hinge Included:	No	
Adjustable Legs:	No	
Fixings Included:	Yes	
Handle Style:	Not Applicable	
Waste Shroud:	Yes	
Handle Included:	No, Not Required	

Handless

Sales Code: NVM013 Description: 600 Mid-Edged Basin 1 Th





Product Dime	nsions			
Height (mm):		180		
Width (mm):		610		
Depth (mm):		390		
Nett Weight (kg)		11		
Packaging Dir	nensions			
Height (mm):		200		
Width (mm):		410		
Depth (mm):		630		
Gross Weight (kg	g):	11		
Packaging Da	ta			
Box Colour:		Brown Card	dboard Box - Printed	
Box Qty:		1		
Label Size:		100 x 50		
Label Colour:		White Label		
Label Qty:		2		
Outer Box Dir	nensions (If Appl	icable)		
Height (mm):				
Width (mm):				
Depth (mm):				
Gross Weight (kg	g):			
Barcode:		5055369043	3415	
Product Detai	ls			
Country of Origi		China		
Fitting Instructio	n:	No		
Certification: CI	E & UKCA: No	WRAS: N/A	A WRAS No: N/A	
Product Material	:	Vitreous Ch	ina	
Fixing Supplied:		No		
Pans/Bidets:	Trap Style: Not Ap	plicable	Includes Seat: Not Applicable	
Seats:	Seat Type: Not Ap	plicable	Material: Not Applicable	
	Function: Not Ap	plicable	Hinge Type: Not Applicable	
	Hinge Material: No	t Applicable		
Cisterns:	Operating Type: Not Applicable Fittings: Not Applicable			
	Lever Type: Not A	pplicable		
Basins:	Tap Hole: One Tap	ohole	Chain Stay Hole: No	
	Template: Not Rec		Waste Type Req: Slotted	
	Overflow Inc: Yes		Overflow Cover: Yes	
	Inner Bowl Depth (