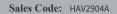
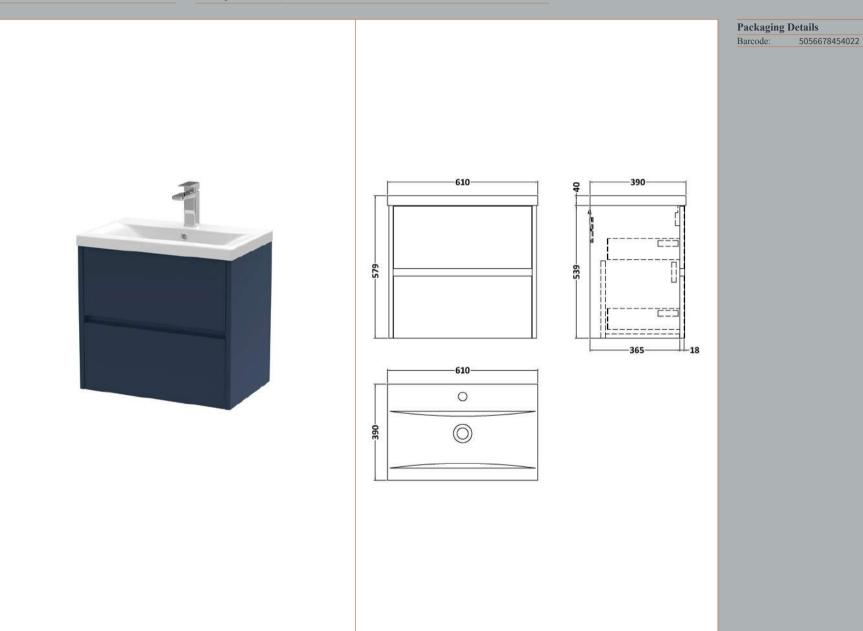
TECHNICAL DATA SHEET





Description: 600 W/H 2-Drawer Unit & Basin 1



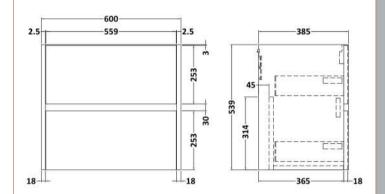
TECHNICAL DATA SHEET

ROXOR

Sales Code: NPH2924

Description: 600 W/H 2-Drawer Unit (385 Deep)





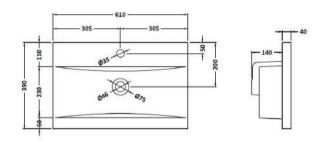
Product Dimensions		
Height (mm):	539	
Width (mm):	600	
Depth (mm):	385	
Nett Weight (kg):	22.5	
Packaging Dimensions		
Height (mm):	560	
Width (mm):	620	
Depth (mm):	405	
Gross Weight (kg):	23	
Packaging Data		
Box Colour:	Brown Cardboard Box	
Box Qty:	1	
Label Size:	50 x 100	
Label Colour:	White Label	
Label Qty:	2	
Outer Box Dimensions (If	Applicable)	
Height (mm):		
Width (mm):		
Depth (mm):		
Gross Weight (kg):		
Barcode:	5056678447512	
Product Details		
Country of Origin:	China	
Fitting Instruction:	No	
CE & UKCA:	N/A	
FSC Certified Materials:	Yes	
Colour:	Indigo Blue	
Construction Method:	Cam & Wood Dowel	
Construction Type:	Rigid	
Cabinet Finish:	MFC Painted Matt	
Fascia Finish:	Mdf Painted Matt	
Cabinet Thickness (mm):	16	
Fascia Thickness (mm):	18	
Drawer Included:	Yes	
Drawer Type:	80mm High Metal S/C Inc Galler	
No of Shelves:	0	
Hinge Type:	Not Applicable	
Hinge Included:	No	
Adjustable Legs:	No	
Fixings Included:	Yes	
Handle Style:	Not Applicable	
Waste Shroud:	Yes	
Handle Included:	No, Not Required	
Handle Type:	Handless	

ROXOR

Sales Code: NVM013

Description: 600 Mid-Edged Basin 1 Th





Product Dime	nsions		
Height (mm):	180		
Width (mm):	610		
Depth (mm):	390		
Nett Weight (kg)	: 11		
Packaging Di	mensions		
Height (mm):	200		
Width (mm):	410	410	
Depth (mm):	630	630	
Gross Weight (k	g): 11		
Packaging Da	ta		
Box Colour:	Brown Ca	ardboard Box - Printed	
Box Qty:	1		
Label Size:		100 x 50	
Label Colour:		White Label	
Label Qty:	2		
Outer Box Di	mensions (If Applicable)		
Height (mm):			
Width (mm):			
Depth (mm):			
Gross Weight (k	g):		
Barcode:	50553690)43415	
Product Detai	ls		
Country of Origi			
Fitting Instructio			
Certification: Cl		7	
Product Material	: Vitreous (Vitreous China	
Fixing Supplied:	No		
Pans/Bidets:	Trap Style: Not Applicable	Includes Seat: Not Applicable	
Seats:	Seat Type: Not Applicable	Material: Not Applicable	
	Function: Not Applicable	Hinge Type: Not Applicable	
	Hinge Material: Not Applicat	ble	
Cisterns:	Operating Type: Not Applica	ble Fittings: Not Applicable	
	Lever Type: Not Applicable		
	Tap Hole: One Taphole	Chain Stay Hole: No	
	Template: Not Required	Waste Type Req: Slotted	
	Overflow Inc: Yes	Overflow Cover: Yes	
	Inner Bowl Depth (mm): 125		