AQUALISA iSYSTEM™ SMART CONCEALED



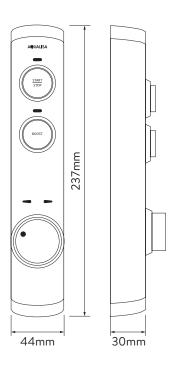
WITH FIXED CEILING DRENCHER - GRAVITY PUMPED

DIMENSIONAL DRAWINGS

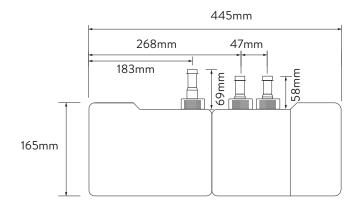
FIXED CEILING DRENCHER

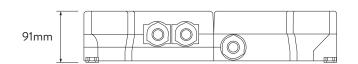
Ceiling arm can be cut shorter to suit ceiling height

CONTROLLER



AQUALISA SMARTVALVE™





AQUALISA iSYSTEM™ SMART CONCEALED



WITH FIXED CEILING DRENCHER - GRAVITY PUMPED

TECHNICAL SPECIFICATIONS

	TAA

Minimum pressure requirements	Aqualisa SmartValve TM must be sited no higher than the base level of the cold water cistern (Gravity Pumped)
Maximum pressure requirements	1bar (Gravity)
Aqualisa SmartValve™ inlet fitting connections	15mm push fit
Valve inlet centres	48mm
Inlet supply positions	Hot right, cold left
Aqualisa SmartValve™ outlet fitting connection	15mm push fit
Permissible Aqualisa SmartValve™ sitting location	Loft, airing cupboard, under bath
Supply temperature	Cold inlet temperature 1°C (minimum) Cold inlet temperature 15°C (maximum) Hot inlet temperature 65°C (maximum)
Water system	Gravity
Features	One touch start/stop control
	LED display indicates when pre-selected temperature has been reached
	Compatible with wired remote control
	Boost button for enhanced flow
	Wi-Fi & App compatible – control your product with your smart phone and smart home device e.g. Alexa, Google App functions include start/stop, shower timer, user dashboard, usage tracker and help & support Aqualisa SmartValve
Colour	Chrome
Guarantee period	5-year guarantee – shower unit
	2-year guarantee – shower head
Approvals	CE Marking