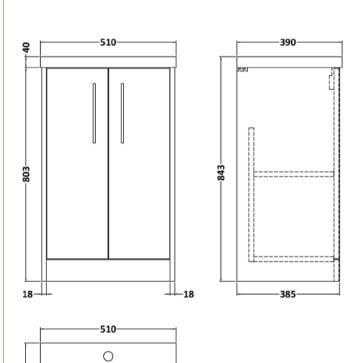
TECHNICAL DATA SHEET

ROXOR

Sales Code: JNU2601A Description: 500 Fs 2-Door Vanity & Basin 1





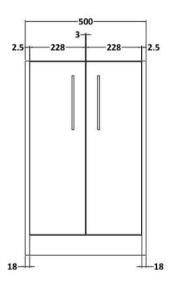
390-

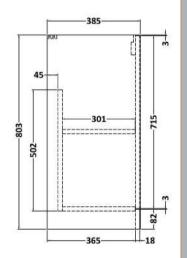
Packaging Details

Barcode: 5056462663296

Sales Code: NPF2601 Description: 500 F/S 2-Door Unit (385 Deep)







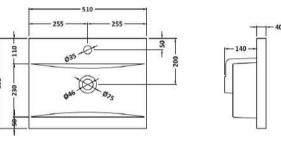
Handle Type:

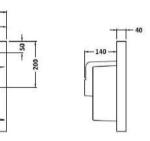
Product Dimensions	
Height (mm):	803
Width (mm):	500
Depth (mm):	385
Nett Weight (kg):	17.5
Packaging Dimensions	
Height (mm):	835
Width (mm):	520
Depth (mm):	395
Gross Weight (kg):	18
Packaging Data	
Box Colour:	Brown Cardboard Box
Box Qty:	1
Label Size:	50 x 100
Label Colour:	White Label
Label Qty:	2
Outer Box Dimensions (If	Applicable)
Height (mm):	
Width (mm):	
Depth (mm):	
Gross Weight (kg):	
Barcode:	5056462658810
Product Details	
Country of Origin:	United Kingdom
Fitting Instruction:	No
CE & UKCA:	
FSC Certified Materials:	Yes
Colour:	Metallic Slate
Construction Method:	Cam & Wood Dowel
Construction Type:	Rigid
Cabinet Finish:	MFC Textured Matt
Fascia Finish:	MFC Textured Matt
Cabinet Thickness (mm):	18
Fascia Thickness (mm):	18
Drawer Included:	No
Drawer Type:	Not Applicable
No of Shelves:	1
Hinge Type:	95 Degree Clip-On Soft Close
Hinge Included:	Yes, Supplied
Adjustable Legs:	No, Not Required
Fixings Included:	Yes
Handle Style:	Modern
Waste Shroud:	Not Applicable
Handle Included:	Yes, Supplied

D-Shape

Sales Code: NVM012 **Description:** 500 Mid-Edged Basin 1 Th







D d4 D:		
Product Dime		
Height (mm):	180	
Width (mm):	510	
Depth (mm):	390	
Nett Weight (kg)		
Packaging Dir	nensions	
Height (mm):	210	
Width (mm):	410	
Depth (mm):	530	
Gross Weight (kg	3): 10.54	
Packaging Dat	ta	
Box Colour:	Brown Cardboard Box - Printed	
Box Qty:	1	
Label Size:	100 x 50	
Label Colour:	White Label	
Label Qty:	2	
Outer Box Dir	nensions (If Applicable)	
Height (mm):		
Width (mm):		
Depth (mm):		
Gross Weight (kg	r):	
Barcode:	5055369043446	
Product Detai	ls	
Country of Origin	n. China	
Fitting Instruction		
Certification: CE		
Product Material:		
Fixing Supplied:	No.	
rixing Supplied.	NO	
Pans/Bidets:	Trap Style: Not Applicable Includes Seat: Not Applicable	
Seats:	Seat Type: Not Applicable Material: Not Applicable	
	Function: Not Applicable Hinge Type: Not Applicable	
	Hinge Material: Not Applicable	
Cisterns:	Operating Type: Not Applicable Fittings: Not Applicable	
Cisteriis.		
	Lever Type: Not Applicable	
Basins:	Tap Hole: One Taphole Chain Stay Hole: No	
	Template: Not Required Waste Type Reg: Slotted	
	Overflow Inc: Yes Overflow Cover: Yes	