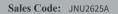
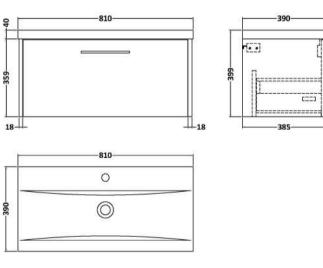
TECHNICAL DATA SHEET





Description: 800 Wh 1-Drawer Vanity & Basin 1





Packaging Details

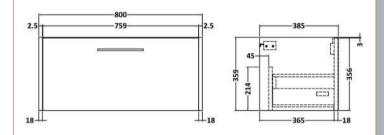
Barcode: 5056462680118

TECHNICAL DATA SHEET

ROXOR

Sales Code: NPF2625





Product Dimensions	
Height (mm):	359
Width (mm):	800
Depth (mm):	385
Nett Weight (kg):	17.5
Packaging Dimensions	
Height (mm):	380
Width (mm):	820
Depth (mm):	405
Gross Weight (kg):	18
Packaging Data	
Box Colour:	Brown Cardboard Box
Box Oty:	1
Label Size:	50 x 100
Label Colour:	White Label
Label Qty:	2
Outer Box Dimensions (If A	Applicable)
Height (mm):	
Width (mm):	
Depth (mm):	
Gross Weight (kg):	
Barcode:	5056462658872
Product Details	
Country of Origin:	United Kingdom
Fitting Instruction:	No
CE & UKCA:	
FSC Certified Materials:	Yes
Colour:	Metallic Slate
Construction Method:	Cam & Wood Dowel
Construction Type:	Rigid
Cabinet Finish:	MFC Textured Matt
Fascia Finish:	MFC Textured Matt
Cabinet Thickness (mm):	18
Fascia Thickness (mm):	18
Drawer Included:	Yes
Drawer Type:	80mm High Metal S/C Inc Galler
No of Shelves:	0
Hinge Type:	Not Applicable
Hinge Included:	No
Adjustable Legs:	No, Not Required
Fixings Included:	Yes
Handle Style:	Modern
Waste Shroud:	Yes
Handle Included:	Yes, Supplied
Handle Type:	D-Shape

ROXOR

Sales Code: NVM015

Description: 800 Mid Edged Basin 1 Th



-	810	_	
110	\$ ³⁵ -O-		-140
- 230	040 025		

Product Dime	nsions		
Height (mm):	180		
Width (mm):	810		
Depth (mm):	390		
Nett Weight (kg)	: 15		
Packaging Dir	nensions		
Height (mm):	210		
Width (mm):	410		
Depth (mm):	830		
Gross Weight (kg	g): 15		
Packaging Da	ta		
Box Colour:	Brown Cardboard Box		
Box Qty:	1		
Label Size:	100 x 50		
Label Colour:	White Label		
Label Qty:	2		
Outer Box Dir	nensions (If Applicable)		
Height (mm):			
Width (mm):			
Depth (mm):			
Gross Weight (kg	<u>;):</u>		
Barcode:	5055369043422		
Product Detai			
Country of Origin			
Fitting Instruction			
Certification: CE			
Product Material	Vitreous China		
Fixing Supplied:	No		
Pans/Bidets:	Trap Style: Not Applicable Includes Seat: Not Applicable		
Seats:	Seat Type: Not Applicable Material: Not Applicable		
	Function: Not Included Hinge Type: Not Relevant		
	Hinge Material: Not Applicable		
Cisterns:	Operating Type: Not Applicable Fittings: None Included		
Cisterns.	Lever Type: Not Applicable		
Basins:	Tap Hole: One Taphole Chain Stay Hole: No		
	Template: Not Required Waste Type Reg: Slotted		
	Overflow Inc: Not Applicable Overflow Cover: Yes		
	Inner Bowl Depth (mm): 125mm		