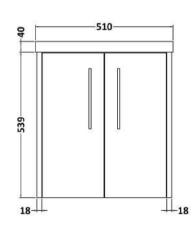
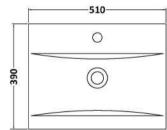
TECHNICAL DATA SHEET

ROXOR

Sales Code: JNU2921A Description: 500 Wh 2-Door Vanity & Basin 1







Packaging Details

-390-

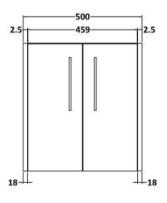
-385-

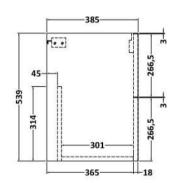
r[. .]

Barcode: 5056678454343

Sales Code: NPF2921 Description: 500 W/H 2-Door Unit (385 Deep)







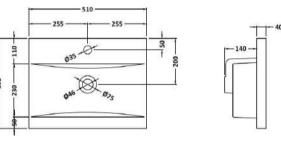
Handle Type:

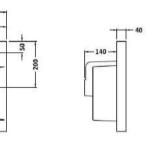
Product Dimensions		
Height (mm):	539	
Width (mm):	500	
Depth (mm):	385	
Nett Weight (kg):	12.5	
Packaging Dimensions		
Height (mm):	560	
Width (mm):	520	
Depth (mm):	405	
Gross Weight (kg):	13	
Packaging Data		
Box Colour:	Brown Cardboard Box	
Box Qty:	1	
Label Size:	50 x 100	
Label Colour:	White Label	
Label Qty:	2	
Outer Box Dimensions (If	Applicable)	
Height (mm):	**	
Width (mm):		
Depth (mm):		
Gross Weight (kg):		
Barcode:	5056678447604	
Product Details		
Country of Origin:	China	
Fitting Instruction:	No	
CE & UKCA:	N/A	
FSC Certified Materials:	Yes	
Colour:	Indigo Blue	
Construction Method:	Cam & Wood Dowel	
Construction Type:	Rigid	
Cabinet Finish:	MFC Painted Matt	
Fascia Finish:	Mdf Painted Matt	
Cabinet Thickness (mm):	16	
Fascia Thickness (mm):	18	
Drawer Included:	No	
Drawer Type:	Not Applicable	
No of Shelves:	0	
Hinge Type:	95 Degree Soft Close	
Hinge Included:	Yes, Supplied	
Adjustable Legs:	No, Not Required	
Fixings Included:	Yes	
Handle Style:	Modern	
Waste Shroud:	No	
Handle Included:	Yes, Supplied	

D-Shape

Sales Code: NVM012 **Description:** 500 Mid-Edged Basin 1 Th







D d4 D:			
Product Dime			
Height (mm):	180		
Width (mm):	510		
Depth (mm):	390		
Nett Weight (kg)			
Packaging Dir	nensions		
Height (mm):	210		
Width (mm):	410		
Depth (mm):	530		
Gross Weight (kg	3): 10.54		
Packaging Dat	ta		
Box Colour:	Brown Cardboard Box - Printed		
Box Qty:	1		
Label Size:	100 x 50		
Label Colour:	White Label		
Label Qty:	2		
Outer Box Dir	nensions (If Applicable)		
Height (mm):			
Width (mm):			
Depth (mm):			
Gross Weight (kg	r):		
Barcode:	5055369043446		
Product Detai	ls		
Country of Origin	n. China		
Fitting Instruction			
Certification: CE			
Product Material:			
Fixing Supplied:	No.		
rixing Supplied.	NO		
Pans/Bidets:	Trap Style: Not Applicable Includes Seat: Not Applicable		
Seats:	Seat Type: Not Applicable Material: Not Applicable		
	Function: Not Applicable Hinge Type: Not Applicable		
	Hinge Material: Not Applicable		
Cisterns:	Operating Type: Not Applicable Fittings: Not Applicable		
Cisteriis.			
	Lever Type: Not Applicable		
Basins:	Tap Hole: One Taphole Chain Stay Hole: No		
	Template: Not Required Waste Type Reg: Slotted		
	Overflow Inc: Yes Overflow Cover: Yes		