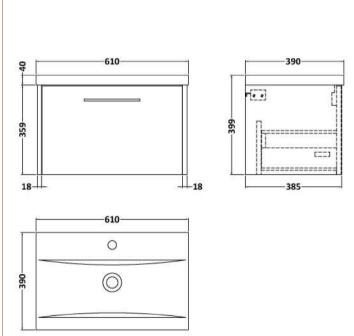
TECHNICAL DATA SHEET

ROXOR

Sales Code: JNU2922A Description: 600 Wh Single Drawer Vanity & Basin 1



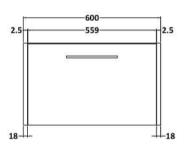


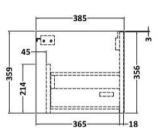
Packaging Details

Barcode: 5056678454404

Sales Code: NPF2922 Description: 600 W/H 1-Drawer Unit (385 Deep)







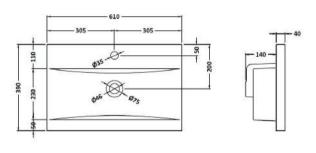
Handle Type:

Product Dimensions			
Height (mm):	359		
Width (mm):	600		
Depth (mm):	385		
Nett Weight (kg):	13		
Packaging Dimensions			
Height (mm):	380		
Width (mm):	620		
Depth (mm):	405		
Gross Weight (kg):	13.5		
Packaging Data			
Box Colour:	Brown Cardboard Box		
Box Qty:	1		
Label Size:	50 x 100		
Label Colour:	White Label		
Label Qty:	2		
Outer Box Dimensions (If	Applicable)		
Height (mm):			
Width (mm):			
Depth (mm):			
Gross Weight (kg):			
Barcode:	5056678447628		
Product Details			
Country of Origin:	China		
Fitting Instruction:	No		
CE & UKCA:	N/A		
FSC Certified Materials:	Yes		
Colour:	Indigo Blue		
Construction Method:	Cam & Wood Dowel		
Construction Type:	Rigid		
Cabinet Finish:	MFC Painted Matt		
Fascia Finish:	Mdf Painted Matt		
Cabinet Thickness (mm):	16		
Fascia Thickness (mm):	18		
Drawer Included:	Yes		
Drawer Type:	80mm High Metal S/C Inc Galler		
No of Shelves:	0		
Hinge Type:	Not Applicable		
Hinge Included:	No		
Adjustable Legs:	No, Not Required		
Fixings Included:	Yes		
Handle Style:	Modern		
Waste Shroud:	Yes		
Handle Included:	Yes, Supplied		

D-Shape

Sales Code: NVM013 Description: 600 Mid-Edged Basin 1 Th





Product Dime	nsions		
Height (mm):		180	
Width (mm):		610	
Depth (mm):		390	
Nett Weight (kg)		11	
Packaging Dir	nensions		
Height (mm):		200	
Width (mm):		410	
Depth (mm):		630	
Gross Weight (kg	g):	11	
Packaging Da	ta		
Box Colour:		Brown Card	dboard Box - Printed
Box Qty:		1	
Label Size:		100 x 50	
Label Colour:		White Label	
Label Qty:		2	
Outer Box Dir	nensions (If Appl	icable)	
Height (mm):			
Width (mm):			
Depth (mm):			
Gross Weight (kg	g):		
Barcode:		5055369043	3415
Product Detai	ls		
Country of Origi		China	
Fitting Instructio	n:	No	
Certification: CI	E & UKCA: No	WRAS: N/A	A WRAS No: N/A
Product Material	:	Vitreous Ch	ina
Fixing Supplied:		No	
Pans/Bidets:	Trap Style: Not Ap	plicable	Includes Seat: Not Applicable
Seats:	Seat Type: Not Ap	plicable	Material: Not Applicable
	Function: Not Applicable Hinge Type: Not Applicable		
	Hinge Material: No	t Applicable	
Cisterns: Operating Type		ot Applicabl	e Fittings: Not Applicable
	Lever Type: Not A	pplicable	
Basins:	Tap Hole: One Tap	ohole	Chain Stay Hole: No
	Template: Not Req		Waste Type Req: Slotted
	Overflow Inc: Yes		Overflow Cover: Yes
	Inner Bowl Depth (). 405	