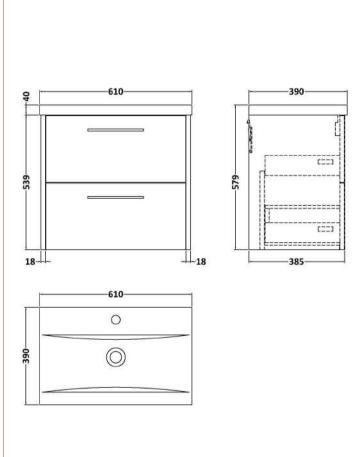
TECHNICAL DATA SHEET

ROXOR

Sales Code: JNU2924A Description: 600 Wh 2-Drawer Vanity & Basin 1






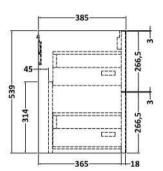
Packaging Details

Barcode: 5056678454626

Sales Code: NPF2924 **Description:** 600 W/H 2-Drawer Unit (385 Deep)







Product Dimensions	
Height (mm):	539
Width (mm):	600
Depth (mm):	385
Nett Weight (kg):	22.5
Packaging Dimensions	
Height (mm):	560
Width (mm):	620
Depth (mm):	405
Gross Weight (kg):	23
Packaging Data	
Box Colour:	Brown Cardboard Box
Box Qty:	1
Label Size:	50 x 100
Label Colour:	White Label
Label Qty:	2
Outer Box Dimensions (If	Applicable)
Height (mm):	
Width (mm):	
Depth (mm):	
Gross Weight (kg):	
Barcode:	5056678447642
Product Details	
Country of Origin:	China
Fitting Instruction:	No
CE & UKCA:	N/A
FSC Certified Materials:	Yes
Colour:	Indigo Blue
Construction Method:	Cam & Wood Dowel
Construction Type:	Rigid
Cabinet Finish:	MFC Painted Matt
Fascia Finish:	Mdf Painted Matt
Cabinet Thickness (mm):	16
Fascia Thickness (mm):	18
Drawer Included:	Yes
Drawer Type:	80mm High Metal S/C Inc Galler
No of Shelves:	0
Hinge Type:	Not Applicable
Hinge Included:	No
Adjustable Legs:	No, Not Required
Fixings Included:	Yes
Handle Style:	Modern
Waste Shroud:	Yes
Handla Included:	Vac Cumplied

Yes, Supplied

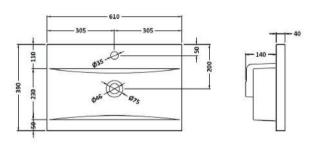
D-Shape

Handle Included:

Handle Type:

Sales Code: NVM013 Description: 600 Mid-Edged Basin 1 Th





Product Dime	nsions			
Height (mm):		180		
Width (mm):		610		
Depth (mm):		390		
Nett Weight (kg)		11		
Packaging Dir	nensions			
Height (mm):		200		
Width (mm):		410		
Depth (mm):		630		
Gross Weight (kg	g):	11		
Packaging Da	ta			
Box Colour:		Brown Card	dboard Box - Printed	
Box Qty:		1		
Label Size:		100 x 50		
Label Colour:		White Labe	l	
Label Qty:		2		
Outer Box Dir	nensions (If Appl	icable)		
Height (mm):				
Width (mm):				
Depth (mm):				
Gross Weight (kg	g):			
Barcode:		5055369043	3415	
Product Detai	ls			
Country of Origi		China		
Fitting Instructio	n:	No		
Certification: CI	E & UKCA: No	WRAS: N/A	A WRAS No: N/A	
Product Material	:	Vitreous Ch	ina	
Fixing Supplied:		No		
Pans/Bidets:	Trap Style: Not Ap	plicable	Includes Seat: Not Applicable	
Seats:	Seat Type: Not Ap	plicable	Material: Not Applicable	
	Function: Not Ap	plicable	Hinge Type: Not Applicable	
	Hinge Material: No	t Applicable		
Cisterns:	Operating Type: Not Applicable Fittings: Not Applicable			
	Lever Type: Not A	pplicable		
Basins:	Tap Hole: One Tap	ohole	Chain Stay Hole: No	
	Template: Not Req		Waste Type Req: Slotted	
	Overflow Inc: Yes		Overflow Cover: Yes	
	Inner Bowl Depth (). 405		