
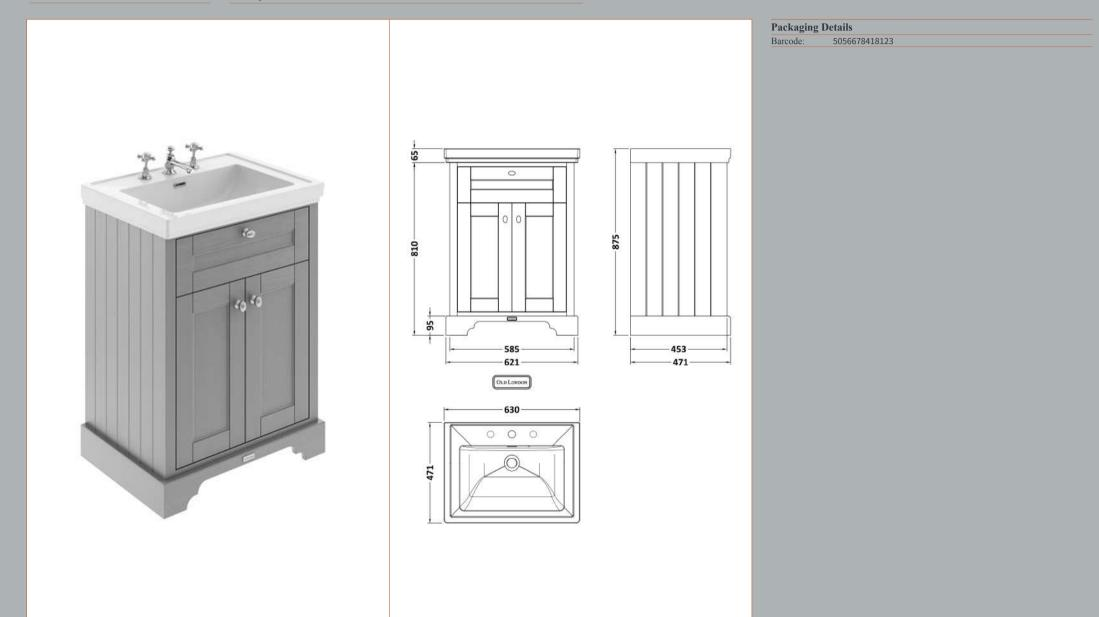
## TECHNICAL DATA SHEET





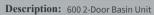
**Description:** 600 2-Door Unit & Classic Basin 3Th



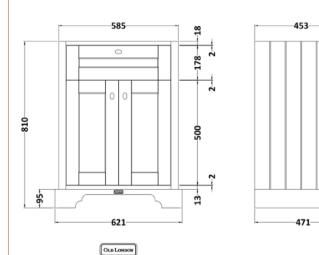
## TECHNICAL DATA SHEET

ROXOR

Sales Code: LON203







Product Dimensions	
Height (mm):	810
Width (mm):	621
Depth (mm):	471
Nett Weight (kg):	29.5
Packaging Dimensions	
Height (mm):	840
Width (mm):	651
Depth (mm):	511
Gross Weight (kg):	30
Packaging Data	
Box Colour:	Brown Cardboard Box
Box Qty:	0
Label Size:	0 x 0
Label Colour:	White Label
Label Qty:	0
Outer Box Dimensions (If	Applicable)
Height (mm):	
Width (mm):	
Depth (mm):	
Gross Weight (kg):	
Barcode:	5056211817994
Product Details	
Country of Origin:	Ireland
Fitting Instruction:	No
CE & UKCA:	
FSC Certified Materials:	Yes
Colour:	Storm Grey
Construction Method:	Cam & Wood Dowel
Construction Type:	Rigid
Cabinet Finish:	Mdf Vinyl Textured Woodgrain
Fascia Finish:	Mdf Vinyl Textured Woodgrain
Cabinet Thickness (mm):	18
Fascia Thickness (mm):	18
Drawer Included:	No
Drawer Type:	Not Applicable
No of Shelves:	1
Hinge Type:	95 Degree Inset Clip-On S/C
Hinge Included:	Yes
Adjustable Legs:	Not Applicable
Fixings Included:	Not Required
Handle Style:	Traditional
Waste Shroud:	No
Handle Included:	Yes
Handle Type:	Knob

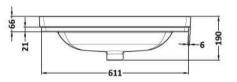
## TECHNICAL DATA SHEET

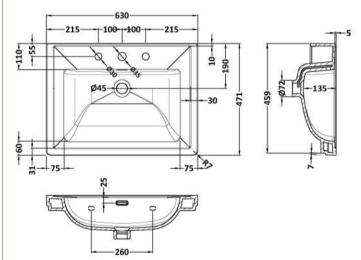
ROXOR

Sales Code: CBM533

**Description:** 600 Classic Basin (640X472x185) 3Th







Product Dime	isions	
Height (mm):	0	
Width (mm):	0	
Depth (mm):	0	
Nett Weight (kg):	17	
Packaging Din	nensions	
Height (mm):	490	
Width (mm):	650	
Depth (mm):	220	
Gross Weight (kg	): 17.3	
Packaging Dat	a	
Box Colour:	Brown Cardboard Box - Printed	
Box Qty:	0	
Label Size:	0 x 0	
Label Colour:	White Label	
Label Qty:	0	
Outer Box Din	nensions (If Applicable)	
Height (mm):		
Width (mm):		
Depth (mm):		
Gross Weight (kg	):	
Barcode:	5056462643663	
Product Detail	S	
Country of Origir	u: Utd.Arab.Emir.	
Fitting Instruction	n: No	
Certification: CE	& UKCA: No WRAS: N/A WRAS No: N/A	
Product Material:	Fireclay	
Fixing Supplied:	No	
Pans/Bidets:	Trap Style: N/A Includes Seat: Not Applicable	
Seats:	Seat Type: N/A Material: Not Applicable	
	Function: Not Applicable Hinge Type: Not Applicable	
	Hinge Material: Not Applicable	
Cisterns:	Operating Type: Not Applicable Fittings: Not Applicable Lever Type: Not Applicable	
Cisterns.		
Basins:	Tap Hole: Three Tapholes Chain Stay Hole: No	
	Template: Not Required Waste Type Reg: Slotted	
	Overflow Inc: Yes Overflow Cover: Yes	