
## TECHNICAL DATA SHEET





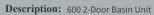
**Description:** 600 2-Door Unit & Classic Basin 1Th



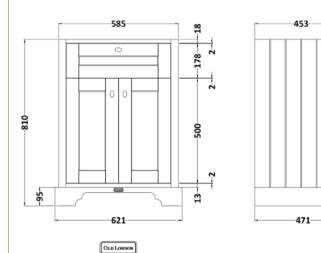
## TECHNICAL DATA SHEET

ROXOR

Sales Code: LON303







Product Dimensions			
Height (mm):	810		
Width (mm):	621		
Depth (mm):	471		
Nett Weight (kg):	29.5		
Packaging Dimensions			
Height (mm):	840		
Width (mm):	651		
Depth (mm):	511		
Gross Weight (kg):	30		
Packaging Data			
Box Colour:	Brown Cardboard Box		
Box Qty:	0		
Label Size:	0 x 0		
Label Colour:	White Label		
Label Qty:	0		
Outer Box Dimensions (If A	Applicable)		
Height (mm):	·· · ·		
Width (mm):			
Depth (mm):			
Gross Weight (kg):			
Barcode:	5056211818007		
Product Details			
Country of Origin:	Ireland		
Fitting Instruction:	No		
CE & UKCA:			
FSC Certified Materials:	Yes		
Colour:	Twilight Blue		
Construction Method:	Cam & Wood Dowel		
Construction Type:	Rigid		
Cabinet Finish:	Mdf Vinyl Textured Woodgrain		
Fascia Finish:	Mdf Vinyl Textured Woodgrain		
Cabinet Thickness (mm):	18		
Fascia Thickness (mm):	18		
Drawer Included:	No		
Drawer Type:	Not Applicable		
No of Shelves:	1		
Hinge Type:	95 Degree Inset Clip-On S/C		
Hinge Included:	Yes		
Adjustable Legs:	Not Applicable		
Fixings Included:	Not Required		
Handle Style:	Traditional		
Waste Shroud:	No		
Handle Included:	Yes		
Handle Type:	Knob		

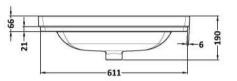
## TECHNICAL DATA SHEET

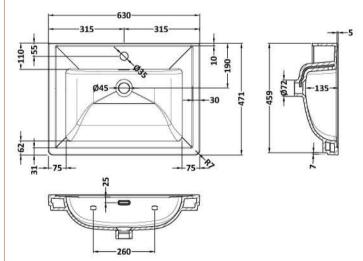
ROXOR

Sales Code: CBM503

**Description:** 600 Classic Basin (640X472x185) 1Th







Product Dime	nsions			
Height (mm):	0			
Width (mm):	0			
Depth (mm):		0		
Nett Weight (kg):	1	7		
Packaging Din	nensions			
Height (mm):	4	90		
Width (mm):	6	50		
Depth (mm):		220		
Gross Weight (kg	): 1	17.3		
Packaging Dat	a			
Box Colour:	B	rown Ca	rdboard Box - Printed	
Box Qty:	0			
Label Size:	0	x 0		
Label Colour:	V	Vhite Lab	pel	
Label Qty:		0		
Outer Box Din	nensions (If Applic	able)		
Height (mm):				
Width (mm):				
Depth (mm):				
Gross Weight (kg	:):			
Barcode:	5	5056462643656		
Product Detail	s			
Country of Origin	n: U	td.Arab.	Emir.	
Fitting Instruction	1: N	lo		
Certification: CE	& UKCA: No W	RAS: N	/A WRAS No: N/A	
Product Material:	F	ireclay		
Fixing Supplied:	Ν	lo		
Pans/Bidets:	Trap Style: N/A		Includes Seat: Not Applicable	
Seats:	Seat Type: N/A		Material: Not Applicable	
	Function: Not Appl	Hinge Type: Not Applicable		
	Hinge Material: Not Applicable			
Cisterns:	Operating Type: Not	Applical	ble Fittings: Not Applicable	
Cisterns.	Lever Type: Not Applicable			
	Level Type. NotApp	Jileabie		
Basins:	Tap Hole: One Taph	ole	Chain Stay Hole: No	
	Template: Not Requi		Waste Type Reg: Slotted	
	Overflow Inc: Yes		Overflow Cover: Yes	
	Inner Bowl Depth (m			