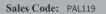
TECHNICAL DATA SHEET





Description: 600 Fs 2-Door Vanity & Polymarble Basin

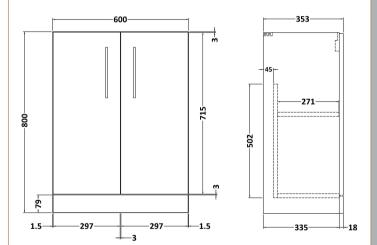


ROXOR

Sales Code: NVF803

Description: 600 Fs 2-Door Unit (335 Deep)





Product Dimensions	
Height (mm):	800
Width (mm):	600
Depth (mm):	353
Nett Weight (kg):	19.5
Packaging Dimensions	
Height (mm):	835
Width (mm):	620
Depth (mm):	375
Gross Weight (kg):	20
Packaging Data	
Box Colour:	Brown Cardboard Box - Printed
Box Qty:	0
Label Size:	0 x 0
Label Colour:	White Label
Label Qty:	2
Outer Box Dimensions (If A	Applicable)
Height (mm):	-F.E
Width (mm):	
Depth (mm):	
Gross Weight (kg):	
Barcode:	5056462659947
Product Details	
Country of Origin:	China
Fitting Instruction:	No
CE Certification:	N/A
FSC Certified Materials:	Yes
Colour:	Satin Green
Construction Method:	Cam & Wood Dowel
Construction Type:	Rigid
Cabinet Finish:	MFC Painted Matt
Fascia Finish:	Mdf Painted Matt
Cabinet Thickness (mm):	16
Fascia Thickness (mm):	18
Drawer Included:	No
Drawer Type:	Not Applicable
No of Shelves:	1
Hinge Type:	95 Degree Soft Close
Hinge Included:	Yes, Supplied
Adjustable Legs:	No, Not Required
Fixings Included:	Yes
Handle Style:	Contemporary
Waste Shroud:	No
Handle Included:	Yes, Supplied
Handle Type:	D-Shape

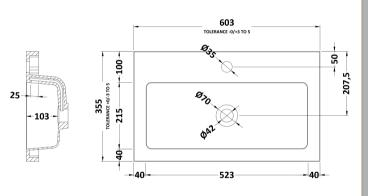
TECHNICAL DATA SHEET

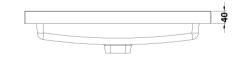
ROXOR

Sales Code: PMB313

Description: 600 Rear Tap Basin 1Th







Product Dime	nsions		
Height (mm):	355		
Width (mm):	603		
Depth (mm):	135		
Nett Weight (kg):	9.66		
Packaging Din	nensions		
Height (mm):	410		
Width (mm):	200		
Depth (mm):	650		
Gross Weight (kg): 9.66		
Packaging Dat	a		
Box Colour:	Brown Cardboard Box - Printed		
Box Qty:	1		
Label Size:	100 x 50		
Label Colour:	White Label		
Label Qty:	2		
Outer Box Din	nensions (If Applicable)		
Height (mm):			
Width (mm):			
Depth (mm):			
Gross Weight (kg):		
Barcode:	5055369071982		
Product Detail	s		
Country of Origir	n: China		
Fitting Instruction	n: No		
Certification:	CE: Yes WRAS: N/A WRAS No: N/A		
Product Material:	Polymarble		
Fixing Supplied:	No		
Pans/Bidets:	Trap Style: Not Applicable Includes Seat: Not Applicable		
Seats:	Seat Type: Not Applicable Material: Not Applicable		
Seats.	Function: Not Applicable Hinge Type: Not Applicable		
	Hinge Material: Not Applicable		
	0		
Cisterns:	Operating Type: Not Applicable Fittings: Not Applicable		
Cisterns.	Lever Type: Not Applicable		
Basins:	Tap Hole: One Taphole Chain Stay Hole: No		
	Template: Not Required Waste Type Reg: Slotted		
	Overflow Inc: Yes Overflow Cover: Yes		
	Inner Bowl Depth (mm): 103mm		