Technical Data Sheet

Shower Systems

TAVISTOCK

No.	Description	Code	Fixings Included
1	Axiom Single Function Smartflow System	SAX2341	YES



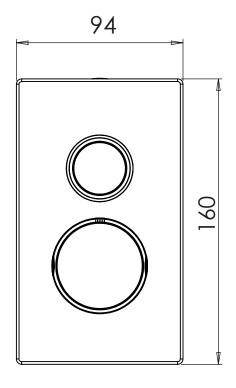


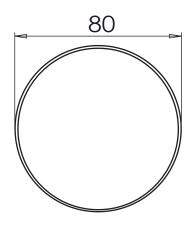
Inlet Pressure	Flow Rate (I/min)
0.5bar	7.2
1bar	10.6
2bar	14.5
3bar	17.6
4bar	20.2
5bar	22.1

Flow from valve may vary depending on accessories and domestic supply.

Dimensions - Overview

Diagrams not to scale. All dimensions in mm (tolerance of +/-5mm)





FAQs

What is the minimum pressure for the valve? 1.0bar

What is the valve connection size? 1/2" suitable for 15mm pipework

Technical Data Sheet

Axiom Push Button Shower

TAVISTOCK

No.	Description	Code	Fixings Included
1	Axiom Single Push Button Shower Valve	N/A	YES

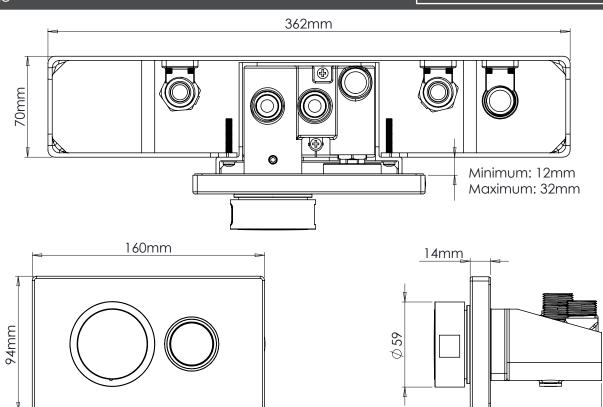
Whats in the box?	Material	
Cover Plate and controls	Chrome Plated Zinc	
Valve	(Body) Brass	
Flexible Hoses	PVC	
Installation Frame	Zinc Plated Steel	

Inlet Pressure	Flow Rate (I/min)
0.5	7.2
1Bar	10.6
2Bar	14.5
3Bar	17.6
4Bar	20.2

Dimensions

Diagrams not to scale. All dimensions in mm.

77mm



*Dimensions are subject to change, customers are advised to measure actual product before commencing installation.

FAQs

How do I control the shower water flow? Push the button to turn the outlet on and off

What size pipework do I need? 15mm

What size timber stud do I need? Minimum depth of 89mm - Installation frame is designed to fit between 400mm centre studs Is it suitable for brick walls? It is recommended you use CLS size 89mm depth within the wall

What is the size of the connections? The valve uses 1/2" connections

Does the valve include isolation points? Yes