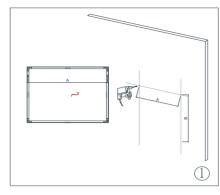
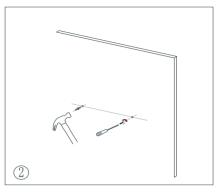
FITTING INSTRUCTIONS

SHM7050/SHM6080

SHM7050/SHM6080

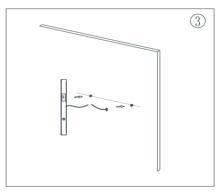




WARNING

To avoid the risk of electrocution, please turn off the electricity supply mains before commencing the installation.

Measure the distance of the mounting hole, Drill holes with a suitable sized drill.



Peel off protective film and clean the mirror with damp cloth.

Measure the distance of the mounting hole, Drill holes with a suitable sized drill.

Do not stand the mirror upright on hard surfaces whilst fitting, as this will damage the edge.

Keep the plastic corner protectors on until installation is fully completed.

After care

Never use bleach based or window cleaning solution as these may damage the backing of the mirror. We recommend a damp cloth to remove splashes.

ting Insert the wall plug and mounting screw into the wall.